



Ministry of Education Federal Democratic Republic of Ethiopia

# English for Ethiopia Grade 6 Student's Book

Authors: Dr. Abebe Damtew Dr. Hailu Gutema Content Editor: Abebe Tilahun Curriculum Editor: Dr. Chanyalew Enyew Language Editor: Dr. Animaw Anteneh Illustrator and Designer: Binyam Bayou



MINISTRY OF EDUCATION FEDERAL DEMOCRATIC REPUBLIC OF ETHIOPIA Addis Ababa, Ethiopia 2022 G.C/ 2014 E.C.

### **Table of Content**

### UNIT ONE: TRADITIONAL GAMES

Section I: Listening	2
Section II: Reading	3
Section III: Vocabulary	6
Section IV: Grammar	8
Section V: Speaking	14
Section VI: Writing	15



### UNIT THREE :TRAFFIC POLICE OFFICERS

Section I: Listening	58
Section II: Reading	63
Section III: Vocabulary	67
Section IV: Grammar	69
Section V: Speaking	81
Section VI: Writing	88



### UNIT TWO: SEASONS AND HUMAN ACTIVITIES

Section I: Listening	25
Section II: Reading	28
Section III: Speaking	34
Section IV: Vocabulary	41
Section V: Grammar	43
Section VI: Writing	54





### **UNIT FIVE: POULTRY**

### **UNIT FOUR: ANIMALS**

Section I: Listening	91
Section II: Reading	92
Section III: Grammar	99
Section IV: Speaking	107
Section V: Writing	109



### **Table of Content**

### **UNIT SIX: AIR POLLUTION**

136
137
140
145
150



### **UNIT EIGHT: FIRST AID**

Section I: Listening	180
Section II: Reading	182
Section III: Vocabulary	185
Section IV: Grammar	190
Section V: Speaking	194
Section VI: Writing	196



### **UNIT SEVEN: HARD WORK**

Section I: Listening	153
Section II: Speaking	160
Section III: Reading	162
Section IV: Vocabulary	172
Section V: Grammar	173
Section VI: Writing	176





### **UNIT TEN: MOBILE PHONES**

Section I: Listening	223
Section II: Speaking	227
Section III: Reading	229
Section IV: Grammar	236
Section V: Writing	238

### **UNIT NINE: UNITY IS TRENGTH**

Section I: Listening	200
Section II: Reading	201
Section III: Vocabulary	209
Section IV: Grammar	210
Section V: Speaking	215
Section VI: Writing	220



Appendix

241



# **TRADITIONAL GAMES**

### **Learning outcomes** At the end of this unit, learners will be able to:

- list out traditional games of their surroundings in English;
- describe their favourite games;
- guess the names of traditional games based on their description;
- give the meanings of new words from the listening texts;
- understand general ideas/specific details in reading texts;
- write their own sentences using unfamiliar words in the listening and the reading texts;
- write a short paragraph on traditional games; and
- identify the form, meaning and use of the Simple Present and Present Continuous Tense.
- talk about their likes and dislikes(preferences) and
- exchange greetings, introduce themselves and others.

## **Section I: Listening**

### Lesson 1

### **Pre-listening Activity**




A. Before you listen to the talk, look at the following questions and discuss your answers in pairs.

1. Do you know any traditional games? Please tell your colleagues about them.

2. Describe what the people are doing below, first individually and then in pairs.

- 3. What types of equipment do you think are used in this game?
- 4. Why do you think people play this game?

#### B. The following words are used in the listening text. Guess their meanings.



### While-listening Activity



Answer the following questions individually first and then in groups of three while you are listening to the text.

1. Where has Genna been practised for centuries?

2. How many players does every team have?



- 3. What is the tennis-size ball made of?
- 4. What is the length and width of the playing field for Genna?
- 5. When does the match always take place?

Lesson 2

### **Post-listening Activity**



Work on the following questions, first individually and then in groups of four.

1. How do your favourite traditional games differ from the games described in the passage?

2. Write a summary of what you have listened to.

# **Section II: Reading**

### Lesson 3


### **Reading Comprehension Pre-reading Activity**

### Before reading the text, answer the following questions.



1. Have you ever played any traditional games? If so, please tell your partner about it in short.

2. What do you understand from this picture? Can you predict the content of the reading?



Gebet'a was once a popular game in Ethiopia, among both adults and children, largely because it does not require any complicated equipment. Until recently, many children were seen outdoors in public areas playing this type of game, although now **it is unfortunately** phasing out and being replaced with electronic devices.

Ethiopian Grade 6, English Student Book

3

Equipment is typically a board made from a variety of materials, such as wood, stone, or just simply digging holes in the earth. Typically, the holes are set in rows of 2 or 4 with the large holes on the ends of the board, as these are the places used for holding the pieces. Playing pieces used are usually seeds, beans, stones, or any other small objects that are put in and moved about the holes during play.

With a two-row board, the players control their sides of the board, with moves made into the opponent's side. With a four-row board, the players control an inner row and an outer row, and a player's seeds will remain in **these closest two rows** unless the opponent captures them.

Although there might be some variance, the main objective is usually to capture more seeds than the opponent. At times, one seeks to leave the opponent with no legal move left or to have **their side** empty first in order to win.

In a process known as sowing, all the seeds from a hole are dropped one at a time into successive holes, in a motion covering the board. Sowing is a suitable name for this move, since not only are many games traditionally played with seeds, but placing seeds one at a time in different holes reflects the physical act of sowing, showing **its link** to its agricultural past.

At the beginning of a player's turn, they choose a hole with seeds that will be sown around the board. **This selection** is often limited to holes on the current player's side of the board, as well as holes with a certain minimum number of seeds.

### While-reading Activity



# A. Read the passage and answer the following questions individually.

- 1. Who play Gebet'a in Ethiopia?
- 2. What are the materials to make Gebet'a?
- 3. What are the playing pieces used?
- 4. What happens during the process of sowing?
- 5. What is the main purpose of playing Gebet'a?

4

### **TRADITIONAL GAMES | Unit 1**

#### B. Read the passage once again and choose the correct answers.

1. At the beginning, players choose \_\_\_\_\_.

A. playing pieces B. a hole with seeds C. only seeds D. only holes

2. According to the passage, many children were seen outdoors in public areas playing \_\_\_\_\_.

A. football B. Genna C. Gebe'ta D. Volleyball

3. The main objective is usually to capture\_\_\_\_\_.

A. more seeds than the opponent B. more opponents than seeds

C. more stones D. more seeds

4. The holes are set in rows of \_\_\_\_\_\_ with the large holes on the ends of the board.

A. 2 or 3 B. 2 or 4 C. 3 to 4 D. 4 to 4

### C. What do the words in bold type refer to in the text?

1. It is unfortunately ... ( para. 1): \_\_\_\_\_

2. these closet two rows ... (para. 4 ): \_\_\_\_\_

3. their side ... (para. 5): \_\_\_\_\_

4. its link ... (para. 6): \_\_\_\_\_

5. This selection ... (para. 7): \_\_\_\_\_

### Lesson 4

### **Vocabulary: Guessing meaning from context**



1. Find words from the reading text which have the following meanings and write your answers in the spaces provided.

a. famous (paragraph 1): \_\_\_\_\_

- b. tool (paragraph 1): \_\_\_\_\_
- c. check (paragraph 4):
- d. difference (paragraph 5): \_\_\_\_\_
- e. indicate (paragraph 6): \_\_\_\_\_



### **Post-reading Activities**

Complete the following text based on the reading text above and what you already know.

Genna is a 1. \_\_\_\_\_game popular in the Ethiopian highlands. It is a 2. \_\_\_\_\_played in the space between villages but with no defined boundaries. It is played among 3. \_\_\_\_\_\_who attempt to throw a wooden 4. \_\_\_\_\_in the air and hit it with 5. \_\_\_\_\_\_, the goal being used to prevent the opposing team to bring the ball to their village. The game is closely associated with Genna, the January 7 celebration of 6. \_\_\_\_\_\_, from which it gets its name.

### **Section III: Vocabulary**

### Lesson 5

#### A. Find the odd one out in each group.

- 1. Gebet'a Genna Segno-Maksegno Easter
- 2. young adult strange old
- 3. Christmas Thursday Easter Epiphany
- 4. leather stick tree wood
- 5. guitar flute drum ball

#### **B.** Complete the sentences with the words in the box.

can't especially fan good prefer

- 1. He is not a \_\_\_\_\_ of traditional games.
- 2. Kebede plays the guitar well, but Zema is not very \_\_\_\_\_ at it.
- 3. They would really play games, \_\_\_\_\_Gebet'a, when they were young.
- 4. She likes chatting on the Internet, but I \_\_\_\_\_ meeting friends.
- 5. Omuer lives in Saudi Arabia, but he \_\_\_\_\_ speak Arabic well.

#### C. Complete the names of the months. Example: January

1. F\_\_\_\_brua\_\_\_\_

2. \_\_a\_\_ch



3. A r 1

- 4. Ma\_\_\_\_
- 5. J \_\_\_\_
- 6. \_\_u\_\_y
- 7. Au\_\_\_us\_\_\_
- 8. \_ \_ ptemb\_ \_
- 9. Oc\_ber
- 10. N\_ emb\_r
- 11. D\_c\_m\_e\_

# **D.** Complete the following sentences and then compare your answers with a partner's.

- 1. Aster's birthday is in \_\_\_\_\_.
- 2. My brother's birthday is in \_\_\_\_\_\_.
- 3. I like the month of \_\_\_\_\_.
- 4. My mother's favourite day is \_\_\_\_\_.
- 5. \_\_\_\_\_ and \_\_\_\_\_ make the weekend.



# E. Read the following paragraph and then match the meanings of the words written in bold in Column A with the words listed under Column B.

Ethiopian women enjoy impressive records. Derartu Tulu **captured** the gold medal in the 10,000-metre event at both the 1992 Barcelona

Games and the 2000 Sydney Games, and Fatuma **Roba won** the marathon gold medal at the 1996 Atlanta Games. **Prominent** female Ethiopian runners in the 2000s include **Derartu's cousin**, Tirunesh Dib-aba, who won the gold medal in the 5,000-metre and 10,000-metre events at the 2008 Beijing Games, and Meseret Defar, who broke three world records in 2007.

Column A	Column B
1. enjoy	a. famous
2. captured	b. gained

3. won	c. excelled
4. prominent	d. like
5. broke	d. succeeded

# **Section IV: Grammar**

### Lesson 6

### The Simple Present Tense (positive, negative)

1. We use the Present Simple to talk about facts.

Example: He comes from India. (= He is Indian.)

### Read the passage below and write down the verbs in the Simple Present Tense.

Example: is, loves

### Daniel and the Farm Animals

Daniel is eleven years old. He has an uncle. His Uncle's name is Mulat. He loves his uncle. He goes to his uncle's big farm every summer. There are many animals in the farm. First, Daniel feeds the horse. Then, he milks the cow with his uncle. He takes pictures of the sheep, goats, and chickens. He also collects the white chicken's eggs. Daniel likes the farm animals very much but he doesn't like the ox because the ox is very big and mad.

1	5
2	6
3	7
4	

### 2. The Simple Present expresses general truths and facts.

We use the Present Simple to talk about things that are generally true or to state facts.

### **Examples:**

8

• Smoking causes cancer.

- The sun rises in the east and sets in the west.
- Puppies are cute.
- The Nile River flows through Khartoum, Sudan.
- Five times five equals twenty-five.
- Babies eat, sleep and cry.
- Flowers need sunlight and water to grow.

### 3. The Simple Present mostly expresses permanent situations.

We use this tense to talk about situations that are mostly permanent, jobs or hobbies and things that always happen.

### **Examples:**

- We live in Ethiopia.
- My father works at an elementary school.
- I play Gebet'a and Genna.
- ce car drivers drive fast.
- Where do you work?
- I don't ride the bus. I take the train to work.

#### 4. The Simple Present is used to describe the frequency of actions.

We use the present simple to describe how often we do things, from never to always and everything in between. Sometimes this describes a routine or habit (e.g. on Saturdays, once a week, usually, every summer, always). We also use this to describe something we don't do regular ly (e.g. now and then, once in a while, rarely, sometimes, when I'm tired).

**Remember:** Adverbs of frequency (e.g., never, rarely, sometimes, usually, always) come before the verb.

#### **Examples:**

- On Saturday mornings, I sleep late.
- My father drives the bus to work once a week.

- Her friend never drinks alcohol.
- When I'm tired, I watch television.
- They rarely win any matches.
- I always call my mother on her birthday.

### Practice



Complete the following sentences using a verb from the box. Remember to add '-s' or '-es' if necessary.

fly study finish eat sell smoke drink live

### **Example:** He eats toast for breakfast.

- 1. I.....coffee three times a day.
- 2. My father ..... a new language every year.
- 3. She.....to New York once a month.
- 4. He.....ten cigarettes a day.
- 5. They.....in Addis Ababa.
- 6. He.....work at six o'clock.
- 7. I .....fruit in a shop.

### Lesson 7

### **The Present Simple Tense**

1. We use the Present Simple to talk about facts and routines or things happening now.

- 2. We add '-s' to the he/she/it forms in negative or affirmative sentences.
- 3. We use doesn't /don't/isn't /aren't to make negative sentences.

# Check the meaning of the verbs below. Then study the spelling rules and put the verbs in groups 1-3. Which don't go in any group?


use	go	have	write	try	eat	sleep
come	watch	teach	do	mix	finish	know
buy	make	carry				



### **Spelling Rules**

- 1. Most verbs add '-s' (e.g. use+-s = uses).
- 2. Verbs ending in o, x, ss, ch, sh, add '-es' (e.g. go + -es = goes).
- 3. Verbs ending in consonant + -y drop the 'y' and add 'ies'
- (e.g. study stud + ies = studies).

### The Present Simple (Negatives):



Write these sentences using the negative form of the Present Simple. Example:

-----P---

(He/not/live/ in Arba Minch).

He does not live in Arba Minch.

- 1. (She/not/work/in a bank)\_\_\_\_\_
- 2. (I/not/play/the Piano\_\_\_\_\_

3. (Kibrom/not/listen /to the radio\_\_\_\_\_\_

- 4. (We/not/speak /French)
- 5. (You/not/listen/to me) \_\_\_\_\_
- 6. (My Automobile/not/work)\_\_\_\_\_
- 7. (I/not/drink/tea)
- 8. (I/not/understand/you)

### Lesson 8



### The Present Simple (Questions):

1. We use do/does/are/is with a main verb to make questions.

2. We don't add '-s' to the he/she /it form in questions.

3. We put the question words (where, what, who, etc.) at the beginning/ end of questions.



A.Match the questions 1-5 under Column A with the answers a-e under Column B.

Column A	Column B
1. Does Kebede teach at school?	a. Yes, they do.
2. Do the children do some exercise every morning?	b. In a factory.
3. Does Sherif live with his parents?	c. Yes, she does.
4. Do you play Gebe'ta in the field?	d. No, I don't.
5. Where does Sherif work?	e. No, he doesn't.

**B.**Put the verbs from the box (used in the interview) in the Present Simple. Use each verb only once.

leave	start	arrive	get	watch	work	brush	
eat	have	like	drink	go	stop		

Interviewer: How do you start the day, Nasir?

Nasir: Well, I get up at six o'clock. I get dressed, and I (1)\_\_\_\_\_breakfast at seven o'clock. After breakfast, I (2).....my teeth. I (3) \_\_\_\_\_ to work at eight.

**Interviewer:** When do you get to work?

Nasir: I usually (4) \_\_\_\_\_\_at my office at about half past eight. First, I (5) a cup of coffee, and then I (6) to work at 8:45a.m.

Interviewer: Where do you work?

Nasir: I (7) \_\_\_\_\_ in a bank. I am a computer operator. I (8) \_\_\_\_\_ my job. It's very interesting.

Interviewer: When do you have lunch?

Nasir: I (9) \_\_\_\_\_work and I have lunch at one o'clock. I (10) \_\_\_\_\_a cup of tea at half past three.

Interviewer: When do you finish your work?

### **TRADITIONAL GAMES | Unit 1**

Nasir: I (11) \_\_\_\_\_\_ the office at six o'clock. I have dinner when I get home. Then, I (12) TV for an hour or two.

**C.** Answer the following questions in complete sentences using the Present Simple. Then, write a paragraph using the same tense.

- a. Where do your parents come from?
- b. Where do they live?
- c. What do they do for a living?
- d. Do you have brothers and sisters?
- e. Can they all speak English?

Note: A complete sentence has a subject, a verb and an object or complement.

### Lesson 9

### **The Present Continuous Tense**

# A. Write sentences about what is happening now. Example:

(I/think about the weekend).

I am not thinking about the weekend.

- 1. My parents/work
- 2. The teacher/write on the board
- 3. I/sit next to a girl.
- 4. We/work hard
- 5. I/wear jeans
- 6. The student by the door/listen

### Form

- a. We use the Present Continuous to talk about things happening now.
- b. We use the verb do or be to form the Present Continuous.
- c. We add -ing to the main verb in the Present Continuous.



# **B.** Complete the sentences. Use the Present Simple or the Present Continuous forms of the verbs.

**Example:** 

*He usually goes to school (go) by car, but today he is walking (walk).* 

1. I \_\_\_\_\_ (play) traditional games at the moment. I \_\_\_\_\_\_ (prefer) to play Gebeta.

2. They\_\_\_\_\_(not usually go) to the field to play Genna. .

They\_\_\_\_\_ (watch) the Gebe'ta games at the moment.

- 3. He \_\_\_\_\_ (always play) Gebe'ta after school, but he \_\_\_\_\_ (play) Genna today.
- 4. She\_\_\_\_ (have) dinner now. She \_\_ (like) fish.

C. Finish the postcard using words in brackets () in the Present Continuous. Use full forms (e.g. is sitting).

Mahlet and I are staying (stay) here for a week. The sun (1) ...... (shine) and it is very hot. We (2)...... (sit) on the beach and I (3)...... (drink) orange juice. We (4)..... (not/swim) because we are both tired. We (5)..... (watch) the boats on the sea at the moment. They (6) ...... (travel) fast, but I can see fifteen or sixteen. Mahlet (7)..... (read) her book, and I (8)......(write) all the postcards!

## **Section V: Speaking**

### Lesson 10



### **Meeting People**

Taye: Hi, Liya. How are things?

Liya: Not bad. How are you, Taye?

Taye: I'm fine.

Liya: Oh, Taye, let me introduce you to a friend of mine. This is Kidist. She is in my class this year.

Taye: Hello, Kidist! Good to meet you.

Kidist: Good to meet you, too. Hey, that is a cool T-shirt. Are you in

volleyball?

### **TRADITIONAL GAMES | Unit 1**

Taye: Yes, but I am not very good at it. What part of the country are you from?

Kidist: I am from Gondar.

Taye: That's cool. See you later, then.

Kidist: Yeah. See you later.

### **Talking about Interests**



Work in pairs. Talk about what housework you like and dislike doing.

Martha: What do you like doing in the evenings?

Moges: I love\_\_\_\_\_. What about you?

Martha: I really enjoy\_\_\_\_\_.

Moges: I don't. I hate reading novels.

Martha: Do you enjoy\_\_\_\_?

Moges: No, I love playing traditional games.

Martha: What do you like doing at the weekend?

Moges: I really like\_\_\_\_\_.

Martha: Oh, I don't. I love playing football.

# **Section VI: Writing**

Lesson 11

### Writing a Composition

### **Sentence Writing**

A. Re-arrange the following words and write questions and answers.

Example:

(You/get up at 5:30)

Do you get up at 5:30?

No, I don't.

- 1. Your parents/play Gebet'a
- 2. Your mother/speak English

- 3. You/watch traditional games every morning
- 4. This book/teach how to play traditional games
- 5. Your father/work in a factory
- 6. You and your friends/go to the field to play games on Saturdays
- 7. You and your family/live in Ethiopia
- 8. Kidist/come to your home after school



B. Write eight questions to find out about people's daily lives.Use the words below and your own ideas.Example:What do you do on your birthday?

How do you go to school?

What	visit	in the summer
Who	go	at the weekend
When	have	lunch
Where	do	in the evening
How	watch	TV programs
What time	get up	late
	read	on your birthday
	like	after school

### Lesson 12

### Writing a composition

Read the following paragraph and then write your own composition. Read it to your friend.

Hi!

My name is Kelem. I am 13 years old and I am a student at Mennen High School in Addis Ababa. I like school. There are about 50 students in my class. We work hard, but we have fun, too. We do a lot of our classwork together and play traditional games. Girls and boys play different games. I like Gebe'ta. My favourite traditional games player is Kumlachew. Lots of people in my class play football, but I hate it. What about you and your class? What's your favourite team?



Please write and send a photo if you have got one.

Bye for now.

Betelihem

Follow the order of the questions as a guide. Write a letter to Kelem about your interests. Think and plan your composition.

- 1. What is your name and how old are you?
- 2. Where are you from?
- 3. Where is your school?
- 4. How many pupils are in your class?
- 5. Do you play traditional games in your school?
- 6. What sports do you and the other pupils in your class like?
- 7. What other lessons do you enjoy? Why?
- 8. What questions have you got for Kelem?

### Listening II

Lesson 13



### **Pre-listening Activity**

1. Before you listen to the text, tell your neighbour about the picture below.

2. Have you ever played this game? When and where?





### While-listening Activity

A. Now, listen to the talk once and, as you listen, match the items in Column A with those in Column B, and write your answers in your exercise book.

	Column A	Column B
1	Segno-Maksegno	a. first stone into the collection of "homes"
2	drawing lines on the ground	b. with chalk or just lines in the dirt
3	one person in a group throwing	c. only that person can touch/jump over it, and no one else can.
4	The game ends only	d. a traditional Ethiopian game
5	Owning a "home" means	e. when one of the players owns all the houses.

#### B. Look at the questions for a minute before you listen.

- 1. What is another name for Segno-Maksegno?
- 2. What does each box drawn represent?
- 3. Why does owning a "house" also entitle the person?
- 4. Where does one play the game?

### **Post-listening Activity**



Write a short summary of what you have listened to in the text in groups of three and report to the whole class through the secretary of the group.



### **Reading II**

Lesson 14

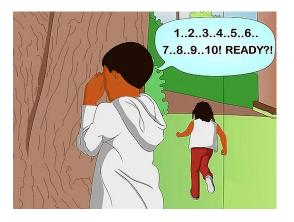
**Pre-reading Activity** 



Answer the following questions in groups of four before you read the text.

1. Have you ever played Akukulu? If so, when and where?

2. When do you play this game?



Akukulu - Kukulu - Acoocoolu

This traditional Ethiopian game can be described as a variant of the well-known "hide-and-seek" game, with about 6 to 15 people participating. The game begins when one (the seeker) in a group stares at a wall (known as his/her house, home base, or the Mariam), avoiding eye contact with others. The others in the meantime have to find places to hide.

After a while, the seeker on the wall will begin to make the "coocoolu" sound, imitating the sound cocks make in the morning. The others, attempting to hide, will reply "Alnegam!" or 'it is not morning yet', implying that the cock (seeker) should not leave his/her house.

The seeker will continue to make the sound till everyone in the group trying to hide has hidden themselves and start to reply "Nega!" or 'the sun has risen'. At this point, the seeker will actively attempt to find those in the group that are now hidden.

If the seeker arrives before the hidden whose name was called out, then the hidden will be "captured", and remain waiting at the seeker's wall. The winners are those that make it safely to the wall.

19

In the meantime, the hidden have to make it stealthily to the seeker's wall or "home" and place their hand on it and kiss their hand. This makes them safe. The seeker will have to find the hidden before they reach the wall, and call out their name and go to his/her wall or "home" and touch the wall while kissing his/her hand.

### While-reading Activity



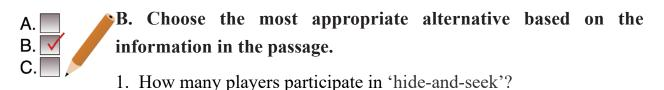
# A.Write 'True' if the statement is correct and 'False' if the statement is incorrect according to the information in the passage.

1. 'Hide and seek' is one of the well-known traditional games in Ethiopia.

2. The seeker will stop making the sound till everyone in the group has hidden themselves.

3. The seeker on the wall will begin to make the "coocoolu" sound, and others who are attempting to hide will reply "Alnegam!".

4. The hidden call out their names and go to his/her wall or "home" and touch the wall while kissing his/her hand.



- A. The minimum number of players is 5.
- B. The number of players is not mentioned.
- C. The number of players is about 6 to 16.
- D. It has about 6 to 15 participants.
- The seeker will continue to make the sound till everyone in the group who is trying to hide has hidden themselves and started to reply \_\_\_\_\_.
- A. The sun has risen B. 'Alnegam' C. It is not morning D. 'Nega'
- 3. The game begins when the seeker in a group stares at a wall by \_\_\_\_\_.
- A. using eye contact with the others B. avoiding shaking hands with others
- B. avoiding eye contact with others D. avoiding pulling others



# C. Guess the meanings of the following words as they are used in the reading passage.

	1. traditional (Par. 1, line1)
	2. seeker (Para. 2, line 1)
3. hidder	(Para. 3, line 1)
4. captur	ed (Para. 4, line2)
5. safe (F	Para. 5, line 2)

### Lesson 15

### **Post-reading Activity**



# A. Complete the following summary paragraph based on the reading text.

With around 6 to 15 individuals participating, this traditional Ethiopian 1..... might be regarded as a version of the well-known 2...... game. When one of the players in a group 3..... at a wall, 4..... with the others, the game begins. Others who are attempting to conceal themselves will respond with «Alnegam», which means 5.....

### B. Write short answers for the following questions.

- 1. How do you play 'Accuculu' with your friends?
- 2. When do you play this game?

### **Section V: Speaking**



Complete the conversation. Use the verbs in brackets in the Present Continuous Tense. Example:

Tolosa: Hi, Zeberga! What are you doing?

Zeberga: I am going (I/go) to the bank. What are you doing?

21

Tolosa: (1) ...... (I/go) to market. (2) ..... (I/look for) a new tennis racquet. (3) ..... (I/play) a lot of tennis at the moment, and I need a new racquet.

Zeberga: Where is Kiya? Do you know?

**Tolosa:** Yes. She is not in Addis at the moment. (4)..... (She/work) in Bahir Dar.

Zeberga: What (5)..... (she/do) in Bahir Dar?

**Tolosa:** (6)..... (She/sing) in a night club.

**Zeberga:** Really? What about Bekele and Keneni? What (7)..... (they / do)?

Tolosa: (8)..... (They/study) for an exam. They are always in the library.

Zeberga: How is your sister? Is she all right?

**Tolosa:** Yes, she is fine, but she is tired. (9)..... (We/paint) the living room. It's hard work.


Zeberga: Can I help you?

Tolosa: No, it's OK. My father (10)..... (help).

Zeberga: Well, I hope you find a good racquet.

### Lesson 16

Writing



### A Descriptive Paragraph

This is intended to focus on paragraph organization. Definition of a Descriptive Paragraph

A descriptive paragraph describes how something or someone looks or feels. It gives an impression of something. If, for example,

you only wanted to explain to someone what Ethiopian coffee pot is, you could write a definition paragraph because a definition paragraph does not include how the writer feels. However, if you wanted to tell about the feelings you had when you drank a cup of Ethiopian coffee that was made in a kettle, you would write a descriptive paragraph.

Write a short descriptive paragraph about Genna/Gebe'ta individually.

#### Assessment

### 1. Speaking

Choose one of the Traditional Games described in the Unit and tell the class how to play it. Exchange greetings and briefly introduce yourself before you speak.

### 2. Grammar and Speaking

Your teacher will ask you some questions on games. Give an affirmative and/or negative response as found appropriate to you. You may also be asked to give reasons.

- A. What games do you like to play?
- B. Why do you like it?
- C. Do you want to play hide-and-seek?
- D. Do you like playing football/tennis?
- E. Do you like playing cards?



# **SEASONS AND HUMAN ACTIVITIES**

### Learning outcomes

### At the end of this unit, learners will be able to:

- extract main ideas and details from the listening text.
- identify main ideas and details from the reading text.
- tell the meaning of a word as it is used in the reading/listening text.
- write their own sentences using the words from the listening and reading texts.
- write a short expository and descriptive paragraph on human activities in seasons.
- meaningfully use the simple past tense and past continuous tense to describe actions/events and habits
- meaningfully use select compound adjectives in their sentences
- meaningfully use modal verbs of possibility and probability.
- express their likes and dislikes(preferences) fluently and with acceptable accuracy and
- express themselves fluently and with acceptable accuracy in the context of talking about seasons and related human activities

### **Section I: Listening**



# Pre-listening Activity





A. Vocabulary: Study the following words and their meanings. There are many adjectives you can use for describing the weather in daily life. Can you tell their meaning?

- 1. hot/warm
- 2. cold/cool
- 3. sunny/rainy
- 4. clear/cloudy

- 5. dry/humid
- 6. gusty/windy
- 7. thunder/lightning

25

**B.** Answer the following questions before you listen to the text on 'Farming through the Seasons'.

1. What do you call seasons in your mother tongue? Do they all exist in your place of residence?

- 2. What is the weather like during the different seasons?
- 3. What do you think is the best time to grow crops/plants?
- 4. Who is a farmer? What does a farmer do?

5. How important are farmers? What is the importance of farmers? What would we do without farmers?

### While-listening Activity

### Listen to the story and answer the following questions.



Α.

В. С.

### Activity I. Fill it in!

Listen to the text and write the missing words (given below) in the sentences.

spring	summer	autumn	cooler	
winter	June	July	August	
harvest	short	rains	little	
1. The four se	easons are	,	,	, a
2. Spring is _		time.		
2 0	.1 .1	C		

- 3. Summer covers the months of \_\_\_\_\_\_, \_\_\_\_, and \_\_\_\_\_
- 4. Autumn has \_\_\_\_\_\_.
- 5. Winter has a climate which is a \_\_\_\_\_

# Activity II: Listen to the text again and write the letter of your choice in your exercise book.

- 1. What is the story mainly about? Circle the letter of the best title for it.
- A. How plants grow B. How to harvest crops C. What farmers do through the different seasons
- 2. What types of crops are harvested in the spring (Tsedey)?
- A. peas B. wheat, barley, 'teff' and beans C. sprouts
- 3. This story tells us that:
- A. farmers don't work very hard. C. spring is a busy time for farmers.
- B. during the winter farmers don't work.
- 4. What do you think the title tells us about the story?
- A. There is a pattern farmers follow when the seasons change.
- B. The farmers plant no matter what the season is.
- C. It doesn't tell us anything about the story.
- 5. In what season do farmers think it is good to plant corn?
- A. autumn B. summer C. spring

26

### Lesson 2

### **Post-listening Activity**



A. Discuss the following questions in groups of four.

Do all locations in Ethiopia have the same kinds of seasons?
 Why? Why not?

- 2. What season is it now where you live?
- 3. What is the most interesting fact about seasons?
- 4. What can you do in each season in your place of residence/living?
- 5. What's your favourite season? Why? Tell us about it!

**B.** Following the example from the listening text, fill out the table below with information on activities you do in summer (Kiremt) and in winter (Bega).

Me in summer and winter			
Summer	Winter		
-	-		
-	-		

Compare your answers with your partner's; you will then form groups of four or five to compare your responses and talk about your answers. Are your activities in these seasons similar? Different?

### Lesson 3

**Listening II** 

### **Pre-listening Activity**



1. Do you know any song about season/s in your mother tongue? Sing it to the whole class.

2. What about a song about seasons in English? If you know any, please sing it to the class.

### While -listening Activity



A. Listen to the song and write the correct word in the blank space provided.

snow	rain	favourite	school			
Summer	winter	brown	wind			
flowers	spring	swimming	sun			
yellow	autumn					
Seasons come,	Seasons come, seasons go,					
Some bring	Some bring and some bring					
Some bring wi	Some bring wind and some bring					
Which is your_	Which is yourone?					
In the	In the, there's lots of rain.					
All the	All the come out again.					
In the	In the, there's no school.					
We go swimmin	We go swimming in the pool!					
In	, all the leaves fall down,					
red and	ed and, orange and					

- **B.** Identify the four seasons in the song.
- C. Read out the complete song to your partner/s.

## **Section II: Reading**

### Lesson 4

### **Pre-reading Activity**

2

- 1. Name the seasons in your language.
- 2. What words are used to describe the seasons in your mother tongue? What is their English equivalent?
- 3. What kind of activities do you observe/do in each season?

28

### **SEASONS AND HUMAN ACTIVITIES | Unit 2**



#### Seasons in Ethiopia

1. The weather affects everyone, and everyone has something to say about the weather. The climate of Ethiopia and its territories varies greatly. **It** is temperate on the plateau and hot in the lowlands. The country lies wholly within the tropics, but its nearness to the equator is counterbalanced by the elevation of the land.



2. Ethiopia, broadly speaking, has three distinct seasons, and the weather is different in each of them. One of these is winter, locally known as Bega .The Ethiopian winter covers the months of December, January and February; but some sources identify four months, which run from October to January. These months are the dry season with frost in the morning, especially in January. The short rains season, autumn, known locally as Belg, runs from February to May. September, October and November are the spring season, sometimes known as the harvest season. This is then followed by the long rains season, known locally as Kiremt, which is between June and mid-September. Safely speaking, June, July and August are the summer season. There are heavy rain falls in these three months. However, traditional sources make Ethiopian seasons four with the inclusion of Tseday (spring). Winter is the season with the best weather. In general, it has clear, sunny days with an average temperature of  $25^{\circ}$ C ( $77^{\circ}$  F). This period is considered the dry season as rainfall is at its lowest. In the spring season, the countryside landscapes are lushly pretty, after all the rain. Summer is the coldest season in Ethiopia, while May is the hottest month. Most of the country is highland; the highland places enjoy a considerably cooler climate all year round. Eastern Ethiopia is typically warm and dry, while the Northern Highlands are cool and wet in summer. August is the coldest month in Addis Ababa, the capital city of Ethiopia.

### **Unit 2| SEASONS AND HUMAN ACTIVITIES**

3. It is essential to state that differences in altitude tend to add a number of variations, both in terms of temperatures and rainfall. Lowland areas usually see hotter temperatures than the highland regions, which cover a great portion of Ethiopia. Here, weather conditions are noticeably cooler, and there are also generally higher levels of rainfall to be expected.



4. There are two rainy seasons in Ethiopia, spring and autumn, and consequently there are two crop seasons. Spring is the main crop season. It encompasses crops harvested between September and February. Crops harvested between March and August are considered part of the autumn season crop. Many Ethiopian smallholder farmers cultivate crops during the autumn season, as large farms concentrate **their** production entirely on the more productive spring season. The area cultivated in the spring season is very large and crop production is, therefore, high.

5. Ethiopian weather varies greatly according to elevation, rather than variations of seasons. In Ethiopia, traveling from one area to another can mean shifting from 60 degrees Fahrenheit (15 degrees Celsius) to 95 degrees Fahrenheit (35 degrees Celsius) in a matter of hours. Towards Ethiopia's borders, elevations decrease and temperatures rise accordingly. In the far south, far west and far East of the country, average daily temperatures often exceed 85 degrees Fahrenheit (30 degrees Celsius).

6. Many people in Ethiopia have a concern about the recurrently warming climate of the country. Many cool or warm places are turning into warmest and arid areas throughout the year. Similarly, wet seasons in many places of Ethiopia are turning into warm and dry seasons. As the weather is getting unusually hotter, it gives the people something to talk about. Only few people talk about trips and entertainment in relation to the weather, but many about drought and crop production.

	-reading Activity				
	nd the text and answe nation in the passage	-	according to the		
1. How	v can the weather in E	thiopia be descri	bed?		
A. hot	B. temperate	C. variable	D. boring		
2. What mainly affe	ects the weather in Eth	niopia?			
A. temperatures	B. nearness to the equ	ator C. seasons	D. differences in altitude		
3. How far and quic	ckly can the weather c	hange?			
A. from one area	to another area	C. from a h	ighland to a lowland		
B. from one hour	to the next hours	D. All			
4. How many readil	ly distinguishable sea	sons are there in	Ethiopia?		
A. Two	B. Three	C. Four	D. Five		
5. Which season ha	s short rains?				
A. summer B.	autumn. C. win	nter D. spring	- 5		
6	is also known as <i>the</i>	harvest season.			
A. the summer se	ason	C. the winter se	eason		
B. the autumn sea	ason	D. the spring se	ason		
7. In which season is	frost seen in mornings?				
A. summer B. a	autumn. C. winter	D. spring			
8. Which is the most j	productive season?				
A. autumn	B. winter C. sum	imer D. spring			
9. One of the following does not explain why the winter season is the best:					
A. It has the best w	reather.				
B. Landscapes in the countryside are attractively luxuriant.					
C. It has clear and	sunny days.				
D. It is a dry season	n with the lowest rainfal	1.			
10. Most parts of Ethiopia have a cooler temperature and higher levels of rainfall.					
A. True B. False	e C. Not Given				

#### **Unit 2| SEASONS AND HUMAN ACTIVITIES**

- 11. It can be concluded from the passage that many people are concerned with:
  - A. cold weather and climate as well as poor harvest in many parts of Ethiopia.
  - B. the lack of enjoyment in pleasant weather and climate due to drought.
  - C. arid areas and dry weather possibly resulting in shortage of food and drink.
  - $D.\,B\,and\,C$



#### **B.Answer the following questions in complete sentences.**

12. Ethiopian highlands are cooler and wetter in the summer season while eastern Ethiopia is particularly warm and dry. What does this indicate in relation to seasons in Ethiopia?

13. Why do many Ethiopians have a concern about the climate of the country?

#### Lesson 5

#### **II. Vocabulary**

## A. Match the following words with their meanings. Write your answers in your exercise book.

	Column A	<u>Column B</u>
1	vary	A. giving a sense of happy satisfaction or enjoyment; likeable
2	temperate	B. the vertical elevation of an object above a surface, such as sea level or land
3	plateau	C. make or become lower, weaker, or less
4	elevation	D. the distance that something is above a surface
5	occasional	E. to be different in different situations
6	pleasantly	F. happening again many times
7	height	G. the height of a place above the level of the sea
8	drop	H. a large flat area of land that is higher than the land around it
9	altitude	I. never extremely hot or extremely cold
10	recurrently/recurrent	J. not happening often or regularly



#### **B.** Fill in the blanks with the words given in the box below.

vary	temperate	plateau	
occasional	pleasantly	height	
drop	altitude	recurrent	
elevation			

1. Rooms \_\_\_\_\_\_ in size but all have a television and a telephone.

2. Ethiopia is one of the \_\_\_\_\_\_ countries. Many of places found in the country do not have extremely hot or cold weather.

- 3. The whole \_\_\_\_\_\_ comprises one vast upland plain.
- 4. Addis Ababa's \_\_\_\_\_\_ above sea level is 2355 metres.
- 5. He made \_\_\_\_\_\_ visits to Dire Dawa.
- 6. The holiday weekend passed \_\_\_\_\_\_.
- 7. September to December is the \_\_\_\_\_\_ of the tourist season.
- 8. Be sure to \_\_\_\_\_\_ your speed in wet weather.
- 9. The Bale Mountain is lower in \_\_\_\_\_\_ than the Ras Dashen Mountain.
- 10. A dentist may decide to extract the tooth to prevent \_\_\_\_\_\_ trouble.

#### III. References

What do the words in bold refer to in the passage.



- 1. It ... (paragraph 1) refers to \_\_\_\_\_\_.
- 2. These ... (paragraph 2) refers to \_\_\_\_\_\_.
- 3. This ... (paragraph 2) refers to \_\_\_\_\_
- 4. . ... it (paragraph 3) refers to \_\_\_\_\_\_
- **5.** It ... (paragraph 6) refers to \_\_\_\_\_\_
- ... their (paragraph 6) refers to \_\_\_\_\_

#### Lesson 6



#### **Post-reading Activity**

Answer the questions individually first. Then, discuss your answers with a partner's.

1. Do you have a concern about climate in Ethiopia? Why?

2. Do you agree with the views of the writer indicated in the last paragraph? Why? Why not?

## **Section III: Speaking**



#### I. Discussion



A. Individual and small-group work

Study the tabular information and write down your own answers. Next, in groups of three or four, talk about the seasons and corresponding farming activities.

#### Answer the following questions in your group.

1. What are the basic steps of crop production in each season of a year?

2. Do the seasonal farming activities outlined in the table match the farming activities in your village/area?

3. Is there anything different in terms of the months encompassing the seasons and/ or the activities?

4. Which cereals do not grow in your village? Why do you think so?

5. What are the principal crops grown in your area?

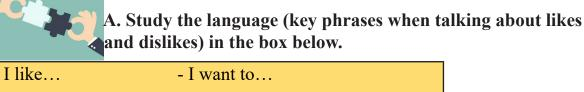
6. Which of the major cereals grow in your village? What is the rainy season in your place of residence?

During the Ethiopian seasons of farming - spring (*Tsedey - harvest season*), winter (*Bega*), autumn (*Belg*), and summer (*Kiremt - Meher*) - different tasks have to be done on farms:

Ethiopian Seasons	Time/Months	Farm Tasks and Related Activities	
		- make sure the crops are dry	
Spring (Tsedey)- Harvest season <b>Winter (Bega)</b>	September, October, November December,	<ul> <li>harvest/harvesting crops: use hand- held sickles to cut ripe grain</li> <li>store crops</li> <li>feasts</li> <li>cut hay and bale it for animal feed</li> <li>time for rest</li> </ul>	
	January,	- take the time to visit relatives and	
	February	friends - tilling fields, planting crops (sowing) in some places	
Autumn (Belg)	February, March,	- cultivating soil; preparing land or	
Summer (Kiremt) - the long-rains season		fields for planting (ploughing)/tilling - planting crops (sowing ) - people wear lighter clothes - growing /planting/raising crops - weeding - checking the conditions of the fields.	
		<ul> <li>people stay indoors more and use firewood or locally-made fuel to keep themselves warm</li> <li>heavy rain, flooding, and chilly weather</li> </ul>	

#### Lesson 7

#### **Expressing likes and dislikes**



- I IIKC	- 1 want to
- I don't like	- I would like to
- I love	- I do not want to
- I hate	- My favourite season is
- I dislike	- My favourite season would be
- I can't stand	- My least favourite season is



**B.** Pair work: Practice expressing likes and dislikes orally. Talk about any season and say why you like or dislike it. Then, write down an appropriate conversation.

Example:

Question: Do you like the Ethiopian summer?

**Answer:** I like the Ethiopian summer because it's cold. Other seasons in my place are very hot and unpleasant.

### Lesson 8 Expressing preferences



A. Study the ways of asking about preferences and expressions of preferences listed below.

#### **Questions about preferences:**

- Which do you prefer, autumn or spring?
- Which do you like better, August or October?
- Would you prefer to go for a visit of relatives in August?
- Would you rather harvest the crops using hand-held sickles to cut ripe grain?

#### **Expressing preferences:**

- I prefer spring to autumn.
- I like October better than August.
- I prefer staying at home. The weather is very hot.
- I prefer cold weather to hot weather.
- I would rather harvest the crops using hand-held sickles to cut ripe grain.

- I'd rather stay at home than go out. It's going to rain.

B. Pair work: Practice expressing preferences orally. Speak in turns: Your partner asks questions about your preferences. You tell him/her your preferences. The questions and answers must depend on the information given above.

C. Mixed Activity: What is your favourite season? Why? (Mention activities associated with the seasons.)

#### Example 1:

#### **My Favourite Season**

I'd say my favourite is summer. Because of the sun and the warm weather, you can hang out with friends and do pretty much anything you want to do. I guess,.... I don't like winter so much, because I can't handle the cold, and there's really not that much to do when it's cold. Talk about your favourite season.

#### Example 2:

#### My Favourite Weather

There are many different kinds of weather every day, and different weathers bring different moods. There are many weathers like sunny, rainy, cloudy, windy, and warm. I like sunny days. Sunny days put me in a good mood. On sunny days, I can play outside. ...So I don't like rainy days very much. On rainy days, I can't do anything outside.

#### **Unit 2| SEASONS AND HUMAN ACTIVITIES**

At least on sunny days, there is a big sun, many clouds and a beautiful sky. In one word, my favourite weather is sunny. It always makes me happy. I can have fun outside. I like sunny days very much.

Lesson 9

#### **Describing Seasons and Activities**



Answer the following questions in group of four.

1. What holidays does your family celebrate in a season? What traditions go with those holidays?

2. What is traveling like during this season? Which time of the year is the most preferred season for travelling in traditional/rural Ethiopia? Why?

3. Describe relationships between the seasons and your activities, clothing, food, traditions, etc. Describe relationships between the seasons and plant and animal life cycles.



#### **SEASONS AND HUMAN ACTIVITIES | Unit 2**



Which season and part of Ethiopia do you think the pictures above describe or refer to?

#### Lesson 10

#### A. Describing a process (natural phenomenon - the seasons)

Action verbs are used when describing processes with reference to natural phenomenon. An action verb describes an action that a person, animal, object, or process in nature can do. An action verb is a verb that describes an action like *till/plough, sow, weed, harvest, thresh*. When using action verbs, the sentence structure will be SUBJECT --->ACTION VERB ---> THE REST OF THE SENTENCE (noun, verb, adjective, adverb, noun, complement).

Here are some examples of action verbs in sentences:

• Gebre is tilling the farm now. The action verb is tilling.

It describes what Gebre is doing.

• The wind blows constantly in Ogaden, Somali region of Ethiopia.

The action verb is *blows*. It describes what the wind does.


**B. Activity:** Seasons and Farming Activities

The pictures show popular/common seasonal activities in Ethiopia. Write out the activities (expressed by action verbs) listed A, B, C, D, E, F and G in the blank spaces provided along with various farming activities of rural/ agricultural Ethiopia.

Activity:

- A. till/tilling
- B. sow/sowing
- C. grow/growing crops
- D. thresh and winnow (threshing and winnowing)
- E. reap, harvest (harvesting)
- F. weed (weeding)

G. mow (cutting down or trimming)





#### Discussion

#### Read the text below. Then, discuss the questions in groups.

Ethiopia is one of the most beautiful countries in the world with its most extraordinary landscapes anywhere in Africa. The country is the source of the Nile with its gigantic waterfalls.

This being pleasantly true and enjoyable, seasons affect many parts of daily life. Climate, weather and the change of the seasons affect much of what we do each day. Plants and animals also change their ways with the seasons. Weather changes have effects on how we live.

As is stated in the passage entitled "Seasons in Ethiopia", many people in Ethiopia have a concern about the recurrently warming climate of the country. Wet seasons in many places of Ethiopia are turning into warm and dry months/seasons. Ethiopia is vulnerable to many of the effects of climate change. Ethiopia's economy is highly dependent on climate-sensitive activities such as rain-fed agriculture. Any effect on agriculture will significantly affect the Ethiopian economy. Changes in climate will lead to recurrent droughts and heavy rainfall in different parts of Ethiopia. For example, coffee plants are very sensitive to climate change. Frequent and extensive droughts in the country have a considerable effect on Ethiopia's livestock because a decrease in rainfall shrinks available water resources.

#### Now, have a classroom discussion on the following issue: How can we make Ethiopia a happy and pleasant place to live and visit for generations to come?

Then, get into groups of five after the whole-class discussion. Produce a list of *do*'s and *don't*s on how to protect our environment, restore our forests/green areas, avoid/minimize desertification, and prevent drought. Each group can make a poster and act out a street play. The best play can be acted out at a special assembly/school day on a certain occasion such as 'Environment Day'/'Water Day', etc.

### **Section IV: Vocabulary**

#### Lesson 11

#### **Forms of Action Verbs**

Study the selected action verbs in their different forms (root verb, Verb 2 (Simple Past form), and Verb3 (Past Participle form) in the box below.

till	tilled	tilled	
plough	plough ploughed		
SOW	sowed	sown	
grow	grew	grown	
reap	reaped	reaped	
mow	mowed	mown	
trim	trimmed	trimmed	

#### Words from the listening and reading texts

Match the following action words with their meanings. Write the answers in your exercise book.

Jour	our exercise book.				
1.	till	A. (of a plant) germinate and develop; produce by cultivation			
2. plough B. separate grain from the rest of a crop such as cor					
		using a tool or a machine or draught animals			
3.	trim	C. remove (chaff) from grain; blow air through (grain) in order			
		to remove the chaff			
4.	SOW	D. cut or gather (a crop or harvest); harvest the crop from land			
5.	mow	E. the activity of collecting a crop			
6.	grow	F. to remove weeds from an area of ground			
7. thresh G. cut off (irregular or unwanted parts); reduce the size, an					
		or number of			
8.	winnow	H. turn up the earth (an area of land) with a plough, especially			
		before sowing			
9.	reap	I. cut down or trim (grass or a cereal crop) with a machine or			
		scythe			
10.	harvest	J. plant (seed) by scattering it on or in the earth			
11.	weed	K. to turn over the soil before putting seeds into it using a plough			
		L. to keep for use as needed			



Fill in the blanks with the *action words* given in the box below.

till	ploughed	SOW	trimming
mows	grow	thresh	weed
winnowed	reap	harvested	

- 1. I \_\_\_\_\_\_ the farm with a pair of oxen.
- 2. The fields were being \_\_\_\_\_\_ for winter wheat.
- 3. It is time to \_\_\_\_\_\_ beans for an early crop.
- 4. He \_\_\_\_\_\_ the lawn every now and then.
- 5. They \_\_\_\_\_\_ all their own vegetables.

6. It usually takes a day and a quarter to \_\_\_\_\_\_ the wheat which it took a day to cut.

7. By this simple process, corn may be cut down,\_\_\_\_\_, ground,

dried, and baked within half an hour.

8. As we sow, so shall we \_\_\_\_\_.

9. Winter wheat is planted in autumn and \_\_\_\_\_\_ in early summer.

10. You should \_\_\_\_\_\_ the garden before supper.

11. Someone is \_\_\_\_\_\_ the grass outside with shears.

### **Section V: Grammar**

#### Lesson 12

#### **The Simple Past**

#### Look at the following examples:

Statement: She ploughed her father's farm in summer when she was younger.

Question: Did she plough her father 's farm in summer when she was younger?

Negative: She did not plough her father's farm in summer when she was younger.

#### **Unit 2| SEASONS AND HUMAN ACTIVITIES**

#### **Regular verbs:**

**Form** Form: verb + ed.

The Simple Past (also called Past Simple, Past Indefinite)

is a <u>verb tense</u> which is used to show that a completed

action took place at a specific time in the past. The

Simple Past is also frequently used to talk about past

habits and generalizations.



**Activity 1: Past Simple Affirmative: Regular Verbs** Complete the sentences. Use the Past Simple form of the verb in brackets.

1. You \_\_\_\_\_(arrive) in England last week.

2. My mum \_\_\_\_\_ (study) Russian at university.

- 3. I\_\_\_\_\_(phone) you yesterday, but you weren't at home.
- 4. Last night, Merga and Alem \_\_\_\_\_ (plan) their holiday.
- 5. Ujulu \_\_\_\_\_(invite) us to his sister's wedding.
- 6. The children \_\_\_\_\_(carry) the books to the classroom.
- 7. We \_\_\_\_\_ (finish) the exam at half past three.
- 8. I \_\_\_\_\_ (chat) to Obang about films and fashion.



**Activity 2: Past Simple Affirmative: Irregular Verbs** 

Complete the sentences. Use the Past Simple form of the verbs in brackets.

- 1. My dog \_\_\_\_\_\_ (sleep) on my bed last night.
- 2. Our English course \_\_\_\_\_\_ (begin) three months ago.
- 3. The students \_\_\_\_\_(take) an exam yesterday.
- 4. Markos \_\_\_\_\_(pay) for the meal in the restaurant.
- 5. You \_\_\_\_\_ (break) my mobile phone.
- 6. We \_\_\_\_\_ (go) to Benishangul-Gumuz region last year.
- 7. Mare \_\_\_\_\_ (wear) her new dress at the party.
- 8. I\_\_\_\_\_ (read) an interesting book last week.



#### Activity 3: used to

Complete the sentences with 'used to' + the right form of the verbs in brackets.

- 1. I (swim) a lot when I was younger.
- 2. Meron \_\_\_\_\_ (not eat) vegetables, but now she eats them.
- 3. \_\_\_\_\_ (they/have) a sports car?
- 4. That building \_\_\_\_\_\_ (be) a cinema, but it's closed down.
- 5. We \_\_\_\_\_ (not like) maths lessons our teacher was horrible!
- 6. Where \_\_\_\_\_\_ (you/go) to school?
- 7. You \_\_\_\_\_ (live) next door to me.
- \_\_\_\_\_ (not enjoy) studying, but I do now. 8. I



#### **Activity 4: Stories of Seasons**

#### Read the following story and complete the blanks with the verbs in bracket in the Simple Past form.

Once upon a time, there 1. (be) a king named Sol. Everyone knew him. Everyone treated him well.

Powerful, its rays are swords. Majestic, its rays are of gold and more than all gold are worth. Generous, its rays are threads of life.

Powerful, majestic and generous 2. (be) this king, but he 3. (have) great disgust - his four sons 4. (get) along very badly with one another.

The four brothers 5. (be) called, by order of age, starting with the youngest: spring, summer, autumn, and winter. They 6. (be) constantly buzzing because they all 7. \_\_\_\_(want) to rule the earth. Now this could not be.

So thinking, King Sol 8. (decide) that each of them should rule in turn for a time. The orders of a father, for more, king, and, moreover, Sol, must be fulfilled.

Autumn 9. (do/not) like this sharing. He 10. (complain) that he was given no time.... He 11. (be) still tidying up the house, painting everything purple, in golden yellow tones and mid tones, and winter was already at his door. Then, autumn 12. (have) a tantrum and 13. (rip) the leaves off the trees, some still unpainted.... Autumn 14. (come) with tears in the eyes and winter15. in. (come)

45

#### Lesson13

#### The Past Continuous Tense

The Past Continuous (also called Past Progressive) is used to describe actions that began in the past and often continued for a short period of time after the action started.

**Examples:** 

Statement: You were tilling when she called.

Question: Were you tilling when she called?

Negative: You were not tilling when she called.

Form: Past tense of the verb 'to be' + the verb's present participle

(- ing word) (was/were + - ing word)

In the Simple Past, a specific time is used to show when an action began or finished. In the Past Continuous, a specific time only interrupts the action.



Activity 5: Put the verbs into the correct form (Past Progressive).

1. When I phoned my friends, they (play) \_\_\_\_\_ monopoly.

2. Yesterday at six I (prepare) \_\_\_\_\_ dinner.

- 3. The kids (play) \_\_\_\_\_\_ in the garden when it suddenly began to rain.
- 4. I (practise) \_\_\_\_\_\_ the guitar when he came home.
- 5. We (not / cycle) \_\_\_\_\_ all day.
- 6. While Aaron (work) \_\_\_\_\_ in his room, his friends (swim) \_\_\_\_\_ in the pool.

7. I tried to tell them the truth but they (listen/not)

- 8. What (you/do)\_\_\_\_\_\_yesterday?
- 9. Most of the time, we (sit) \_\_\_\_\_ in the park.



**Ethiopian Grade 6, English Student Book** 

#### **Review 1:**

#### Form:

#### The Simple Past is formed in the following ways:

i. For regular verbs, add -ed to the root form of the verb (or just -d if the root form already ends in an 'e':

Example: play - played; type - typed; listen - listened; push - pushed; love - loved

ii. For irregular verbs, there are various ways:

**A.**The Simple Past tense of some irregular verbs looks exactly like the root form: put - put; cut - cut; set - set;

cost - cost; hit – hit.

**B.** In other verbs, including the verb 'to be', the Simple Past forms follow shifts/changes of differing nature: see - saw; build - built; go - went; do - did; rise - rose; am/is/are - was/were.

#### Use:

#### **Use 1: Completed Action in the Past**

Use the Simple Past to express the idea that an action started and finished at a specific time in the past. Sometimes, the speaker may not actually mention the specific time, but they do have one specific time in mind.

#### **Example:**

Last year, my father produced rice.

We often use expressions with ago with the Past Simple:

I tilled the land a long time ago.

**Ethiopian Grade 6, English Student Book** 

#### **Unit 2| SEASONS AND HUMAN ACTIVITIES**

#### **Use 2: A Series of Completed Actions**

We use the Simple Past to list a series of completed actions in the past. These actions happen 1st, 2nd, 3rd, 4th, and so on. *Example:* 

I finished work, walked to the plot, and found a nice tomato to taste.

#### **Use 3: Duration in the Past**

The Simple Past can be used with a duration which starts and stops in the past. **Review 2: Use** 

The Past Continuous describes actions or events in a time before now, which began in the past and were still going on when another event occurred.

#### Use 1: Interrupted Action in the Past

Use the Past Continuous to indicate that a longer action in the past was interrupted by a shorter action in the Simple Past.

#### **Examples:**

Alemu was mowing the wheat crop the other day when a snake appeared. While we were having the picnic, it started to rain.

- A: What were you doing when you broke your leg?
- B: I was storing the cereals.

#### Use 2: Specific Time as an Interruption

In Use 1 described above, the Past Continuous is interrupted by a shorter action in the Simple Past. However, you can also use a specific time as an interruption. **Examples:** 

At midnight, we were still driving through the desert.

Yesterday at this time, I was sitting at my desk at work.

I started earlier; and at 6 PM, I was in the process of eating dinner.

#### **Use 3: Parallel Actions**

When you use the Past Continuous with two actions in the same sentence, it expresses the idea that both actions were happening at the same time. The actions are parallel.

#### **Examples:**

I was studying while he was making dinner.

They were eating dinner, discussing their plans, and having a good time.

#### Use 4: Repetition and Irritation with "Always"

The Past Continuous with words such as "always" or "constantly" expresses the idea that something irritating or shocking often happened in the past.

#### **Examples:**

She was always coming to class late.

He was constantly talking. He annoyed everyone.

#### **Compound adjectives**

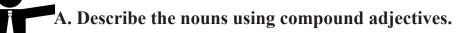
A compound word in the English language is formed from two or more words. Compound words can be closed (for example, 'seafood'), open (for example, 'water ice') or hyphenated (for example, 'first-class'). A compound adjective is an adjective that contains two or more words.

Here are some examples of the various combinations that we can make to come up with compound adjectives:

	Compound adjectives	Examples		
1	Number + Noun	A break that takes ten minutes is a		
1		ten-minute break		
2	Adjective + Noun	A bike ride over a long distance is a		
2		long distance bike ride.		
2	Adjective+Present Parti-	A person who works hard is a		
3	ciple	hard-working person.		

#### **Unit 2| SEASONS AND HUMAN ACTIVITIES**

4	Noun + Present Participle	An athlete who breaks records is a
		record-breaking athlete.
5	Noun+ Adjective	A room that is free from smoke is a
		smoke-free room.
6	Noun+ Past Participle	An engine cooled by water is a
		water-cooled engine.
7	Adjective+Past Participle	A man with a bad temper is a <b>bad-</b>
		tempered man.
8	Adverb+ Past Participle	A city that has a dense population is
		a <b>densely-populated</b> city.



A. Describe the nouns using com	pound adjectives.
A 1. a walk that takes ten minu	ites - <u>a ten-minute walk</u>
2. a boy who is five years of	ld
3. a report that is thirty pages long	
4. children who behave well	
5. a man who has short hair	
6. a lady with a kind heart	
7. a woman who has a strong will	
8. traffic that moves slowly	
9. a man who looks good	
10. a room that has bright lights	

P	<b>B.</b> Match the words together to form 12 compound adjectives.		
1.	. part	a. cold	
<b>2</b> .	. well	b. made	
3. middle	c	. fashioned	
4. English	d	. minute	
5. ice	e	e. speaking	
6. old	f	f. aged	
7. last	g	g. known	
<u>8. home</u>	<u>k</u>	1. time	
50	Ethiopian Grade 6,	English Student Book	



## C. Use the compound adjectives in Exercise B to complete the sentences.

1. There is nothing better than drinking an \_\_\_\_\_ beer on a hot summer day.

- 2. There are some traditional farmers left who still make cheese the \_\_\_\_\_\_ way.
- 3. Some \_\_\_\_\_\_ politicians are proposing reforms to the educational system.
- 4. A \_\_\_\_\_ person is between 45 and 65 years old.
- 5. I don't like \_\_\_\_\_\_ people who are intolerant of new ideas.
- 6. \_\_\_\_\_ jam is usually better than the kinds you buy in the shops.
- 7. Many students get a \_\_\_\_\_\_ job if they are not eligible for a loan.
- 8. A \_\_\_\_\_\_ goal by England put them through to the World Cup Final.



1. Describe yourself using compound adjectives. Does your partner

**D.** Now, work with a partner. Talk about the following things:

agree with you?

2. Use compound adjectives to describe someone in the class. Can your partner guess who it is?

3. Discuss which compound adjectives you would use to describe a good friend and a bad friend.

#### Lesson 14

#### **Modal Verbs of Possibility and Probability**

#### A. May, might, and could

#### Study the following examples:

In case you are sowing seeds without spacing, you may yield less.

Farmers **could** grow crops at times of no rain.

Do you think the farmers **might** produce more next year?

#### Form: may/might/ could + verb 1

They are used to show possibilities, such as producing less and more and growing crops.

#### **Unit 2| SEASONS AND HUMAN ACTIVITIES**

There is a small difference in the level of probability. **may** usually expresses a 50% possibility, while an action with **might** normally means a slightly lower possibility, e.g. 40%.

**May**, **might** and **could** convey the idea that a speaker is only 50% or less certain that something will happen.

#### B. Can, will, should

#### Study the following examples:

- Be careful because it <u>can be</u> quite dangerous driving on the streets in the rains.
- If the Almighty says it shall rain, then it shall rain with 100% certainty.
- If the weatherman says it <u>will rain, it will rain with about 90%</u> certainty. (He's only human.)
- The sun will rise tomorrow.
- If they take loans, they **should** buy fertilizers by the weekend.

Form: can/ will/ should + verb 1

#### Activity: It might rain tomorrow



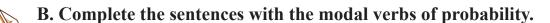
A. Match the modal verbs of probability with the correct day in the weather forecast (a----j), according to the probability percentage. More than one option may be possible.

1. will...... 2. shouldn't......3. will probably .... 4. probably won't.....

5. ma	y/might		6. won't 7 should		
This	a.	b .	с .	d.	е.
week	Monday	Tuesday	Wednesday	Thursday	Friday
Weather	<b>XXX</b>				*
Probability	100%	0 %	10%	50%	90%

#### SEASONS AND HUMAN ACTIVITIES | Unit 2

Next week	<b>f.</b> Monday	<b>g</b> . Tuesday	<b>h</b> . Wednesday	<b>i</b> . Thursday	<b>j.</b> Friday
Weather					*
Probability	0%	30%	100%	50%	70%



- 1. It\_\_\_\_\_(70%) be sunny next Friday.
- 2. It \_\_\_\_\_\_ (100%) be sunny on Monday.
- 3. It \_\_\_\_\_ (30%) be cloudy next Tuesday.
- 4. It \_\_\_\_\_ (50%) be cloudy on Thursday.
- 5. It \_\_\_\_\_\_ (90%) be sunny on Friday
- 6. It \_\_\_\_\_\_ (0%) rain next Monday.
- 7. It \_\_\_\_\_(10%) rain this Wednesday.
- 8. It \_\_\_\_\_\_ (50%) snow next Thursday.

C. Create your own weather forcast for this week by drawing pictures and writing the percentage probability for each type of weather. Then, write five sentences about the forecast using modal verbs of probability.

This week	1. Monday	2. Tuesday	3. Wednesday	4. Thursday	5. Friday
Weather					
Probability					
1					
2					
3					
4					
5					



D. In pairs take it in turns to choose a day from your forecast and read the weather type and percentage to your partner. Can they make an identical sentence to yours?

**Ethiopian Grade 6, English Student Book** 

53

## **Section VI: Writing**

#### Lesson 14

#### **Sentence writing: Simple sentences**

Refer to your answers from the listening and vocabulary exercises. Read also the information given in the table above on Seasonal Farming Activities throughout the year in Ethiopia (the SPEAKING Activity). Then, do the following:

Write simple sentences using the words you have learnt.

#### **Examples:**

In summer farmers grow crops.

In autumn farmers harvest crops.

#### Sentence Writing: Compound Sentences

#### **Examples:**

In summer farmers weed the crop fields **and** mow hay and bale it for animal feed.

Simple sentence 1: In summer farmers weed the crop fields.

Simple sentence 2: In summer farmers mow hay and bale it for animal feed.

In spring farmers wear lighter clothes, **but** in summer farmers stay indoors more and use firewood to keep themselves warm.

Simple sentence 1: In spring farmers wear lighter clothes.

**Simple sentence 2**: In summer farmers stay indoors more and use firewood to keep themselves warm.

When creating compound sentences, there are two punctuation rules to keep in mind:

1. Place a comma before the coordinating conjunction.

2. If you're not using a coordinating conjunction, place a semicolon between each simple sentence.



# Joining simple sentences to form compound sentences with coordinating conjunctions

Usually, simple sentences are joined with one of the seven coordinating conjunctions: for, and, nor, but, or, yet, and so.

The most common of these coordinating conjunctions are: and, but, and or.

#### Lesson 16

#### **Paragraph Writing**

Write a short descriptive paragraph using one of the seasons and human activities.

A. The paragraph must be developed based on the information given in the table. You write on one of the seasons, namely, summer, spring or fall/autumn along with their related activities/tasks.

B. Young family members help their parents in the various types of farming activities in the seasons. Choose one of the seasons and write a descriptive paragraph on how you help your parents in this regard with reference to the information given in the table.

C. You may not personally know or experience seasonal farming activities in the various places of Ethiopia. However, you do know what activities and tasks city dwellers are engaged in during those seasons outlined and described in the table. Write a descriptive paragraph based on the information in the table with reference to all of the seasons. Your paragraph should clearly show what activities you are engaged in during this Ethiopian season.

#### Assessment

#### 1. Speaking

Your teacher will show you a number of different pictures. Describe them as accurately as possible using appropriate action verbs, nouns, and adjectives.

#### 2. Reading

Your teacher will give out a passage to read about a farming activity in a certain season. Read the passage and answer the questions below.

**Ethiopian Grade 6, English Student Book** 

55

#### **Unit 2| SEASONS AND HUMAN ACTIVITIES**

Answer the following questions based on the information given in the reading text.

- 1. Outline crops in order of their importance in Ethiopia's agricultural economy.
- 2. Which is the main crop season in Ethiopia?
- 3. When does the autumn/spring (Belg) season receive rainfall?
- 4. When does the summer (Meher) season receive rainfall?
- 5. What season do the months February to June make up?
- 6. What season do the months June to October make up?

#### 3. Writing

Write some sentences (simple and compound) about your favourite season. Why is it your favourite season? What do you wear? What can you do? What is the weather like?

#### **Example sentences:**

Trees are green. (simple sentence)

Grasses are green. (simple sentence)

Trees and grasses are green. (compound sentence)



# **TRAFFIC POLICE OFFICERS**

#### **Learning outcomes:**

#### At the end of this unit, learners will be able to:

- identify and extract the main ideas and details from the reading and listening texts.
- tell the meaning of a word as it is used in the reading and listening texts.
- produce a written response based on the information in the reading and listening texts.
- describe / explain phenomenon /events using specific textual information, examples and facts.
- write their own sentences using new words learnt from the listening and the reading texts.
- develop a descriptive and expository paragraph on the phenomenon of traffic policing and rules / laws.
- use correct simple future, going to and present continuous forms to depict the function of intention and plan.
- distinguish and use modal auxiliaries can/could; may/might, should/ ought to in accurate ways and appropriate context..
- describe people's appearance and clothes(uniform)
- give oral orders, instructions, advice and warning.
- use new vocabulary in sentences of their own.
- define words related to traffic policing and
- express themselves fluently and with acceptable accuracy.

#### **Unit 3 | TRAFFIC POLICE OFFICERS**

## **Section I: Listening**

#### Lesson 1

**Pre-listening Activity** 

#### 1. Basic vocabulary



A. What is the meaning of the words given below? You can use an English-English dictionary:

A.

B.

C.

D.

- traffic (n.)
- monitor

#### B. Match the pictures with the words listed below:

1. uniform (n.)
-----------------

- 2. vest (n.)
- 3. colleague (n.)
- 4. pedestrian/s

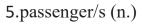













58



E.



#### 2. Brainstorming questions

1. Have you ever seen traffic officers/traffic police men/traffic police women? Where? When?



2. What are the policemen/policewomen wearing in your area?



3. What is the police officer doing in the picture, above and below?



[Source: https://www.google.com/url?sa=i&url=https%3A%2F%2Faddisfortune.net%2Farticles%2Faddis-abeba-to-get-new-traffic-lights%2F&psig ]

**Ethiopian Grade 6, English Student Book** 

59

#### **Unit 3| TRAFFIC POLICE OFFICERS**

#### While-listening Activity



Listen to the text read by your teacher and answer the questions.

#### Write in full sentences:

1. What's her name?	
2. Where does she work?	
3. How old is the female traffic officer?	
4. What is her customary time of waking up	from bed?
A. one o'clock B. twelve o'clock	C. Not stated
5. Which of the following does not include the work?	ne traffic police officers' duties at
A. patrolling	C. monitoring road users
B. controlling thieves and alcohol addicts	D. checking permits and documents
6. Does she have a gun?	
7. What time does she go home?	

8. Who does she talk to at home?\_\_\_\_\_

#### 9. Listen to the text again and write True or False in your exercise book.

- A. The female traffic police lives alone.
- B. The female traffic police prepares her own food and drink.

C. She uses service transport/bus by the government to and from her place of work.

D. She usually has night time duties

E. Traffic officers do not usually direct pedestrian foot traffic, have the responsibility of the crossing guard and control crowds during emergencies.

#### Lesson 2

A

#### VOCABULARY

# **B**A. The following words under Column 'A' are taken from the listening text. Find their contextual meanings from Column 'B'.

	Column A	_ Column B
1	negligent / negli-	A. failure to take proper care over something
	gence	
2	a speed limit	B. The maximum speed you should not exceed.
3	encounter	C. unexpectedly meet or be faced with
4	reflector	D. a piece of reflective material /an object that reflects
		light and shines when light shines onto it
5	get up	E. wake up
6	puts on	F. wears
7	patrol	G. keep watch over (an area) by regularly walking or
		travelling around it.
8	vehicle	H. a thing used for transporting people or goods on land,
		e.g. a car, truck, or cart



# **B.** Fill in the blank spaces provided with words given in the box below.

vest	sleeve	encounter	put on
speed limits	negligent	intoxicated	emergency
crowds	passengers	pedestrians	gets up
reflector	patrol	vehicle/s	traffic
1. He never before eight.			
2. I need tosome clothes.			
3. He brushed away the tears with his			

4. We had a frighteningly close \_\_\_\_\_

with a drunk driver.

**Ethiopian Grade 6, English Student Book** 

#### **Unit 3| TRAFFIC POLICE OFFICERS**

5. Respect the	not to be a cause for accident and punished.
6. The court found traffic p	police
7. He was	with too much alcohol.
8. It is illegal to use the fire	e alarm except in case of
9	of people began making their way to the station.
10. Two other	in the car suffered serious injuries.
11. There are so many	in Addis Ababa.
12. He removed the	and placed it neatly beside the jacket.
13. Frehiwot usually goes o vest on her dark blue jacket	ut to work with her lemon green or her sky blue shirt.
14. Police officers	the main streets in Addis Ababa.
15. Road	include cars, buses, and trucks.

#### **Post-listening Activity**

#### Get into groups of six and discuss the following questions.

1. Do you know a female traffic officer? / Have you ever seen a female traffic officer? When? Where?

2. Do you know any female officer or professional from any sector, such as Health,

Engineering, Science, and Defence Force (military)?

3. Write briefly about her: her name, profession, education background, place of birth. You shall talk to your group members. The teacher may also ask you to talk to the Whole class.

## **Section II: Reading**

#### Lesson 3

#### **Pre-reading Activity**



Answer the following questions in pairs.

1. What are the duties of traffic officers?

2. What do you expect to read about? Choose from the given

alternatives:

- A. The lives of traffic officers in general
- B. The life of individual traffic officers
- C. The duties of traffic officers

#### Read the text below to check whether your guess was right. While-reading Activity

#### Read the passage and answer the questions following.

#### The Role of a Traffic Officer

1. Traffic Officers, policemen and police women, are employed individuals who conduct general operations on roads throughout cities and towns. The traffic police is a very well-known figure in towns and cities. Traffic policemen/policewomen are types of police officers who work on the roads, maintaining the traffic in order.

2. Traffic Police officers help keep people safe when travelling by any means, such as walking, riding and driving. Some police officers patrol in cars or on motorcycles. They also walk in pairs to monitor road users: pedestrians, motorists, cyclists and drivers. They put on a special type of uniform. In many countries, they use bicycles, especially in parks; others use boats; some even ride horses! They work with instruments, tools or materials namely speed-measuring apparatus, alcohol test apparatus, measuring tapes, mass-measuring apparatus, summons books, infringement notices etc.

3. A traffic policeman/police woman is typically responsible for keeping an eye out for speeding drivers, as well as ones who are disobeying traffic rules in general. A traffic policeman / policewoman is also summoned in the event of an emergency when a traffic light goes out and the traffic needs to be regulated manually.

**Ethiopian Grade 6, English Student Book** 

#### **Unit 3 | TRAFFIC POLICE OFFICERS**

Traffic Officer's enforce the rules of the road and signs. They ensure that all road users including pedestrians use our roads in an orderly and safe manner. The main purpose of traffic officers is to ensure the safe and free flow of traffic to prevent road crashes and deaths on our roads.

4. Traffic Officers play a vital role in keeping the roads safe. They serve by dealing with general road and traffic tasks. Traffic officers perform a lot of duties on roads in Ethiopia that would previously be carried out by police. These include closing roads, stopping traffic, authorizing relaxations of highway regulations and managing traffic. They perform an absolutely vital role in cities - the roads are a better place with them. Traffic officers tend to patrol in pairs, and drive/ride high-visibility motor bikes to make sure that the road is safer. They use a whistle to draw the attention of the drivers and passers-by. If any driver goes against the rules, he/she blows his/her whistle and stops him. He/She then challenges him accordingly. As soon as he/she raises his/her hand across a road, all the vehicles passing along that road stop at once and the passers-by are allowed to cross the road safely. Next, he/she extends his/ her hand in another direction and the traffic on that road comes to standstill and the stopped traffic on the previous road starts moving on. This goes on for the whole day.

5. A good traffic policeman/policewoman must be well aware of all laws and regulations related to vehicle traffic, and stay observant and alert for anyone breaking the law. Additionally, traffic policemen usually need to be excellent drivers as well, in order to be able to detain suspects in cases where they need to be chased in a vehicle.

6. To conclude, traffic police officers perform vital roles in keeping roads and streets safe through watching for troubles of various kinds, directing traffic, and finding out how an accident happened. They make sure people obey traffic laws. The duty of the traffic police officer is very hard because he/she has to stand under the scorching sun or in heavy rain for hours.

#### While-reading Activity



## A. Answer the following questions based on the respective instructions.

- 1. Which of the paragraphs answer the following questions?
- i. What are traffic officers? A. Paragraph 3 B. Paragraph 2 C. Paragraph 1
- ii. What do traffic officers do? A. Paragraphs 2, 3, and 4 B. Paragraph 1
  - C. Paragraph 2
- iii. What must traffic officers know?
  - A. Paragraph 6 B. Paragraph 5 C. Paragraph 4
- 2. Why do traffic officers use a whistle?

3. What do traffic officers mainly intend to do?

- 4. These ... (Paragraph 4) refers to:
- 5. This ... (Paragraph 4) refers to: \_\_\_\_\_
- 6. They ... (Paragraph 2) refers to:



**B.** Decide whether the following statements are True or False based on the information in the passage. Write the answers in your exercise book.

1. Traffic officers put on ordinary clothes at work.

2. Traffic officers should be well aware of all laws and regulations related to vehicle traffic.

- 3. Traffic officers must be excellent drivers.
- 4. Traffic officers are well known in rural areas.

#### **Unit 3 | TRAFFIC POLICE OFFICERS**

#### Lesson 4

#### **Post-reading Activity**



# Answer the following questions in writing. Then, discuss your answers in groups of four.

1. Do you remember personally committing any traffic offences as a pedestrian to and

From school or any other place? Which traffic rule/law did you violate? Why did you Violate it? (e.g. playing on roads or streets, crossing a street where it is not allowed (zebra crossing). What did the traffic officer do then? Write your answers in your exercise book. Then, discuss them in groups.

- 2. What is the benefit of student-traffic policing or voluntary traffic policing?
- 3. There are many things we can do to save lives and prevent property damage caused by traffic accidents. Mention some of them.

#### Talk about the following things.

According to the Ethiopian road crash statistics, in April 2017, more than 235 people lost their lives. According to a report by World Health Organization (WHO), Ethiopia is considered one of the worst countries in the world where road traffic accident kills and injures a large number of road users. Every year, nearly 2000 people die due to road traffic accidents where 48% are pedestrians, 45% passengers and 7% drivers, and over 400 to 500 million *birr* is lost yearly, as a result. Generally, road traffic accidents are unintended, non-communicable and preventable and common risks. They can happen to almost anyone at any time or place. This is the reason why traffic police officers are necessary as they prevent loss of lives and property. You also play a role. Do you feel safe when in walking in the streets? What are the main causes of traffic accidents in your area? Can the things listed below improve safety?

- stricter traffic laws
- harsher fines for speeding and drunk driving
- speed bumps/breakers
- traffic cameras

What else can we do to limit the number of accidents? Discuss in small groups.



## Section III: Vocabulary

#### Lesson 5

#### Word/Vocabulary study

#### A. Study the vocabulary listed below and practise using them.

1. park (n.)	Page Page Page Page Page Page Page Page
2. ride (v.)	
3. traffic (n.)	
4. manual/manually	
(adj./adv.)	<<<<<>><<<<<>><<<<<>><<<<<>><<<<<>><<<<<
5. traffic signs (n.)	(3) (3)
	<b>30</b>
6. temporary signs	
and cones	STOP OF HAVE OF FROM SOUNDERS
	ULTION OVERTIAND NO PARKING NO STANDARD NO
	Image: All Low of the sectors     Image: All the sectors     Image: All the sectors     Image: All the sectors       Image: All the sectors     Image: All the sectors     Image: All the sectors     Image: All the sectors

Ethiopian Grade 6, English Student Book

#### **Unit 3 | TRAFFIC POLICE OFFICERS**



B. Work in pairs: A partner covers a word with his/her palm and asks his/her

partner to tell him/her the definition of the word. Use the pictures to assist you to recall the word or its meaning.

I. Match the definitions under Column B with the words/phrases under Column A.

Column A	Column B		
1. keep an eye out	A. laws which regulate vehicles and other traffic		
for	including pedestrians, animals, and other conveyances		
2. goes out	B. deliberately not obey a rule		
3. traffic laws	C. carry out (a command or instruction); behave in		
	accordance with laws, rules, regulations, etc.		
4. disobey	D. power cut; no electric power		
5. obey	E. to look for something/try to find it while you do		
	something else		
6. call out	F. quick to notice things		
7. suspect (n.)	G. intellectually active; quick to notice and respond		
	to potential danger or problem		
8. detain	H. fail to observe (a law, regulation or agreement)		
9. break (the law)	I. keep someone in official custody		
10. alert	J. a person suspected of a crime or offence		
11. observant	K. cry out to (someone) in order to summon them or		
	attract their attention; telephone		

#### II. Use the words/phrases given in the box below to make the sentences (1-16) complete.

disobey	traffic laws	obey	traffic signs
break law	observant	manual	traffic
rides	park	detained	suspects
goes out	keep an eye out for	called out	alert

1. If you continue to \_\_\_\_\_\_ the rules, you will be punished.

2. He is pursued again by the police for violating \_\_\_\_\_

3. Traffic officers expect road users to them without question.



#### **TRAFFIC POLICE OFFICERS | Unit 3**

4. He has always been so \_\_\_\_\_\_ and in control as a traffic officer.

5. I think when someone \_\_\_\_\_\_ the traffic \_\_\_\_\_\_, he should be punished.

6. Traffic officers should be \_\_\_\_\_\_ to ensure that unusual driver behaviours do not interfere with their professional lives.

7. \_\_\_\_\_ labour has become unpopular with young people.

8. The police officer directed \_\_\_\_\_\_ at the crash scene.

9. He \_\_\_\_\_\_ his motor cycle to work every day.

10. The\_\_\_\_\_ was filled with people who often picnic there.

11. People can be \_\_\_\_\_\_ at police stations.

12. So far, the police do not have any \_\_\_\_\_; nor do they have any witnesses.

13. The \_\_\_\_\_\_ on motorways are particularly clear and well lit at night.

14. If the electricity \_\_\_\_\_\_ in the city, traffic lights won't work.

15. Police have asked residents to \_\_\_\_\_\_ anything suspicious.

16. I \_\_\_\_\_ in a loud voice but there was no reply.

### **Section IV: Grammar**

#### Lesson 6

#### Simple Future: Will/Shall, Going to, the Present Continuous Read the following notes and do the activities that follow.

We have more than one way of talking about the future in English. We can use 'will + base verb', 'be going to + base verb', or 'be + -ing verb' (the Present Progressive form).

#### A. Will/Shall

Examples:

The traffic police **will train** the students.

Car drivers will be responsible to ensure that pedestrians are safe.

#### **Unit 3| TRAFFIC POLICE OFFICERS**

	Singular	Plural
First person	I shall	We shall
Second person	You will	You will
Third person	He/She/It will	They will

#### Form: will/shall + base verb (verb-1)

#### B. Going to...

#### **Examples:**

I am going to join the traffic police force next month.

The traffic police is going to revise some of its rules.

This form is used when plans have already been made in advance.

```
Form: be going to + base Verb(verb-1)
```

#### **C. The Present Continuous**

The Present Progressive can also be used to indicate a future time.

Examples:

My classmate is going to Bahir Dar in November.

We're planning to discuss these traffic rules in the next meeting.

My training in how to drive a car is starting tomorrow.

Form: Be + -ing Verb (Present Progressive)

The form of the 'be' verb (*am, are, is*) depends on the person and number of the subject.

#### Activity



A. Interview each other about your future goals and plans. Make sure you use 'be

going to + base verb' and/or the 'be + -ing verb'.

Example: i. What are you going to do this Saturday?

- ii. I am going to study mathematics and science for the model exam.
  - i. Are you studying mathematics this Saturday?
  - ii. Yes, I am. You can join me if you like to study with me, Abel.



#### B. Work in groups of three or four. Travel Plans

Assume that you are going to have a trip. Plan where to go, how

long to stay,

what you'll carry with you, what you will do, etc. When you are planning, use

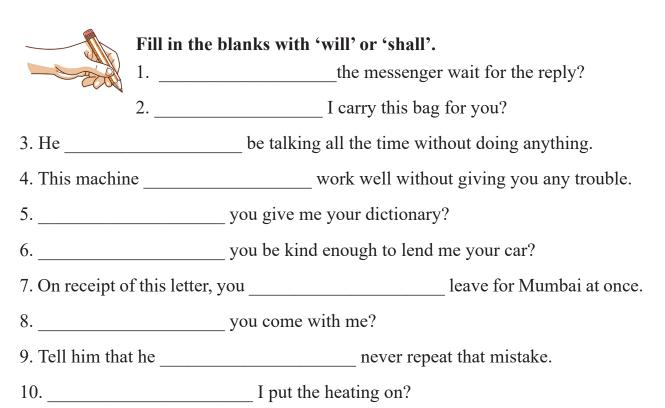
'will + base verb'.

Later, when you report your trip to the class, you can use 'be going to + base verb' or 'be + ing verb' to describe the plans you've already made.

**Example:** I am going to visit Sof Umar cave in October.

Ujulu is buying a shoulder bag on Saturday.

#### Activity: 'will' or 'shall'



71

#### **Unit 3 | TRAFFIC POLICE OFFICERS**

#### Lesson 7

#### **Modal Auxiliaries**

Study the following note about modal auxiliaries and answer the questions that follow.

#### A. Can /Could

What are the things police officers can and cannot do?

Form: Can/could + base Verb (verb-1)

#### Use

The modal auxiliary 'can' is used in English to describe or show being able to, being able to do something, being allowed to do something (permission), or to express

possibility.

#### Can: To be able to

Can you drive? Yes, I can drive.

Can you read that traffic sign from this distance?

#### ii. Can: To be able to do something

Can you understand what the traffic officer is trying to say?

A police officer can punish you for not coming to a complete stop at a stop sign or at a red light.

#### iii. Can: To be allowed to/Permission

Can I use your car, Mihretu?

You can use my car if you like.

You can park over there.

#### iv. Can: to express possibility

Traffic noise can be quite a problem when you're working in the roads/streets.

You can do many car maintenance tasks on your own.

Tailgating is one of those traffic rules that can be easily forgotten when you're in a hurry.

It can be tempting to take a short cut through a parking lot to avoid a busy intersection.

#### **Prohibition**

We use **can't** and **mustn't** to show that something is prohibited – it is not allowed.

72

#### can't

We use **can't** to talk about something that is against the rules, particularly when we didn>t make the rules.

What does this sign say? Oh, we <u>can't</u> park here.

You <u>can't</u> stop here. They're really strict about it.

You <u>cannot</u> leave your bike there.

#### Could

Use

The modal auxiliary *could* is used to show possibility/impossibility and ask permission.

#### Possibility and impossibility

We use *could* to show that something is possible, but not certain:

They could come by car. (= Maybe they will come by car.)

They could be at home. (= Maybe they are at home.)

#### Permission

We also use *could* to ask for permission (but not to give it). *could* is more formal and polite than *can*:

Could I ask a question, please?

Could I ask you something?

#### B. May and Might

*'may'* and *'might'* are modal verbs that can have a similar meaning. They can be used to describe two ideas:

#### a. Possibility in the Present

We can use both *may* and *might* to express a possibility or make a prediction. For example:

If you drive without a license or permit, police may detain your vehicle.

Form: may/might + Base Verb

Police may also detain your vehicle if it is not registered.

There is a small difference in the level of probability. *may* usually expresses a 50% possibility, while an action with *might* normally means a slightly lower possibility, e.g. 40%.

#### **Unit 3 | TRAFFIC POLICE OFFICERS**

#### **Possibility in the Past**

We can also use *may* and *might* to express possibility in the past. In this case we use 'have + past participle of the verb'. For example:

Where's my wallet? - You might have left it in your jacket. Halgeyo is late. He may have missed his bus.

#### Permission: To ask for permission in a formal way

#### May

*may* is the most formal way to ask for and give permission.

May I see your license, please?

#### To give permission in a formal way:

You may go now.

You may come at eleven if you wish.

#### To say that someone has permission in a formal way:

Students may travel for free.

These pages may be photocopied for classroom use.

#### Activity: can-can't; could-couldn't

	Fill in the blanks below to complete the sentences.
	1. I go to the school last night because I was
	sick.
2. A:	Niana cook Indian food?
B: Yes, she _	·
3. My sister	drive a car last year, but now she
4. They	go to school yesterday because there was security
problem.	
5. A:	you read when you were four years old?
B: Yes, I	·
6. Obang	ride a bicycle. He rides it to school every day.
7. I'm very tire	d, so I go out to the park to play.
8. A:	you see the moon last night?
B: No, I	
9. When	I talk to you about the traffic police officer's report?
76	Ethiopian Grade 6. English Student Book

#### **TRAFFIC POLICE OFFICERS | Unit 3**

- 10. Most dinosaurs walked on land, but some \_\_\_\_\_\_ fly or even swim.
- 11. Excuse me, I \_\_\_\_\_\_ hear you right now. The music is too loud.
- 12. I \_\_\_\_\_\_ drive a truck when I was only sixteen years old.
- 13. Dawit hit the tree because he \_\_\_\_\_\_ stop his car.
- 14. How many sandwiches \_\_\_\_\_\_you eat at one time?
- 15. I \_\_\_\_\_\_ read without my reading glasses. Where are they?

#### Lesson 8

#### Activity: May and Might



Fill in the blanks below to complete the sentences with *may* or *might*.

1. \_\_\_\_\_ I have a drink?

- 2. She asked if she \_\_\_\_\_ have a drink.
- 3. He \_\_\_\_\_\_ have arrived yesterday.
- 4. Can I play now, mum?
- No, you \_\_\_\_\_\_finish your work.
- 5. I was afraid that I \_\_\_\_\_ be late.
- 6. You \_\_\_\_\_ have gone with them.
- 7. You \_\_\_\_\_\_ shout in class!
- 8. I love you, dad. You \_\_\_\_\_\_ be the best father in the world.

#### C. Should /Ought to

should and ought to can be used interchangeably to express necessity.

#### To discuss things that are ideal:

The Government ought to make better traffic rules.

#### To express duty or rightness, in case of judging a person's actions:

She ought to follow traffic rules.

We should follow the traffic rules.

#### To indicate prohibition:

We should avoid going out at this time. There is heavy traffic due to the rush hour.

#### **Unit 3 | TRAFFIC POLICE OFFICERS**

#### To express/give advice or opinion:

*ought to* or *should* is used to give advice or opinion and one can choose to follow or ignore it, whereas *ought to* is used when the advice has to be followed. While *should* and *ought* to are used interchangeably, *ought* to is a stronger word, compared to *should*, and is more appropriate to use while talking about rules, regulations, and laws.

Examples:

You ought to follow the traffic rules.

You ought to be at work on time.

Form: *should/ought to* + Base Verb (Verb-1)

#### D. must

The modal auxiliary '*must*' is used:

#### **1.** To express obligation or duty

This also refers to laws and regulations.

I must memorize all of these rules about traffic.

You must wear a seatbelt at all times.

People must not park their vehicles anywhere on the roadside.

You must stop when the traffic lights turn red.

You must drive on the right side of the road in Ethiopia.

#### 2. To emphasize the necessity of something or express compulsion

You must not drive if you are drunk; it's dangerous.

We must have a special permit to camp in the National Park.

You must drive carefully.

We must slow down while driving in front of a school.

#### 3. To indicate an absolutely necessary situation

must - is the strongest of all the modal auxiliaries (should, can, ought to, may)
and indicates the 'need of the hour'.

#### Examples:

You must stop when the traffic lights turn red.

Form: *must* + Base Verb (verb-1)

You must follow the traffic rules carefully to cross the street.

#### Activity: should, ought to, shouldn't

#### I. Choose the correct word.



1. You should/shouldn't try and get enough.

- 2. You should/shouldn't worry. It isn't good for you.
- 3. You ought to/shouldn't keep your friends waiting when you meet each other.
- 4. You ought to/shouldn't concentrate on what you're doing.
- 5. You should/shouldn't drink plenty of water.
- 6. You ought to /shouldn't talk to your mother respectfully. You should apologize.

#### II. Match the questions (a- f) below with the sentences (1-6) in I

- a. I get very thirsty when I'm in the gym. What should I do?
- b. I shouted at my mother today and now I'm sorry. What should I do?
- c. I keep on making mistakes with my homework. What should I do?
- d. I'm always tired and sometimes I fall asleep in school. What should I do?
- e. My friends are angry because I'm often late. What should I do?

f. I've got an important exam but I feel very nervous. What should I do?

III. Complete the short dialogue with the words below. Use each word only once.

ought to should shouldn't

Ledamo: Hi, Dina! What's wrong?

**Dina:** I'm being bullied at school. What (1) \_\_\_\_\_ I do?

Ledamo: You (2) \_\_\_\_\_\_ go and tell a teacher.

Dina: But what if the boy finds out?

Ledamo: You (3) \_\_\_\_\_\_ worry about that. You need to say something or he might not stop.

Ethiopian Grade 6, English Student Book

77

#### Lesson 9

#### **Activity: The Realms of Possibility**

I. Individual work: Read through the table and give your own answers to each question.

	Will	May/might	May/might	Won't
			not	
A. In the next twelve hours, do you				
think you will:				
go shopping?				
help your parents?				
do your homework?				
B. In the next twelve days, do you				
think you will:				
go to a restaurant?				
study for a test?				
cook a meal for your family?				
C. In the next twelve months, do				
you think you will:				
get a new teacher?				
D. In the next twelve years, do you				
think you will:				
win the lottery?				
appear on TV or in a newspaper?				

II. Pair work: Compare your answer with a partner's. Give reasons briefly. Is your answer and reasoning the same as/ similar to your partner's?

**Activity: Mixed practice - Driving rules (modal verbs)** 

Activity: Modal auxiliaries and traffic signs

Choose the correct modal auxiliary.

1. If you drive a car, you \_\_\_\_\_ have a driving license.

a. should b. must c. can

2. You \_\_\_\_\_ drink a lot and drive.

b. mustn't c. don't have to



a. shouldn't

3. When you are	e in a car, you	u wear a seatbelt.
a. should	b. must	c. may
4. When driving	g a car, you _	listen to the radio.
a. should	b. must	c. can
5. You to j	pay road tax i	f you own a car.
a. should	b. must	c. have
6. You sto	p at a red traf	fic light.
a. should	b. must	c. have
7. When you ric	le a motorbik	e, you wear a helmet.
a. should	b. must	c. have
8. You sm	oke while yo	u are driving.
a. should	b. must	c. can
9. If you own a	car, you	have insurance.
a. should	b. must	c. can
10. You ex	ceed the spe	ed limit.

a. shouldn't b. mustn't c. don't have to

**79** 

#### Lesson 10

#### Activity: Modal auxiliaries and traffic signs



Find the traffic signs (from the diagram) and write their number to the descriptions. Complete the sentences with an appropriate modal from the list in the box below.



	should	shouldn't	might	mightn't	
	may	may not	must	mustn't	
	can can't	have to	don't have to	will	won't
<b>١</b> <i>٢</i> '	1 1	1 37	1	1	

- 1. Major road ahead. You \_\_\_\_\_\_slow down.
- You \_\_\_\_\_\_ to be very careful; there is a school close by. There \_\_\_\_\_ be children on or near the road.
- 3. No entry. You \_\_\_\_\_\_enter this road.
- 4. This road has a dead end; you \_\_\_\_\_\_ go through it.
- 5. Compulsory left turn. You \_\_\_\_\_\_ follow the arrow and turn left. You mustn't go straight.
- 6. There is a height limit. There \_\_\_\_\_ be an overpass ahead. If you have a vehicle with a height less than 3.5 m., you can go on. If not, you \_\_\_\_\_ use another way to continue your journey.
- 7. Cyclists \_\_\_\_\_\_ use this road.
- 8. There is a gas station nearby. If you are running out of petrol, you fill the petrol tank of your car.
- 9. You \_\_\_\_\_\_ go very fast as you are approaching a roundabout.
  - 80

#### **TRAFFIC POLICE OFFICERS | Unit 3**

10.Do you need a telephone? You \_\_\_\_\_\_ find one here.

11.You \_\_\_\_\_ be pretty sure that there \_\_\_\_\_ be nobody

walking here, as pedestrians \_\_\_\_\_ be on this road.

- 12.No parking. You \_\_\_\_\_\_\_ stop and leave your car here for not more than five minutes.
- 13. You \_\_\_\_\_\_ be careful. Pedestrians \_\_\_\_\_\_ be crossing.

14. There is a speed limit . You \_\_\_\_\_ do more than 50 km/h.

15. You \_\_\_\_\_\_ go ahead or you may turn to the right, but you \_\_\_\_\_\_ turn to the left.

### **Section V: Speaking**

#### Lesson 11

#### Description: Describing people (appearance and clothing) a. Appearance: Height, body build, age

When describing people, we use the verb 'to be' to describe height, body build, and age.

**Examples:** I am tall and slim. He/She is tall and slim.

He/She is overweight.

The traffic officer with the motorbike is tall and fat. (see p.74)

The other traffic officer on duty is slim.

The female traffic officer on duty is tall and slim. (see p.74)

You are old and short. She is old and short.

They are young. She is young. You are young.



Activity A. Write short descriptions of the people (police officers) in the pictures found in the brainstorming section above (p. 74) using the verb 'to be' and the adjectives in the box below.

tall, short, overweight, slim or skinny, fat, obese, old, young, middle-aged, well-built, medium-height, plump, chubby, lean, muscular, good-looking, strong

Then, work in pairs. Each one of you ought to orally describe the traffic police officers.

81

#### **Facial features**

The verbs 'have' and 'has' are used to describe hair colour, hair length, and facial features.

Facial features are eyes, eye brows, nose, mouth, lips, ears, chin, beard, moustache, skin colour /tone/ (white, pale (bloodless), brown, dark, fair, black, light skin, chocolate, light brown, dark brown, etc.).

#### **Examples:**

She has long brown hair. He has short hair. He has well-cut/trimmed hair.

She has wavy hair. She has straight hair.

She has big blue eyes.

She has a small nose.

She has a wide mouth and big red lips.

#### Lesson 12

5	
T	<b>~</b>
	<b>~</b> —
	<b>~</b> —
t	

**Activity B:** List names of items of clothing In pairs, take turns and describe the people, the traffic police officers, from the brainstorming section above.

#### Clothes

The verb 'wear' is used to talk about the clothes someone has on.

Present Simple	Past Simple	<b>Present Continuous</b>
'wear'	'wore'	'am/is wearing'
Example:	Example:	Example:
She <b>wears</b> a uniform when	I wore a T-shirt and	He <b>is wearing</b> a shirt
going to school/work.	jeans	and tie.
	yesterday.	

List names of items of clothing you know. Write out all items of clothing including names of school uniform/traffic police uniform items. Write your answers in the spaces below. Examples are given below:

T-shirt dress sweater shirt \_\_\_\_\_

Work in pairs to improve your list of items of clothing. Be ready to share your list with the whole class.

#### Activity C: Description of appearance and clothing

In pairs/threes, describe the traffic police officers from the brainstorming

Section above. Talk about what they look like and what they are wearing.

#### Lesson 13

Asking for and Giving Directions in the Street



**Imperative form**: You should use the imperative form when providing directions. The imperative form comprises only the verb without any subject, and it tells someone directly what to do

**Practice Dialogue: Directions to the Ethiopian National Museum** 

(On the street)

Tourist: Excuse me, can you help me? I>m lost!

**Person:** Certainly, where would you like to go?

**Tourist:** I>d like to go to the Ethiopian National Museum, but I can't find it. Is it far?

**Person:** No, not really. It is about a five-minute walk.

Tourist: Maybe I should call a taxi.

Person: No, it's very easy. Really. (pointing) I can give you directions.

Tourist: Thank you. That's very kind of you.

Person: Not at all. Now, go along this street to the traffic lights. There is St.

Mary's church on the left. Do you see them?

**Tourist:** Yes, I can see them.

**Person:** Right, at the traffic lights, cross, go straight, and turn left into the premises of the National Museum.

**Tourist:** The premises of the Museum.

**Person:** Right. Go straight. Take the first turn on your left, and enter the Museum.

Tourist: Great. Thanks again for your help.

**Person:** Not at all.

#### Activity: Basic language study and practice

#### A. Study the language in the box below. Learn by heart - memorize!

Giving directions	Asking for directions
Go straight ahead.	"Excuse me. Can you help me? I'm lost!
Turn back./Go back.	"Excuse me. How do I get to the National
	Museum, please?"
Turn left/right Take a	right/Take a left on "Excuse me. Where's the nearest
	(post office), please?"
It's on your left/right.	
Go along	"Excuse me. I'm looking for the
	number 6 bus stop."
Don't turn there.	
Go down	How can I get to?
Walk down	Where is the?
Cross	How far is the from the?
Take the first/second roa	d on the left/right. Could you tell me how to get to?
It's on the left/right.	How do I find?
Go past	Could you direct me to?
Follow	Excuse me, do you know where the is?
The easiest way is to	How do I go/get to?
The best way is to	How can I get to? Where is the ?
It's on the corner/at the c	corner ofand,
you turn right/left.	
It's in the middle of the b	block.
It's the second building of	on the left/your right.
Continue in the same dir	ection until (you get to) the stop sign.
At the intersection (traffi	c lights), turn right/left.



**B.** Pair work: Practice asking for and giving directions orally. Then, write down an appropriate conversation.

Example:

Question: Excuse me. Are the cinema halls near here?

Answer: Yes, just turn right at the end of the block.

#### Lesson 14



**Activity:** Role-play: Asking for and Giving Directions (using a map)

A. Review different ways of asking for and giving directions (individual work).

**B.** Pair work: Use the map given below to practice asking for and giving directions.

Role play with a partner and follow the two examples below.

In each example, Student 1 begins by stating where the directions will start from.

Then, Student 1 asks how to get to a certain place. Student 2 responds by giving

the directions orally.

Example 1:

Student 1: I am at the Post Office. How do I get to the gym?

Student 2: First, you go down...etc.

Example 2:

Student 1: What are the directions to the Bakery, please?

**Student 2:** You go down the main road from the junction (square). Then, turn right after about 10 minutes' walk.

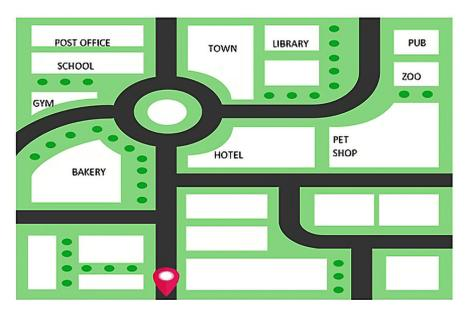
Thank your partner for the directions.

Study the map below carefully. Think of the phrases and prepositions used to give and ask for directions. Pay attention to locations of the various places in the map.

Ask your partner for directions to:

1. the Bakery	4. the school
2. the Post Office	5. the gym
3. the library	6. the hotel

Your partner shall mark the location of each place on the map as you give the directions.



Have you been able to make the locations correctly? Have you used the useful language correctly and flexibly?

#### Giving Advice or Suggestion: should

# Read the instructions to be followed by pedestrians and the basic traffic rules in Tables B and C.

You see that the imperative form is used. The imperative form uses the infinitive or root form of the verb (Verb-1) without 'to'. Table A gives you an example of infinitives:

Verb-1	Verb-2	Verb-3
follow	followed	followed
obey	obeyed	obeyed

Table A.

The imperative form tells someone directly what to do.





I. Study the instructions in B and the basic traffic rules in C by heart. Then, work in pairs. Ask one another the instructions and the basic ruB. Instructions to be followed by pedestrians

Follow the rules of the road.

Obey signs and signals.

Walk on sidewalks whenever they are available. If there is no sidewalk, walk facing traffic and as far from traffic as possible.

Whenever possible, cross streets at crosswalks or intersections, where drivers expect pedestrians. Look for cars in all directions, including those turning left or right.

If a crosswalk or intersection is not available, locate a well-lit area where you have the best view of traffic. Wait for a gap in traffic that allows enough time to cross safely; continue watching for traffic as you cross.

#### C. Basic Traffic Rules

- Never drink and drive.
- Always wear seatbelt.
- Keep a safe distance from the vehicle ahead.
- Always avoid distractions.
- Never break red signals.
- Always drive within speed limit.
- Avoid the drowsiness while driving.
- Watch out for drivers on the road.

II. Individual work: Read the following ways of asking for and giving advice slowly. Learn by heart – memorize!

Study the language of asking for advice in the box below. D. Asking for advice

What do you think I should do?

What should I do?

What do you suggest?

What do you advise me to do?

What ought I to do?

Do you think that I should...?

#### **Unit 3 | TRAFFIC POLICE OFFICERS**

#### E. Ways of giving advice

You had better/ You'd better.....

You should...

You ought to.....

I suggest....

Giving orders and instructions; giving advice/warning

**III. Small-group work** 

Work in small groups (3-4). Practice giving advice or suggestion orally. One member tells the group a problem related to basic traffic rules or instructions to be followed by pedestrians (hence asks for a suggestion or a piece of advice). The others give advice.

#### **Examples:**

Mihretu: I am scared of traffic accidents. What should I do?

Yohanes: You should follow the rules of the road.

# **Section VI: Writing**

#### Lesson 15

#### **Activity: Sentence-level writing**

I. Answer the following questions based on your answer to the listening questions and readings of the text entitled "The Role of a Traffic Police Officer".

A complete sentence must have, at minimum, three things: a subject, a verb, and an object or complement.

- 1. What is a traffic police officer responsible for?
- 2. How many duties do traffic police officers perform?
- 3. Where are traffic police officers popular?
- 4. What type of clothes do Ethiopian traffic police officers wear?
- 5. How do traffic police officers travel?
- 6. What is mandatory for a good traffic police officer?
- 7. What authorities/power do traffic police officer have?

88

#### Lesson 16

#### **Paragraph writing**

Join the simple sentences meaningfully together and develop a paragraph. Use the following outline to guide your writing:

How to avoid or minimize traffic accidents

- obey traffic rules
- avoid drunk driving and drug use
- respect speed limits
- drivers should wear their safety belt
- regulations are essential

#### Assessment

#### **1. Speaking and Listening**

Listen to your teacher, who will make some statements on wrong or illegal pedestrian and/or driver behaviour on roads/streets. Give some advice (mild and strong) to the pedestrian and/or the driver.

#### 2. Writing

Write a short informal letter to a friend about the dangers of illegal or wrong pedestrian or driver behaviour in cities and towns.

#### 3. Reading

Your teacher will give you some signs and ask you some questions about them. What do these traffic signs tell us?



# ANIMALS

#### **Learning outcomes**

#### At the end of this unit, learners will be able to:

- take note for details in the listening text
- construct meaning from the listening text
- identify the main ideas of the reading text
- write their own sentences using the unfamiliar words in the listening and the reading texts
- write a short descriptive paragraph about any animal they like
- use adjectives in comparisons of various kinds( simple, comparative and superlative degrees)
- use the present perfect tense correctly
- use the simple past tense correctly
- identify and use irregular adjectives
- identify the form, meaning and use of the simple past and present perfect tense and
- orally describe animals.

### **Section I: Listening**

#### Lesson 1

#### **Pre-listening Activity**

Before you listen to the text, answer the following questions first individually and then in groups of three.

- 1. What are farm animals?f
- 2. What is the use of farm animals?
- 3. Where do farm animals live?

4. What do the following words mean? (Your teacher will help you if you do not know their meanings).

manure	involvement	weeding	mobile
	The Maria		
K		MI	TTT

#### While-listening Activity

#### A. Answer the following questions based on the listening text.

- 1. What is mainly done by oxen, horses, donkeys or their combinations?
- 2. Which are sources of food, raw materials, investment, cash, etc?
- 3. When do farm animals serve to level the ploughed field?
- 4. Where is dung the major source of fuel?
- 5. What is animal manure used for?

# **B.** Listen to the listening text again and complete the following sentences with the words in the box.

- raw cash integral sources manure
- 1. Farm animals are..... part of the Ethiopian agricultural fabric.
- 2. Farm animals serve as insurance and a source of..... for rural farming communities.
- 3. The primary products such as meat, milk, egg and honey are important ..... of animal protein.
- 4. Animal .....is used to fertilize backyards and crop fields.
- 5. Skins, hides and horns are used as..... materials.

#### Lesson 2

#### **Post-listening Activity**



Work in groups of three and answer the following questions and report your answers to the whole class.

- 1. What animals are raised in Ethiopia?
  - 2. Which animals help in farm work?

# **Section II: Reading**

#### Lesson 3

#### **Pre-reading Activity**

# A. Before you read the text, answer the following questions first individually and then in groups of three.

- 1. What are the major livestock feeds in Ethiopia?
- 2. What are feed resources?

#### B. Look at the picture and describe what is going on.



#### **Unit 4 | ANIMALS**

Livestock plays a significant role, directly or indirectly, in achieving food selfsufficiency in the country. The livestock sub-sector is one of the input suppliers to the manufacturing sector of the country. The contribution of livestock to the total agricultural Gross Domestic Product (GDP) and national foreign currency earnings is about 30% and 16%, respectively. Major export items from the subsector comprise live animals, hides, skins, frozen meat, dairy products, honey and beeswax.

Given the country's diverse topographic and climatic conditions, a huge livestock population, different breeds of animals have evolved over time and adapted to the ecological conditions of **their** habitat. It has also been influenced by production systems. Ethiopia could be considered as a centre of diversity of animal genetic resources. Despite the uncompromising contributions the livestock sub-sector plays in the livelihoods of the majority of Ethiopians and in the overall national economic development, the attention given to develop the sub-sector has not been that significant. **This** is despite their huge diversity and intrinsic capability to adapt to adverse and ever-worsening environmental conditions and the future implications of this potential.

Thus, the fate of production and productivity of the sub-sector is still left to depend on the scarce and ever-declining marginal and commonly used lands. Provision of health facilities and services is far below the required minimum. **They** have been left to undergo untraceable levels of inbreeding and crossbreeding. And yet, depicted as the "low performers", they are expected to gradually give way to other "best performing" genotypes.

Consequently, if indiscriminate distribution of the "best performing exotic genotypes" to different parts of the country is to continue at the current pace, the chicken would be lost in the near future before they are even fully described and understood. Major farm animal species of the country are cattle, sheep, goats, horses, mules, chicken and camels. Honeybees are often considered as farm animals. Diversity and composition of species of livestock are variable from place to place. **This** is mainly due to differences in agro climatic conditions. At lower altitudes, the proportion of goats and camels rises. The majority of livestock are in the rural areas, but limited numbers of some species are also kept in the urban areas.

#### While-reading Activity



A.Write True or False based on the information from the reading text.

1. Livestock play a significant role, directly or indirectly, in achieving food self-sufficiency in the country.

- 2. The livestock sub-sector is the only supplier to the manufacturing sector of the country.
- 3. Ethiopia could be considered as a center of diversity of animal genetic resources.
- 4. The majority of livestock are in the urban areas.
- 5. Diversity and composition of species of livestock are the same in all areas.

# **B.** Match the following words in Column A with the meanings listed under Column B.

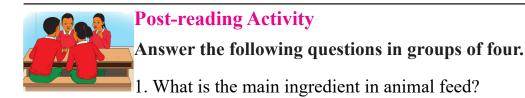
Column A	Column B	
1. hides (Para. 1)	a. the force or principle believed to determine	
	events	
2. diverse (Para. 2)	b. a sudden fright or feeling of fear	
3. huge (Para. 2)	c. a honey-producing bee	
4. fate (Para. 3)	d. the skin of large animals	
5. scarce (Para. 3)	e. making no careful distinctions or choices	
6. inbreeding (Para. 3)	f. putting together of things	
7. crossbreeding (para. 3)	g. to breed new strains of plants or animals	
	from genetically different individuals	
8. indiscriminate (Para. 3)	h. very different or distinct from one another	
9. honeybees (Para. 4)	i. the mating of closely related members of a	
	species, especially over many generations	
10. composition (Para. 4)	j. very big in size and amount	
	K. a great number of people and things	

#### Lesson 4

#### C. What do the words in bold type refer to in the above text?

- 1...their (Para. 2, line 3)
- 2.**This** (Para.2 line 7).....
- 3. They ... (Para.3, line 4).....
- 4. This (Para. 4 line 6).....

#### Unit 4 ANIMALS



2. What are the advantages of livestock farming?

#### Listening II



#### **Pre-listening Activity**

#### Before you listen to the text, describe what is going on in the following picture. Work in groups of three.

- 1. What are the sources of milk in Ethiopia?
- 2. Describe what you see in the following pictures.





#### While-listening Activity

#### Choose the correct answer according to the information in the passage.

1. According to the text, the dairy sector is a huge market opportunity

for.....

A. milk and milk products B. meat and meat products C. exports

- 2. \_\_\_\_\_are used as the most common milk animals in Ethiopia.
- A. horses, camels, goats, and sheep B. cows C. cows, camels, goats and sheep
- 3. In rural areas, milk is mainly used for .....

A. household consumption B. local market C. international market



97

4. The country produces about ..... of milk per year.

A. 4 billion litres B. 22 billion litres C. 18 billion litres

5. What does the Food and Agriculture Organization recommend? It recommends that ...... billion litres of milk is required.

A.18 B. 4 C. 22

#### Lesson 6



#### **Post-listening Activity**

Write a summary individually and discuss in groups of four, on the status of Ethiopia's dairy farming .Then, report your ideas to the whole class.

#### **Reading II**

#### Lesson 7

#### **Pre-reading Activity**

#### Before you read the text, answer the following questions with a partner.

- 1. What are the challenges concerning dairy farming?
- 2. What are the challenges and opportunities of cattle production in Ethiopia?



#### What challenges does the sector face?

The first is that local breeds provide about 1.5 litres of milk per cow per day. The local breeds used in Ethiopia also have a short lactation length of about 150 days. Ideally for improved dairy breeds it is about 305 days.

Although there is a <u>National Artificial Insemination Centre</u>, smallholder farmers have limited **access** to improved dairy genetics. Improved dairy animals are very few, estimated <u>at about</u> one million, and they're often too **expensive** for smallholders to buy.

There is also a critical shortage of feeds and water. Livestock mostly feed on grass **hay** and crop-residues – like **cereal** and pulse straws. Most of it is poor quality, highly affected by seasons and low in quantity. Supplementary feeds, like cereal bran and oil cakes, are either too expensive or in short supply.

Dairy production also needs good quality water. Availability and unreliable supply is a major **constraint.** 

Another problem is that Ethiopia's animal health services are weak. There are public animal health posts in rural villages. But, in most cases, they are poorly equipped and there is limited access to regular vaccinations. As a result, cows experience infertility problems, high **abortion** rates and calf mortality.

There is neither a national herd registration and identification system nor a milk recording scheme to provide information for genetic improvement and management decisions.

There is also a **lack** of education. Most dairy farmers lack formal education and have little or no training in dairy farming. There are no institutions which provide training courses targeted to smallholder farmers, which means that farmers get most of their information from each other.

Farmers also aren't organized. A smallholder-based production system, and the perishable nature of milk, means there's a need for a strong collective system. But there are few dairy cooperatives that collect milk from their members and supply processing plants. Also, due to a lack of chilling plants in rural areas, the cooperatives only collect morning milking.

And finally, there is a lack of institutional capacity. The Ministry of Agriculture and Livestock Resources is responsible for the dairy sector but it has limited **implementation** capacity.

#### While-reading Activity



# A. Write True or False according to the information in the passage above.

**1.** Livestock mostly feed on grass hay and crop-residues like cereal and pulse straws.

**2.** Supplementary feeds, like cereal bran and oil cakes, are either too short in supply or expensive.

**3.** Most dairy farmers lack formal education.

4. Dairy production needs good quality water.

**5.** The Ministry of Agriculture and Livestock Resources is not responsible for dairy farming.

B. Match the meanings of the words in Column A with the words in Column B,
which are taken from the passage above.

Column A	Column B	
1. access	a. cut and dried grass	
2. expensive	b. not having enough of a particular thing	
3. hay	c. nutritious grain	
4. cereal	d. limiting factor	
5. constraint	e. put something into effect or action	
6. lack	f. costing a large amount of money	
7. implement	g. opportunity for use	
	h. very disadvantageous	

#### Lesson 8



#### **Post-reading Activity**

Answer the following questions in groups of three and then write a short paragraph based on your answers.

1. What country is the world's largest producer of dairy products?

2. What are the problems or constraints as well as interventions regarding dairy

production?

### **Section III: Grammar**

#### Lesson 9

#### **Degrees of Comparison**

#### **Traditional Games versus Modern Games**

Some people think that modern children's games do not contribute to their development as much as the traditional games do. Do you agree? Discuss.

Traditional games play an important role in children's health and development whereas **modern** games help just to pass your time while sitting at home and playing computer games. They just make you **lazy**. I totally agree that traditional games are **far** better than modern games.

In this world, where children are facing competition in schools, entertainment is needed with studies.

These traditional games give them some relief from their studies and they also help in increasing a winning attitude in children as well as helping to increase cooperation, which plays an important role in communicating with other people in future. They also make our mind fresh and ready to face any competition.

It has many benefits but some drawbacks, too. Traditional games are usually the same. Children need changes today; playing the same games makes them dull.

In this changing world, where fashion changes every week, **old** games should bring changes so children start playing these games again.

Modern games are unlimited and they help in learning new technologies. Children learn about computers but these machines make children's minds more **notorious** and a little bit criminal.

-	In the foll	owing table some	adjectives, which ar	e used in the above	passage,
	are listed. Write their positive, comparative and superlative forms.				
			-	~ 1 1	

No.	Positive	Comparative	Superlative
1.	lazy		
2.	far		
3.	old		
4.	notorious		
5.		better	
6.	enjoyable		
7.	healthy		



#### Lesson 10

#### **Comparative Adjectives**

Study the following use of comparative adjectives.

We use comparative <u>adjectives</u> to show change or make comparisons:

This car is certainly **better**, but it's much **more expensive**. I am feeling happier now.

We need a **bigger** garden.

We use **than** when we want to **compare one thing with another**:

She is two years older than me.

Addis Ababa is much bigger than Dire Dawa.

He is a better player **than** Ronaldo.

Ethiopia is bigger than Kenya.

When we want to **describe how something or someone changes**, we can use two comparatives with and:

The balloon got **bigger and bigger**.

Everything is getting more and more expensive.

Grandfather is looking older and older.

We often use '*the*' with comparative adjectives to **show that one thing depends on another**:

#### The faster you drive, the more dangerous it is.

(= When you drive faster, it is more dangerous.)

The higher *they climbed*, the colder *it got*.

(= When they climbed higher, it got colder.)

#### **Superlative Adjectives**

We use '*the*' with **superlative adjectives**:

It was **the happiest day** of my life. Everest is **the highest mountain** in the world.

#### Unit 4 ANIMALS

#### That's the best film I have seen this year.

I have three sisters: Almaz is the oldest and Frehiwot is the youngest.

#### How to form comparative and superlative adjectives:

We usually add *-er* and *-est* to **one-syllable words** to make comparatives and superlatives, respectively:

old	older	oldest		
long	longer	longest		
If an adjective <b>ends in</b> – <i>e</i> ,	we add $-r$ or $-st$ :			
nice	nicer	nicest		
large	larger	largest		
If an adjective ends in a vowel and a consonant, we double the consonant:				
big	bigger	biggest		
fat	fatter	fattest		
big	bigger	biggest		

If an adjective ends in a consonant and -y,

we change -y to -i and add -er or -est:

happy	happier	happiest
silly	sillier	silliest

We use *more* and *most* to make comparatives and superlatives for most two syllable adjectives and for all adjectives with three or more syllables:

careful	more careful	most careful
interesting	more interesting	most interesting

However, with these common two-syllable adjectives, you can either add -er/-r and -est/-st or use *more* and *most*:

common	narrow
cruel	pleasant
gentle	polite
handsome	simple
likely	stupid



He is certainly *handsomer than his brother*. His brother is handsome, but he is *more handsome*. She is one of *the politest people I have ever met*. She is *the most polite person I have ever met*.

The adjectives good, bad and far have irregular comparatives and superlatives:

good	better	best
bad	worse	worst
far	farther	farthest

#### Write the comparative and superlative forms of the following adjectives.

Positive	Comparative	Superlative
Example: cold	colder	coldest
1. big		
2. careful		
3. expensive		
4. good		
5. famous		
6. modern		
7. delicious		
8. hungry		
9. happy		
10.difficult		
11.beautiful		
12.friendly		
13.wonderful		
14.bad		
15.sad		

#### Lesson 11

#### Irregular Adjectives

Irregular adjectives are adjectives that do not change form by adding *-er/-est* or *more/most*. They do not obey the typical rules when their forms are changed and they can confuse us. We will talk about irregular adjectives and check their examples but in order to examine them, there are some issues that should be introduced.

Some adjectives form their comparative and superlative forms in an irregular way.

Positive	Comparative	Superlative
good	better	best
bad	worse	worst
little	less	least
far	farther	farthest
much	more	most
many	more	most
late	later/latter	last/latest

#### Double comparatives and double superlative should be avoided

A small number of adjectives are irregular in the way they make comparative and superlative forms.

The normal (regular) way to make comparative and superlative adjectives is to add *-er/est* or use *more/most*, like this:

- $big \rightarrow bigger \rightarrow biggest$
- $expensive \rightarrow more \ expensive \rightarrow most \ expensive$

Irregular adjectives use completely different forms. Note, however, that some adjectives can be both regular and irregular, sometimes with a slight change in meaning. The most important irregular adjectives are listed in the table below.

### Activity 1



Choose the correct irregular adjectives for the sentences below.

1. (Little, Less, Least) snow falls in the valley than in the mountains.

- 2. That storm was the (baddest, worst) one in history.
- 3. There are (less, fewer) holidays in June than in November.
- 4. Last year, (less, fewer) smog polluted the air.
- 5. (Many, Much) of the birds have flown south.
- 6. I have (little, less, least) interest in skydiving than in scuba diving.
- 7. Hurricane Andrew was the (baddest, worst) hurricane I have ever experienced.



- 8. Teachers have (less, fewer) pupil-free days this year than last year.
- 9. In the past, (less, fewer) stores remained open on Sundays.

## Activity 2

### Choose the correct adjective for each sentence.



- 1. The pigs are (noisier, more noisier) than the horses.
- 2. The lion's roar was the (fiercest, most fiercest) in the jungle.
- 3. She is (friendlier, more friendlier) than her sister.
- 4. That was the (bravest, most bravest) thing he ever did.
- 5. The Knave of Hearts was (hungrier, more hungrier) than the King of Hearts.
- 6. Stealing the tarts was the (worst, most worst) thing the Knave had ever done.
- 7. Lechame had the (most unique, unique) hairdo.

## Lesson 12

## **The Present Perfect Tense**

Use of the Present Perfect Tense.

### A. Underline the Present Perfect Tense in the following short text

Recently, it has snowed in Addis Ababa. In the last week, it has snowed three times. Sina has always loved the snow. She has played in the snow many times before. Sina's dog has never played in the snow. It has not felt the cold yet.

Sina has just received Ethiopia's New Year. She puts on her warm clothes and boots. The dog has run outside with Sina. The dog has followed Sina up the hill. It feels good!

Aster has finally reached the top. She rides the bicycle down the hill. The dog runs beside the bicycle. They have finally reached the bottom. The dog has followed Sina all the way down the hill. The dog has decided that he likes the snow too!

## Unit 4 ANIMALS

B. Supply the S brackets.	Simple Present Perfect tense of the verbs in		
1. Up to now, I	have visited twenty countries. (visit)		
2. He	six letters so far. (type)		
3	couscous? (you ever eat)		
	like this before. (never quarrel)		
5. I	to Marco since 1989. (not write)		
6 .We	there since we were young. (not be)		
7. I saw her in May, but	her since. (not see)		
8. She	the same car for fifteen years. (drive)		
9. I	them for many years. (know)		
10. She	in that shop for ages! (be)		
11. They	a new car. (buy)		
12. He	all over the world. (travel)		
13	your promise? (you forget)		
14. I	an elephant. (ride)		
15. She	in from Rome. (just fly)		
16. She	a director. (recently become)		
17. They	to me. (already speak)		
18. I	my tea yet. (not drink)		
19 She still	my letter. (not answer)		
20. I	her several times. (met)		

## We use it to describe:

## 1. Actions beginning in the past and continuing up to the present moment:

with time references like *before (now), ever, never … before, up till now, so far: I have received 20 cards so far. I have never tasted papaya (before).* With *since/for: I've lived here since 1980. I've lived here for 20 years.* 

## 2. Actions which happened at an unspecified time in the past:

a. with no time reference at all:

## Have you passed your driving test?

(Depending on context, this could mean 'very recently' or 'at any time up to now'.)

b. with references to recent time, like just, recently, already, still, yet

I've just eaten.

106

Local subsistence farmers have struggled to reach the standards required

Ethiopian Grade 6, English Student Book

## C.The Simple Past and the Present perfect compared

I finished the job yesterday/an hour ago, etc. (Not: I have finished the job yesterday.)

With the Present Perfect, we do not say 'exactly when' I have finished the job.

Even if we say I have just finished the job, we are still not saying 'exactly when'

## Supply the Simple Past or the Present Perfect in these pairs of sentences. The two sentences are done as an example.

1a. She *never read* a book until she was 25. (never read)

1b. She is 80 and has never read a book in her life.(never read)

2a. I	lunch an hour	ago.	(have)	
		$\mathcal{O}$		

2b. I\_\_\_\_\_ lunch. (just have)

3a. \_\_\_\_\_to the bank yet? (he go)

3b. to the bank at lunch time? (he go)

## Complete the sentences with affirmative and negative forms of the Present Perfect

1. I \_\_\_\_\_ (read) all the articles on Unity and Strength.

2. Wubit \_\_\_\_\_ (write) some interesting books.

3. My favorite book \_\_\_\_\_(not come).

4. They\_\_\_\_(make) a video game of that story.

5. We\_\_\_\_(not play) that new video game yet.


- Form: 'have' / 'has' + the past participle
- Make the past participle by adding 'ed' to regular verbs (for example, <play> becomes <played>)
- There are a few verbs that change their spelling when you add 'ed'. (For example, 'study' becomes 'studied'.)

We also have some completely *irregular verbs* 

## **Section IV: Speaking**

## Lesson 14

Read the following descriptions of animal in pairs



## A. Describing Animals: Dialogue: Make conversations in pairs

A: Hello, \_\_\_\_(Name). How are you?

B: Hello, \_\_\_\_\_(Name). I'm fine, thank you. How about you?

A: I'm \_\_\_\_\_. So, tell me, what is your favourite animal?

B: My favourite animal is\_\_\_\_\_.

A: Oh, really? What does it look like?

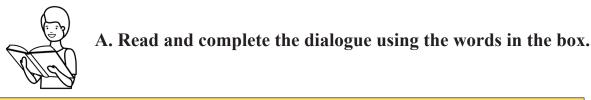
B: It \_\_\_\_\_. How about you? What is your favourite animal and what does it look like?

A: I like \_\_\_\_\_. It\_\_\_\_\_

B: Sounds great. Well, I will see you later.

A: Yes. Goodbye.





animals kangaroos faster crocodiles taller giraffes

Atnafu: Hi, Tigist. I love animals. I collect animal cards.

Tigist: What kind of animals do you like?

Atnafu: I really like\_\_\_\_\_1\_\_\_. They live in lakes and rivers. But I think my favourite animals are \_\_\_\_\_2\_\_. You know, they're \_\_\_3\_\_\_\_than all the other animals.

**Tigist**: I prefer\_\_\_\_4\_\_\_. They live in Australia. They are very fast, but lions are\_\_\_\_5\_\_\_ than kangaroos.



## **B.** Practice the Dialogue

A: Do you like animals?

B:

A: What are your favourite animals?

B:

A: What animals do you eat? Why do you eat those animals and not others?

B: \_\_\_\_\_

A: Do you ever go hunting?

B:

A: What animal do you think has the best life?

B:

A: What can people learn from animals?

B:

A: What do you think are the most intelligent animals?

B: \_\_\_\_\_

A: Do you think animals talk to each other?

B:

Ethiopian Grade 6, English Student Book

#### **ADJECTIVES FOR DESCRIBING** ANIMALS Messy Messy Native Native Petrified Energetic Large Large Mature Costly Noisy Noisy Fast Articulate Playful Playful Carnivorous Malicious Bossy Clever Pleasant Arboreal Heavy Loving Poisonous Caged Clever Captive Adorable Common Loving Flying Fierce Draft Captive Picky Cuddly Mean Flying Cute Furred Arboreal Bossy Colorful Omnivorous Beautiful Heavy Hairv

## **Section V: Writing**

## Lesson 16

## Writing a Descriptive Paragraph

The purpose of *descriptive* writing is to make our readers see, feel, and hear what we have seen, felt, and heard. Whether we>re describing a person, a place, or a thing, our aim is to reveal a subject through vivid and carefully selected details.

## An Example Paragraph on Cows

Cows are four-legged animals that are herbivorous. They feed on plants. They are big animals that can reach a height of 3-4 feet. We get plenty of food products from cows like milk, cheese, yogurt, fat, etc. They are mammals that give birth to young ones. The babies of cows are known as calves.

## Exercise

Write your own descriptive paragraph on one of the farm animals following the example given above. Use the adjectives given in the diagram above.

111

### Assessment

#### 1. Listening

Listen to your teacher, who will read you a text on one of the farm animals – a Cow. The teacher will then ask you some questions. Write the answers in your exercise book.

Answer the following questions based on the information given in the listening text.

- 1. A cow's stomach has five parts. A. True B. False
- 2. Cows eat corn, grass, and \_\_\_\_\_
- 3. What is a baby cow called?
- 4. What are three dairy products cows provide?
- 5. What is a young female cow that has not had a calf called?

6. What is a mature male cattle which has never been castrated and is capable of breeding called?

- 7. What is a castrated bull called?
- 8. Describe how a ruminant digests food.

### 2. Reading and Speaking

Your teacher will give out a passage about endangered wild animals in Ethiopia. The teacher will give you some questions about the endangered wild animals. Write your answers in your exercise book. Then the teacher will ask you to talk about one of the wild animals given in your text book. Before speaking on the topic answer the following questions in your exercise book based on your reading.

- Describe the wild animal its appearance (size, structure, colour)
- Where, in Ethiopia, does the endangered animal live?
- What does the animal feed on?
- How endangered is the animal?

## Unit 4 ANIMALS

Grevy's Zebra Mountain Nyala	
Walia Ibex     Swayne's Hartebeest	
Image: Second	
The Ethiopian Wolf	
The Black RhinocerosEthiopia's Elephant	

• What is the cause of the endangerment? What factors lead to endangerment?

Endangered Wild Animals in Ethiopia



# **POULTRY**

## **Learning outcomes**

### At the end of this unit, learners will be able to:

- identify and extract the main ideas and details from the reading and the listening texts.
- tell the meaning of a word as it is used in the reading and listening texts.
- produce a written response based on the information in the reading and listening texts.
- describe process using specific textual information, examples and facts.
- use appropriate vocabulary and grammar in descriptive speaking.
- express themselves fluently and with acceptable accuracy.
- use information from a listening and reading text to orally summarize and discuss
- write a short paragraph on breeds of poultry based on textual information (guided writing).
- apply expository writing techniques such as classification, description and definition to develop a paragraph.
- use and differentiate between the modal auxiliaries must, have to /has to and need to in appropriate context.
- use transitive and intransitive verb forms, infinitive verb forms accurately and
- narrate and describe using common linking words which sign post stages/phases.

## **Section I: Listening**

## Lesson 1

**Pre-listening Activity** 



I. Get into groups of three and discuss the following questions.


1. What is poultry?

2. Do you have poultry?

3. What are types of poultry? Are they the same in terms of appearance, body size and poultry production benefits?

## **II. Basic vocabulary:**

## Match the words related to poultry with the pictures provided (A, B, C, D, E, F).



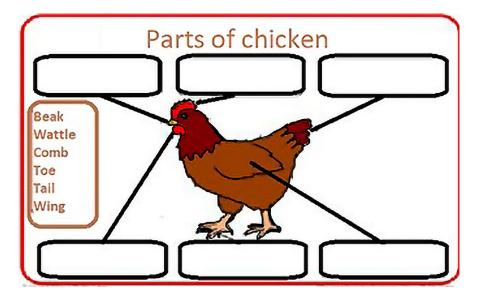


115

## While-listening Activity

## Listening 1

Listen to the text on parts of a chicken or chicken anatomy. Then, label the parts of a chicken on the diagram given below.



Work in pairs to check your answers.

## Lesson 2

**Listening 2** 



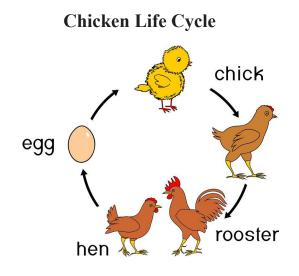
Before you listen to a text on Chicken Life Cycle, attempt the following questions on your own.

What is the life cycle for a chicken?

- . What are the stages?
- 3. What do you know about chickens?
- 4. Where do chickens live?
- 5. How are baby chicks born?

## While-listening Activity

Now, listen to the text on the Chicken Life Cycle. Then, answer the questions that follow in complete sentences.



- 1. How many different breeds of chicken are there?
- 2. Name two things that chickens eat.
- 3. Which part of their stomach has stones in it? What does it do?
- 4. What colour can eggs be?
- 5. Name 3 types of cooked eggs.
- 6. How does the hen incubate the egg?
- 7. What is the chick's egg tooth for?
- 8. What are the chick's feathers like? What are they for?
- 9. What do cockerels do to impress hens?

## Lesson 3

## **Post-listening Activity**

### Answer the following questions in groups of five.

- 1. What does the listening text/passage teach you about the life cycle of chickens?
- 2. What lesson have you drawn about poultry if you are to raise chickens?

117

## **Section II: Reading**

## Lesson 4

## **Pre-reading Activity**



Work in pairs/threes and answer the following questions.

1. What can you tell about chickens and eggs?

2. Decide which of these topics or ideas you think are found in

the following passage. Which ones do you personally find more interesting? Why?

- A. Different types of birds
- B. Feathers of chickens
- C. Wild birds
- D. Why chickens are raised
- E. Different breeds of poultry

3. Write down all of the different words you associate with the word 'egg'.

4. Share your words with your partner(s) and talk about them. Together, put the words into different categories.

## While-reading Activity

## Now, read the passage and answer the questions that follow. Poultry



1. Poultry are domesticated birds kept by humans for their eggs, their meat, or their feathers. The term also includes birds that are killed for their meat, such as the young of pigeons (known as 'squabs') but does not include similar wild birds hunted for sport or food and known as 'game'.

2. The domestication of poultry took place around 5,400 years ago in Southeast Asia. This may have originally been as a result of people hatching and rearing young birds from eggs collected from the wild, but later involved keeping the birds permanently in captivity. Domesticated chickens may have been used for cock fighting at first and quail kept for their songs, but soon, it was realized how useful it was having a captive-bred source of food. Selective breeding for fast growth, egg-laying ability, conformation, plumage, and docility took place over the centuries, and modern breeds often look very different from their wild ancestors. Although some birds are still kept in small flocks in extensive systems, most birds available in the market today are reared in intensive commercial enterprises.

3. Poultry is one of the two most widely eaten types of meat globally, with over 70% of the meat supply in 2012 between them; poultry provides nutritionally beneficial food containing high-quality protein accompanied by a low proportion of fat. In many countries, chicken are raised for their egg and meat to make terrific economic gains besides satisfying domestic/family nutritional needs. Eggs are a rich source of protein and carbohydrates, choline, cholesterol, and vitamins like A, B and D and minerals like phosphorus, calcium, and iron. Poultry farming requires a small investment and fetches good returns. In fact, **it** is a booming business, which can provide employment opportunities to small Ethiopian farmers and give them supplementary income along with nutritional support.

4. There are different breeds of poultry in the world which have been developed for various purposes. For simplicity, they can be placed into three general categories: laying, meat-producing, and dual-purpose breeds.

5. Laying Breeds: Chicken reared for their eggs are known as layers. These breeds are known for their egg-laying capacity. A hen begins to lay eggs when it is six months old and the egg-laying bird is called 'broody hen'. The hen then hatches the eggs by sitting on them. The process by which the hen provides warmth to the eggs to help them hatch is called incubation. Popular laying breeds include the White Leghorn, Red Sex Link and Black Sex Link breeds. A healthy hen will lay eggs for several years. Hens begin to lay at approximately 16 to 20 weeks of age and will lay between 20 and 23 dozen eggs the first year. At 14 months, laying hens usually begin to moult, the process by which they drop their old feathers and grow new ones. No eggs are laid during this period. After moulting, hens will lay larger but fewer eggs per year (about 16 to 18 dozen).



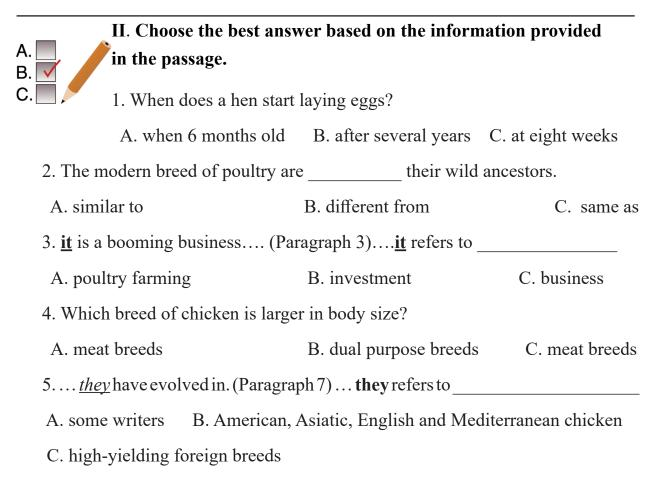
6. Meat Breeds: Meat-producing breeds are very efficient at converting feed to meat, producing approximately one pound of body weight for every two pounds of feed they eat. A popular meat-producing breed is the Cornish breed. The Cornish game hen is a cross between the Cornish and the New Hampshire or Plymouth Rock breeds. Meat-producing chickens are broad-breasted and larger than the laying breeds. They grow and feather rapidly and will weigh five pounds or more at eight weeks. Chicken reared for meat are called *broilers*. Broilers and fryers are butchered at  $3\frac{1}{2}$  to 5 pounds, while a rooster is butchered at 6 to 8 pounds.

7. Dual-Purpose Breeds: The dual-purpose breed is the classic backyard chicken. These breeds are hardy, self-reliant, and fairly large-bodied. Most lay large brown-shelled eggs. Examples include Rhode Island Red and New Hampshire breeds. Some laying and dual-purpose hens tend to get broody, which means they will want to sit on and hatch eggs. Because broody hens don't lay eggs, egg production will be affected. Some writers indicate that high-yielding foreign breeds or exotic breeds are classified into four classes, namely, American, Asiatic, English, and Mediterranean based on the geographical area **they** have evolved in.

## I. Write True or False based on the information given in the passage.



- 1. Poultry has high proportion of fat.
- 2. Broody hens lay eggs.
- 3. Poultry includes birds hunted for sport or game.
- 4. Eggs are nutrition-rich.
- 5. After moulting, the laying capacity of a hen drops down.
- 6. Poultry farming requires a large amount of money.



## Lesson 5

### **III.** Answer these questions.

- 1. Why are domesticated chickens in captivity?
- 2. What are the three general categories of breeds of poultry?
- 3. What are the two benefits of poultry farming?

## IV. Vocabulary in context

### Match the words under Column A with their definitions under Column B.

Column A	Column B	
1. feed	A. emerge from its egg; produce a	
	young animal	
2. gains	B. breed and raise (animals)	
3. return	C. a bird's feathers collectively	
4. fetch	D. submissive	
5. domesticated	E. mate and then produce offspring	
6. boom	F. wild animals kept in a park or zoo	
	than their natural environment	



7. lay	G. shed old feathers, hair or skin, to
	make way for a new growth
8. terrific	H. trained to live with or work for
	humans
9. rooster	I. give food to
10. moult/moulting	J. push egg from body
11. captivity	K. a period of great prosperity
12. breed	L. of great size, amount or intensity
13. docile	M. achieve
14. plumage	N. yield or make (a profit)
15. rear	O. obtains or secures
16. hatch	P. a male domestic fowl; a male
	chicken (cock)



## **B.** Fill in the blanks with the words taken from the matching exercise in A above.

gains	returned	fetch	feeds
domesticated	booming	lay	terrific
rooster	moulting	captivity	breed
docile	plumage	rear	hatched

1. My child \_\_\_\_\_\_ the chickens at the garden.

2. The 25,000 birr she invested \_\_\_\_\_\_ a handsome profit.

3. The painting is expected to \_\_\_\_\_ up to 15,000 birr.

4. Is my loss your \_\_\_\_\_, Tadesse?

5. A \_\_\_\_\_\_ is a domestic cock.

6. How many eggs does this hen \_\_\_\_\_\_ each week?

7. \_\_\_\_\_ means birds lose feathers before a new growth.

8. Some birds will not sing in \_\_\_\_\_\_ because they are in a state of being prisoners.

9. Birds \_\_\_\_\_ in spring.

10. Business is \_\_\_\_\_\_. Many businessmen and women have

Ethiopian Grade 6, English Student Book

become well known and successful.

11. I advise you to \_\_\_\_\_\_ poultry. They have good returns.

12. \_\_\_\_\_ chickens are easily controlled.

13. Tropical birds in their brightly-coloured \_\_\_\_\_\_ are captivating. They have very attractive feathers.

14. There are some \_\_\_\_\_\_ and stylish suits available on the market.

15. Over 15,000 years ago, humans \_\_\_\_\_\_ wild dogs and turned them into daily companions.

16. By and by, the eggs \_\_\_\_\_\_, and a boxful of young chicks grew up.

## Lesson 6

## **Post-reading Activity**

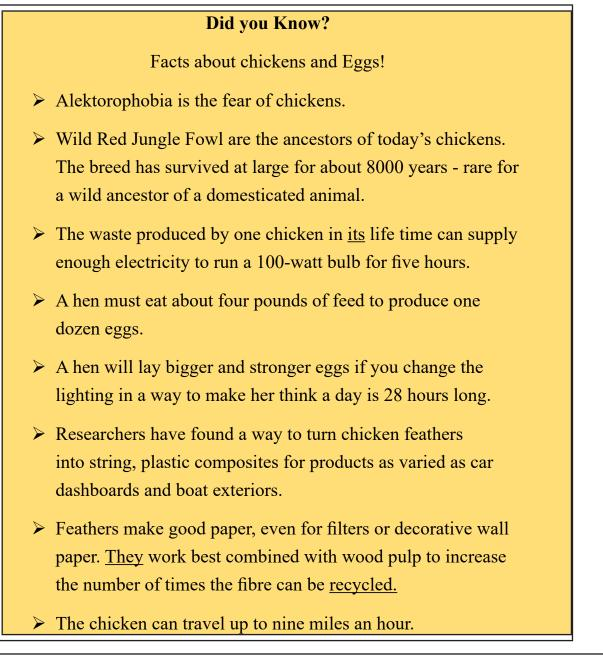
## First write your own answers in complete sentences. Then, work in pairs to compare your answers.

- 1. What does the passage teach you about poultry?
- 2. What lesson have you drawn about poultry if you want to raise chicken?
- 3. What should you do if you want to raise chickens?

## Reading 2

## Lesson 7

## Answer the following questions based on your reading of the facts presented in the box below.





## While-listening Activity

1. List down anything that surprised you from your reading of the text above.

2. List down products of chicken feathers.



## Write True or False based on information in the facts about chicken listed above.

- 3. Chicken wastes are useless.
- 4. Light can have a role in the productivity of a hen.
- 5. Feathers of a chicken can be used as a raw material for products.
- 6. Chickens have a sense of fear.

## References


- 7. The breed refers to \_\_\_\_\_
- 8. ... <u>its</u> refers to \_\_\_\_\_\_
- 9. ... <u>her</u> refers to \_\_\_\_\_

## **Section III: Vocabulary**

## Lesson 8

## Word study

I. Look at the pictures and write the most appropriate word to describe them accurately.



124

## **II. Study the following picture with the words.**



farmyard

henhouse

roost



to breed to brood or sit on eggs

a clutch of chicks

## **Activity: Vocabulary**

Fill out the blank spaces with most appropriate words you have learnt from the sections above.

A chicken is a bird that has a 1\_\_\_\_\_\_ on the top of its head. It has two 2\_\_\_\_\_ underneath its chin. They help it to regulate its body temperature. To scratch the soil it has four-toed feet with sharp 3\_\_\_\_\_\_ on each toe. Chickens cannot really fly because they have a heavy body and short 4\_\_\_\_\_\_. They often sleep on 5\_\_\_\_\_. In cold weather their toes can stay warm. They live in 6\_\_\_\_\_\_. Within each group there is a 7\_\_\_\_\_\_. Hens lay eggs in a 8\_\_\_\_\_\_. A broody hen will 9\_\_\_\_\_ the eggs until they 10 \_\_\_\_\_\_. The hard egg 11\_\_\_\_\_ protects the embryo while it grows.12\_\_\_\_\_ are fully grown into chickens within six months. In some countries, cock fighting is allowed. Sometimes the birds are equipped with metal 13\_\_\_\_\_\_ tied to the legs. A cock fight is a barbaric blood sport.

## **Section IV: Grammar**

## Lesson 9

Modal auxiliaries: 'must', 'have' / 'has to', 'need to' Read the following notes and answer the questions that follow.

## 'must'

Examples:

- Poultry do not possess sweat glands and <u>must</u> cool themselves by panting out water in their breath, which is evaporative cooling.
- Baby chicks should be kept warm and dry. The nest, which they share at night with the mother hen, <u>must</u> be kept clean.
- Chickens <u>must</u> have access to grit in order to digest their food properly.

'Must' is the basic and most direct way of saying something is compulsory. It means you have no choice but to do (or not do) an action. The chickens do not have choice to cool themselves unless by panting out....

## 'have to' / 'has to'

Examples:

- She has to take two trains and a bus to get to work every day.
- You have to practice if you want to be fluent in English.
- Motorcyclists **have to** *wear a helmet*.

In the affirmative form, '*have to*' has the same meaning as '*must*' and is used to express obligations. However, '*have to*' is much more flexible than '*must*' because we can use it in the past, the present, and the future. '**need to**'

**Examples:** 

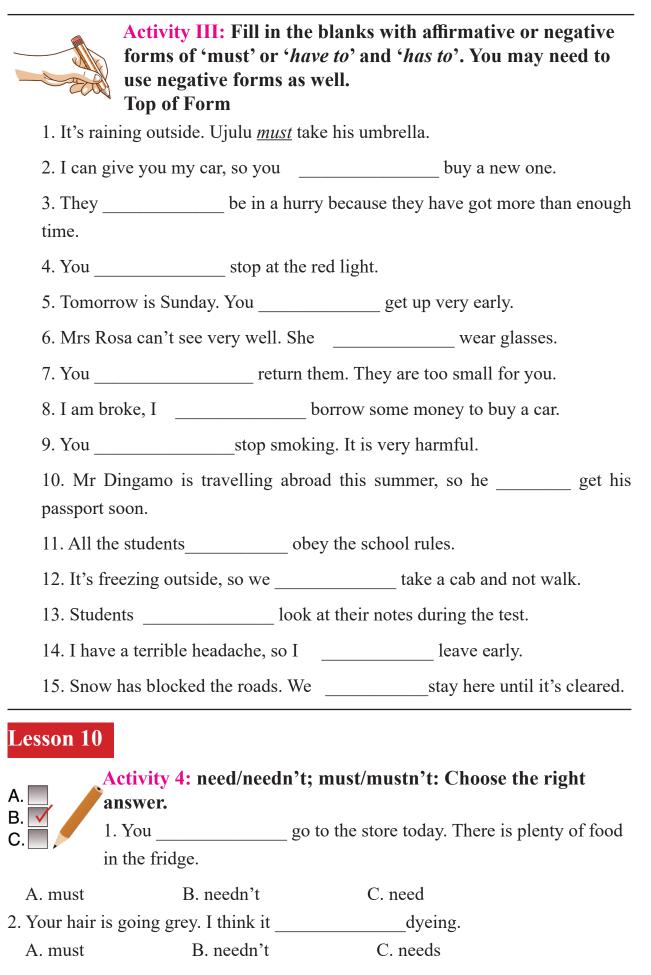
- If you are raising birds for meat, be sure to buy feed that is specifically created for meat birds because it will provide them with the protein they <u>need to</u> support their fast-growing bodies.
- We <u>need to</u> fill up with petrol. The tank is almost empty.
- They don't <u>need to</u> come early. They can come whenever they're ready.

We use '*need*' to describe a necessity as a modal verb.

**Form:** *must/have to/need to* + base (Verb-1)



**Ethiopian Grade 6, English Student Book** 



3. You've had a	few too many. You_	drive your car.	
A. mustn't	B. needn't	C. need	
4. Your dress looks	very expensive. It	have cost a fortune!	
A. must		C. need	
5. You	to do the ironing. I'll	lo it later.	
A. don't need	B. needn't C. need		
6. Don't tell me wh	at I can and can't do. I c	on't any advice from you.	
A. must	B. need	C. needn't	
7. It's really import	ant that you do it. You _	forget about it.	
A. don't need	B. mustn't	C. must	
8. The next bus is d	lue to arrive in 15 minut	es, so we don't hurry.	
A. must	B. needn't	C. need to	
9. It	have snowed last night	t because the roof is white.	
A. must	B. needn't	C. need	
10. People and anir	nals	eat to live.	
A. must	B. needn't	C. need	
11. Mustefeha	ave hurried to the bus sto	pp. The bus was delayed by twenty minutes	
A. must	B. needn't	C. need	
12. Wubit is a very	rich person and she	work.	
A. must	B. needn't	C. need	
13. Obang won firs	t prize. He	_ be very happy now.	
A. must	B. needn't	C. need	
14 Do I have to c	lean my room? - No, yo	u	
A. must	B. needn't	C. need	
15. I'd better take s	ome extra money, just in	i case I it.	
A. must	B. needn't	C. need	
16. I can't find my	umbrella! I	have left it in the bar.	
A. must	B. needn't	C. need	
17. It is very cold in	n this country. I think yo	u'lla warmer coat.	
A. must	B. needn't	C. need	
18. You	have a driving licer	se to drive a car.	
A. don't need	B. mustn't	C. must	
19. Lilly	worry about he	r exam. She'll pass it.	
A. needn't	B. must	C. needs	
20. You	her. She will be here	in an hour.	
A. needn't c	all B. need	n't calling C. don't need	call

## Activity: 'Find someone who ...' Activity

'have to': Whole-Class Activity

Go round the class and ask individual students the questions provided

in the first column of the table below. Use 'has to'. Write the answers

### answers in the table. Use the Wh-questions properly and flexibly.

Here is an example:

- A. Do you have to get up early tomorrow morning?
- B. Yes, I do!
- A. Why do you have to get up early?
- B. I have to get to class on time.

#### Find someone who....

	Classmate's Name	Who? When? What? Why? Where? Additional How? (Information)
has to get up early tomorrow		
morning		
has to do homework after class		
has to buy something next week		
has to cook every day		
has to take a bus home after class		
has to go to work tomorrow		
has to feed a pet dog soon		

## Grammar

Read the following notes on the infinitive and do the questions given below. What is an 'infinitive'?

An 'infinitive' is a verb that functions as a noun, adjective, or adverb in order to express an opinion, purpose of an object, or action, or answer the questions *who*, *what*, or *why*. An infinitive usually begins with the word "to" and is followed by the base form of a verb.

Examples of infinitives include to read, to run, to jump, to play, to sing, to laugh, to cry, to eat, and to go.

## Verbs with to-infinitives

We use the '*to*-infinitive' **after certain verbs**, particularly verbs of **thinking** and **feeling**:

choose	hate	like	prefer
decide	hope	love	remember
expect	intend	mean	want
forget	learn	plan	would like/love

Examples:

They *decided to start a business together*. *Remember to turn the lights off.* 

## Infinitive of purpose

The *to*-infinitive is also used **to express purpose** (to answer *why*?):

## **Examples:**

- He bought some flowers *to give to his wife*.
- He locked the door *to keep everyone out*.

We can also express purpose with *in order to* and *in order not to*:

- We started our journey early in order to avoid the traffic.
- They spoke quietly **in order not to** wake the children.

## Or *so as to* and *so as not to*:

- We started our journey early so as to avoid the traffic.
- They spoke quietly so as not to wake the children.



131

**Activity:** Use the most appropriate forms of the verbs in brackets individually. Then, compare your answers with a partner.

1. I cannot collect Easter eggs without (eating/to eat) them.

2. \_\_\_\_\_ (To making/Making) movies is very expensive.

3. \_\_\_\_\_(To get/Getting) into a good school can be difficult and expensive.

4. My friend Charles doesn't like eating meat; he thinks animals deserve \_\_\_\_\_(living/to live).

5. Working the onion fields left him \_\_\_\_\_ (to stink/stinking) of onion juice.

6. She thought about moving; however, she doesn't like \_\_\_\_(to live/living) in big cities.

7. Are we talking about \_\_\_\_\_ (to play/playing) basketball on Saturday?

8. Actors don't like \_\_\_\_\_(wasting/to waste) time while they are on the set.

9. I stopped \_\_\_\_\_(smoking/to smoke) cigarettes last year.

10. She managed \_\_\_\_\_ (to do/doing) it.

11. She wanted the children (to learn/learning) to play the 'kirar.

12. I decided (to go/going) home as soon as possible.

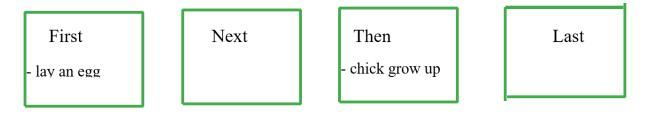
13. She asked him (to send/sending) her a text message.


## **Section V: Speaking**

## Lesson 12

## **Activity: Using action words**

Refer to your answers/notes from the listening exercise and describe how a chicken comes into being. Use key action words from the listening and reading activities (e.g *lay*, *keep* warm, *hatch*, *peck*) and right them down in the right box given below.





## Lesson 13

## **Activity: Oral Description**

Sit in pairs and describe the life cycle of hen by making use of the appropriate action verbs. Sequence must be well kept in your description: *first*, next, then and last. Use the action verbs from the filled in tables and describe the life cycle to your partner in complete sentences. Speak in turns.

Be ready to orally describe the hen life cycle to the whole class.

## Lesson 14

## **Activity: Discussion**

## i. Read the following informative text.

Millions of Ethiopian families hit by crippling cost of living need a third more income to make ends meet, tackle challenges of poverty, and high youth unemployment rates due to lack of employment opportunities. Among the demands and challenges of everyday life is the rising cost of life; the cost of consumable goods such as essential goods have also risen relatively sharply in recent years.

Given such a situation, poultry rearing is one of the feasible income-generating activities in a family as it does not require much space and investment. It is also less risky. Poultry farming has proven already that it can be very lucrative. If you have the appropriate space and the knowledge, starting a small poultry farm could be of great value. Keeping poultry makes a substantial contribution to household food security throughout Ethiopia.



## ii. Now, work in a groups of five and answer the questions below:

- Do you know any person who has become successful in rearing chicken/ poultry in a small area?
- Do you like chickens? ... as pets? ... as pets and source of nutritious food? Would you like to rear chickens?
- What is the prominent benefit of rearing chickens in rural households as well as in cities/towns?

**iii.** Take ideas from your classmates about how to achieve the goal of rearing poultry at home. If possible, talk to people from your area who have an exemplary habit of rearing poultry at home? Interview them on how they started and the benefits they enjoyed. Take notes. You may also need to interview related professionals such as your agriculture teachers and district development agents. They can tell you how to go about it and what help they can give you. You will later present your findings to the class using posters or visuals.

## **Section VI: Writing**

## Lesson 15

Definition, Classification, and Description Individual work

- Define poultry: What is poultry?
- Classification: Outline different breeds of poultry. Your answers must be based on your readings of the passage entitled "Poultry".

## Fill out the following table:

Different breed	s of poultry	
		Dual-purpose breeds
lay eggs	grow rapidly	hardy

## Sentence-level writing

Write a few complete sentences about the hen life cycle. A complete sentence has a subject, a verb and a complement/an object.

**Ethiopian Grade 6, English Student Book** 

Among the different types of sentences, you are expected to develop simple and compound sentences from the listening and reading activity.

A simple sentence contains a subject and a verb, and it may also have an object and modifiers. A compound sentence contains at least two simple sentences. The simple sentences can be combined with a comma and a coordinating conjunction or with a semicolon.

## **Examples:**

- There are different breeds of poultry. (Simple Sentence)
- The meat-producing breeds grow rapidly. (Simple Sentence)
- The meat-producing breeds grow and feather rapidly. (Compound Sentence)
- The dual-purpose breeds are hardy, self-reliant, and large-bodied. (Compound Sentence)

## Write several simple and compound sentences.

## Lesson 16

## **Paragraph writing**

Use the sentences you have written so far, together with appropriate linking words or cohesive devices, to develop a well-written paragraph.

## Pair work

Exchange your exercise books and read through the sentences and the draft paragraph of your partners. Help your partner improve his/her sentences and the paragraph as well.

#### Assessment

#### 1. Speaking

Your teacher will give out pictures that tell the life cycle of chicken, but they are in the wrong order. Put them in the right order. **Then**, tell your partner the life cycle.

#### 2. Reading

Your teacher will give out a short text. It is about Life Cycle of a Chicken. He/ She will also **ask** you some questions on the passage. Read the text and answer the following questions in your exercise book.

- 1. How long does it take for the eggs to hatch?
- 2. What are baby chickens called?
- 3. What happens first in the life cycle of a chicken?
- 4. What is the difference between hens and roosters?
- 5. What makes newly-hatched chicks different from some animal babies?



# **AIR POLLUTION**

## **Learning outcomes**

## At the end of this unit, learners will be able to:

- take note for details in the listening text;
- make meaning from the listening text;
- identify the main ideas of the reading text;
- extract details of the reading text;
- write their own sentences using the unfamiliar words in the listening and the reading texts;
- write a short paragraph about the effects of Air Pollution;
- identify the form, meaning and use of Active and Passive Voice and
- use expressions for giving and receiving advice correctly and fluently.

## **Section I: Listening**

## Lesson 1

## **Pre-listening Activity**



A. Before you listen to the text, answer the following questions with a partner.

- 1. What is air pollution?
- 2. Is air pollution a new problem?
- 3. What causes air pollution?

## **B.** Before you listen to the text, discuss the meanings of the following words in groups of three.

biomass combustion undeniable inhaling

## A. Look at the following pictures and guess what the places are.



## While-listening Activity

- 1. Listen as your teacher reads a text about air pollution. Write short notes as you listen, and be ready to discuss them in small groups.
- 2. Look at the table below and match Column A with Column B.

	Column A	Column B
1.	Air pollution in Ethiopia is caused mainly	A. dirty air.
	by	
2.	Controlling air pollution has always been a	B. vehicles.
	challenge	
3.	Using fuels in the home affects	C. rapid increase in the num-
		ber of vehicle
4.	The growing problem of motor vehicle us-	D. women and children.
	age and industrialization adds to	
5.	One of the key transport-related air quality	E. in Ethiopia.
	challenges is	

## **Post-listening Activity**

A. Write your answers individually and discuss in groups of four; then report them to the whole class.

- 1. What is the impact of air pollution on human health?
- 2. What effect does air pollution have on food, crops, and forests?

**B.** Ask your Biology/Environment Science teacher in groups of five about ways of preventing air pollution and report to the class.

## **Section II: Speaking**

## Lesson 3

## **Expressions for Asking and Giving opinions**

Asking for an opinion:	Giving Opinions:
•What's your idea?	• I think that
•What are your thoughts on all of this?	• I believe
•How do you feel about that?	• In my opinion
•Do you have anything to say about this?	• From/In my point of view
•What do you think?	•My impression is that
•Do you agree?	•My perspective is that
•Wouldn't you say?	•In my experience
	•It appears to me that

## A. Practise making a conversation



*A*: What do you think about air pollution? I think it's really bad.B: Yes. I think so, too. My grandfather said it was really nice back in the old days.

Act out the following conversion using the above expression.

- A: I wish we could breathe clean air. How can we reduce it?
- **B:** Maybe by planting more trees?
- A: Yes, that's a good idea.

B. Hanan and Kedija, two friends, are talking about air pollution. In their conversation, they focused on the harmful effects of air pollution and how we can save the air. Act out the dialogue between the two friends about air pollution.

Hanan: Hi, Nadia! How are you?

Kidija: I am great. What about you, Hanan?

**Hanan:** I am fine. I have read an article recently about air pollution and I am very worried about the environment now.

Kedija: Why, what happened?

**Hanan:** I read that air pollution has been one of the main reasons behind so many health problems. And air pollution is going out of control.

**Kedija:** Oh yeah. I have read something too on this topic. Do you know how the air gets polluted?

**Hanan:** Most of the time, it gets polluted due to the presence of too many toxic gases in the air. It happens when all the vehicles leave black smoke. The big brick field mills are also responsible for that.

**Kedija:** Yes, you are right. And that's why we experience most air pollution in the big industrial areas.

Hanan: Yes, and this is one of the serious problems for the big cities.

Kedija: How can we come out of these problems?

Hanan: We need to plant more and more plants.

Kedija: Yes, that's right. But people are cutting trees now.

Hanan: Yeah, deforestation is another threat for us and it's a major reason

behind air pollution. We need to stop it as soon as possible to save our environment.

Kedija: You are right. It was nice talking to you, Hanan.

Hanan: Same to you. See you later. Take care!

A. Practise the following dialogue, including expressions of asking and giving opinions, about air pollution. The dialogue is between two friends, Nahom and Seyoum, on various effects of air pollution and the possible solutions to them. They met in a park and started a conversation.

Nahom: Hello, Seyoum. How're you?

Seyoum: Hey Nahom. I'm fine. What about you?

Nahom: I'm okay. It's a beautiful afternoon, isn't it?

Seyoum: Yes, it is. The air is so pure that you can breathe to your heart's content.

**Nahom**: Yes, but things are happening; I doubt the air will remain so pure in future.

Seyoum: What do you mean?

**Nahom**: I'm talking about air pollution. It's becoming a major problem in Ethiopia.

Seyoum: How does air pollution occur?

**Nahom**: Air pollution occurs from dangerous chemical materials which spread in the air, for example carbon monoxide, CFC, carbon dioxide, hydro carbon, sulphur dioxide, etc.

Seyoum: How are these substances produced?

**Nahom**: These substances are produced by human activities such as the use of vehicles emitting smoke, use of firewood, burning of bio-fuels, etc. Factory activities which use fuels also cause air pollution.

Seyoum: That's terrible! How can we solve this problem, then?

Nahom: We can start by planting more plants like flowers or trees in our houses. Trees absorb carbon dioxide from the air.

**Seyoum**: Yes, this is really important. Well, I should go now. Thanks a lot for making me conscious of the problem.

Nahom: You're most welcome. See you later, then.

Seyoum: Goodbye.



## **Section III: Reading**

#### Lesson 6

#### **Pre-reading Activity**

#### Work individually and then discuss your answers in groups of three.

- 1. What can we do to improve air quality in Ethiopia?
- 2. Is clean air a human rights issue?

#### What can be done to improve air quality in Ethiopia?

According to the 2011 Welfare Monitoring Survey, biomass **fuel** is used in 95% of Ethiopian households. 85 per cent of these homes use wood for cooking. A difference was noted, however, between rural (90%) and urban (54%) areas which use wood as the primary source of cooking. Charcoal is used in urban areas as the second most (18%) common fuel for cooking compared to **its** almost negligible use in rural areas (0.2%). The use of cleaner fuels such as kerosene, LPG, and electricity for cooking is almost non-existent in rural areas. However, kerosene (5%) and gas/electricity (7.7%) are used in smaller proportions for cooking. Kerosene is used for lighting by a majority (88%) of the households in rural areas while only 64% used it in urban settings. Many rural areas are not connected to the national electricity supply, so they have no choice but to use kerosene.



In Addis Ababa, households use three times more clean energy for cooking when compared to rural areas. The access to electricity (88%) among urban dwellers is very high compared to **their** rural **counterparts** (4.9%).

A study conducted in Addis Ababa and Kebribeyah compared levels of fine particulate matter (PM2.5) and carbon monoxide (CO) before and after an intervention that substituted ethanol for kerosene as a fuel source. In Addis Ababa, reductions in the levels of PM2.5 were seen to be 64 per cent. It was a similar **reduction** in carbon monoxide, too, with levels dropping by 76 percent. In Kebribeyah, there was a noticeable reduction in average PM2.5 and concentrations of carbon monoxide of 94 per cent and 72 per cent, respectively.

What are the pollutants in Ethiopia's air?

#### **Unit 6 | AIR POLLUTION**

4. Nitrogen dioxide (NO2) was the only **pollutant** tracked continuously over a 24hour period. Measurements were collated every three months for over two years on a large sample of almost 3,300 rural households that have children under the age of 5 years. This is twice as high as the WHO recommended guidelines for average annual 24-hour concentration. **This** indicates that children and caretakers, mostly mothers and grandmothers, are exposed to high concentrations of indoor air pollution in rural Ethiopia.

Another study carried out in 54 Addis Ababa homes reported that the 8-hour average carbon monoxide (CO) concentration was 16 ppm (parts per million). **This exceeds** the USEPA's 8-hr average CO level of 9 ppm in 48% of the households.

#### While-reading Activity



# A. Write 'True' if the statement is correct and 'False' if the statement is incorrect according to the information in the passage.

1. Charcoal is used in urban areas as the second most common fuel for cooking.

2. The use of cleaner fuels such as kerosene and electricity for cooking is almost non-existent in rural areas.

3. In Addis Ababa, households use three times cleaner energy for cooking when compared to rural areas.

4. Children and caretakers, mostly mothers and grandmothers, are exposed to high concentrations of indoor air pollution in urban Ethiopia.

5. The access to electricity among urban dwellers is much higher compared to their rural counterparts.

#### Lesson 7

#### **Reference Questions**

#### B. What do the words in bold type refer to in the text?

1. ..... its (Para. 1, line 5): \_\_\_\_\_

2. .... their (Para. 2, line 2): \_\_\_\_\_

3. It ... (Para. 3, line 4):

4. This ... (Para. 4, line 3): \_\_\_\_\_

5. This (Para. 5, line 2): \_\_\_\_



#### C. Vocabulary

The following words are written in **bold** in the reading text. Write their contextual meanings in your exercise book.

- 1. fuel
- 2. counterparts \_\_\_\_\_
- 3. reduction
- 4. pollutant
- 5. exceeds

#### Lesson 8

#### **Post-reading Activity**

There are ways to reduce air pollution:

- Riding a bike or walking instead of driving
- Taking a bus
- Buying a car that has greater fuel efficiency
- •Turning off lights and appliances when they are not in use
- •Using energy efficient light bulbs and appliances
- •Buying fewer things that are manufactured

Write a short paragraph individually on your contribution to clean the air and report to the class.

#### **Listening II**

Lesson 9

#### **Pre-listening Activity**

A. Discuss the following questions in groups of three before you listen to the listening text.

- 1. What are the causes of air pollution in Ethiopia?
- 2. Is air pollution a problem in Ethiopia?

#### **Unit 6** AIR POLLUTION

B. What do	o the followi	ng words	mean?		
burden	exposure	allergic	tuberculosis	pneumonia	seeking
about.	to the follow ening Activ		e and guess wh	at the listenin	ng text will
A B C	1. What is a A. asthma	the second B. pneu	d choose the congreatest cause of monia C. co	of death? Common cold	D. fllu
<ul><li>A. tubercul</li><li>3. According</li><li>infections, and</li><li>A. lack of a memory</li></ul>	osis B. p ag to the read and asthma h awareness B.	oneumonia ing text, di ave a direc poor econo	or air quality. C. asthma iseases like tube ct link with omic backgroun	rculosis, respin  d C. poor ai	ratory tract r quality D
A. very low 5. The effect	B. very ets of living r ory symptom	high high hear busy h	ospital treatmer C. low D. ighways is/are _ gic sensitization	high	
C. pneumor	nia symptom	s D	lung cancer se	nsitization	

#### Lesson 10

#### **Post-listening Activity**

# Write a summary on the problem of air pollution in Ethiopia based on the following outline:

- •Living near a high way
- •Cause of lower respiratory infection and pulmonary disease
- •Tuberculosis due to poor air quality
- Respiratory tract infection due to air pollution
- Asthma due to air pollution

### **Reading II**

#### Lesson 11

#### **Pre-reading Activity**

# Before you read to the text, work in pairs and share your answers to the following questions:

- 1. What are the main contributors to air pollution in Ethiopia?
- 2. How do industries contribute to air pollution?

#### Does industry contribute to Ethiopia's air pollution?

Most of Ethiopia's industry is classed as being agro-based as it contributes to well over 50 per cent of the country's GDP. Due to its location, the industry experiences favourable weather conditions which are ideal to support its agricultural businesses - items such as beverages and livestock products which include eggs, milk and meat, textiles and leather. It also produces apparel leather and processed meat products both for the home and export markets. Ethiopia's cash crop industry accounts for approximately 60 per cent of employment for its workers. The products vary from coffee to spices, beeswax to honey, fruit, flowers and vegetables, to name but a few. Ethiopian coffee is well-known and traded throughout the world, and its production provides employment for over 15 million workers. There are plans to increase production to over US\$ 2 billion by 2020.

Ethiopia has a growing construction industry which shows an 11.6 per cent annual rate of growth. Both residential and non-residential constructions continue to grow, thus creating more employment. The industry has been able to build low-cost homes for the benefit of low-income households.

#### While-reading Activity

Complete the following table based on the information in the reading text.

Some of the indu	Some of the industries contribute to Ethiopia's air pollution.					
Name of the	products	Name of the	products			
industry		industry				
Agro-based		Cash crop in-				
industry		dustry				

#### Lesson 12

#### **Post-reading Activity**

- Do you know other industries which contribute to Ethiopia's air pollution? Mention their names and products.
- What should these industries do to reduce air pollution?

Ask an expert/refer from the library/online resources about the problem of air pollution caused by small factories and industries and their solutions, and then present what you find to the class.

## **Section IV: Grammar**

#### Lesson 13

#### **Active and Passive Voice**

#### **A.** Change the following sentences in the active voice into the passive voice. Example:

He helps us. (Active)

We are helped by him. (Passive)

- 1. Doctors treat patients.
- 2. Teachers teach students.
- 3. Parents bring up children.
- 4. We love our country.
- 5. Masons build houses.
- 6. Carpenters make furniture.
- 7. Mechanics repair cars.



# Read the following text about how sentences in the Simple Present Active Voice are changed into Passive Voice.

When the active verb is in the Simple Present Tense, we make passive verb forms with **is/am/are** + the **past participle** form of the verb. Note that the object of the active verb becomes the subject of the passive verb. The subject of the active verb becomes the object of the passive verb. However, in most cases, the object is not mentioned in the passive voice.

She writes a story. (Active) (Subject – She; verb – writes; object – a story)

We have already learned that the object of the active verb becomes the subject of the passive verb. Therefore, when we change the above sentence into the passive, 'a story' becomes the subject.

A story is written by her. (passive)

She adores kids. (Active) (Subject - she; verb - adores; object - kids)

Kids are adored by her. (Passive)

#### **B.** Rewrite the given sentences in passive voice.

- 1. Tesfaye watches films.
- 2. The people speak English.
- 3. We play volleyball.
- 4. They sing a song.
- 5. She takes photos.
- 6. Tirfie does the housework.
- 7. The policemen help the children.
- 8. Mom waters the flowers.

#### Lesson 14

#### **The Present Continuous Active and Passive**

# Rewrite the sentences in the active into the passive. Example:

Ali is drinking a cup of tea.

A cup of tea is being drunk by Ali.

- 1. Anteneh is washing the car.
- 2. My mother is milking the cows.
- 3. His sister is taking a picture of him.

#### **Unit 6 | AIR POLLUTION**

- 4. I am writing a poem.
- 5. They are not playing football.
- 6. Kebede is not wearing a suit.
- 7. Is she preparing the party?
- 8. Are they talking about the meeting?

Active sentences in the Present Continuous Tense have the following structure:

Subject + is/are/am + -ing form of the verb + object.

Passive sentences in the Present Continuous Tense have the following structure:

**Object of the active sentence** + **is/are/am** + **being** + **past participle** form of the verb + **by** + **subject of the active sentence**.

#### Examples are given below.

Active: I am reading a story.

**Passive:** *A story is being read by me.* 

Active: The engine is driving the train.

**Passive:** *The train is being driven by the engine.* 

Active: She is singing a song.

Passive: A song is being sung by her.

Active: The carpenter is making furniture.

**Passive:** Furniture is being made by the carpenter.

# How do we change active sentences into passive when the verb is followed by a preposition? Read the following sentence:

My mother is talking to a stranger.

Here the noun 'a stranger' is the object of the preposition 'to', and not the verb 'talking'. But this sentence can be changed into the passive:

Passive: A stranger is being talked to by my mother.
Active: The children are laughing at the old beggar.
Passive: The old beggar is being laughed at by the children.
Active: I am waiting for him.
Passive: He is being waited for by me.



# Fill in the spaces with words to complete the Passive form of each sentence in the Present Continuous. The agent preposition 'by' is not required. Example:

They are discussing the case right now. (Active) The case is being discussed right now. (passive)

- 1. They are putting the books in the wrong place. The books..... in the wrong place. 2. They are closing a lot of night clubs in this area due to the noise. A lot of night clubs.....in this area due to the noise. 3. The dentist is doing some work on my teeth. Some work .....on my teeth. 4. The local council are pulling down the old flats around here. The old flats.....around here. 5. Somebody is using the coffee machine just now. The coffee machine.....just now. 6. They are building a motorway across our land. A motorway.....across our land. 7. Are the police watching that person? Is that person....? 8. Can you tell me if they are opening the pool now? Can you tell me if the pool.....now? 9. Nobody is dealing with this problem. This problem ..... with.
- 10. They are not cutting down these trees in the end.

These trees ..... in the end.

#### Lesson 15

#### A. Learn how to change <u>negative</u> sentences into the passive.

When a negative sentence is changed into the passive, '**not**' will come between **is/am/are** and '**being'**.

Active: She is not writing a story.

Passive: A story is **not** being written by her.

#### **Unit 6 | AIR POLLUTION**

# **B.** Study how to change an <u>interrogative</u> sentence into the passive and do the activities below.

The passive forms of these sentences will begin with the verb to be (is/am/are).

When the active sentence begins with a question word such as, **when**, **whose**, **why**, **which** and **how**, the passive sentence will also begin with a question word. When the active sentence begins with **who** or **whose**, the passive sentence will begin with **'by whom'** or **'by whose'**. When the active sentence begins with **whom**, the passive sentence will begin **'with who'**.

#### **Example:**

Active: Are the masons building a house? (Active)

Passive: Is a house being built by the masons? (Passive)

1. Active: Who is waiting for you?

**Passive:** .....?

2. Active: Whom are you waiting for?

**Passive:** .....?

3. Active: Why is he not learning his lessons?

**Passive**: .....?

4. Active: Whose father is helping you?

**Passive:** .....?

## **Section V: Writing**

#### Lesson 16

Match causes of air pollution with their effects and then write a paragraph with the complete sentences you have created.

Causes of air pollution	Effects of air pollution
the burning of fossil fuels	heart disease
industrial emissions	lung cancer
indoor air pollution	respiratory disease
wildfires	damages to people's nerves, kid-
microbial decaying process	neys, liver and other organs
transportation	
open burning of garbage waste	

#### Assessment

#### 1. Reading

Your teacher will give out a short reading text on air pollution and ask you some questions. Write your answers in your exercise book. Answer the following questions based on your reading of the passage.

1. A university study suggests that up to 40% of the world's premature deaths are caused by \_\_\_\_\_\_.

2. regions are often contaminated with air pollution.

- 3. What do open windows and fans that extract smoke provide?
- 4. The article implies that most of China's air pollution is caused by \_\_\_\_\_
- 5. According to the article, where is cancer the leading cause of death?

#### 2. Speaking

Your teacher will ask you to give your opinion about the causes and effects of air pollution. The teacher will also ask you to support your answer with facts. Use information from the Unit and the short text on air pollution given to you by the teacher to answer the following questions:

- What are the causes of air pollution?
- What causes indoor air pollution?
- What are the effects of outdoor air pollution?

Write your answers in your exercise book and use them when you speak to the class.



# HARD WORK

W O

#### **Learning outcomes**

#### At the end of this unit, learners will be able to:

- identify the main ideas and important details from the listening text.
- identify the main ideas and supporting details of the reading text .
- identify and extract the main ideas and details from the reading and/or listening text.
- produce a written response based on textual information (listening and reading texts).
- discriminate meanings of words as used in the texts( listening and reading texts)
- define /tell new words related to hard work.
- use new vocabulary words correctly in a sentence and comprehend their meaning in the texts.
- orally express opinions and attitudes; express agreement and disagreement.
- write their own sentences using new words learnt from the texts .
- write a paragraph that express argument stating evidence, examples and support.
- use and differentiate between direct and indirect speech and
- use the past perfect tense correctly and effectively

## **Section I: Listening**

#### Lesson 1

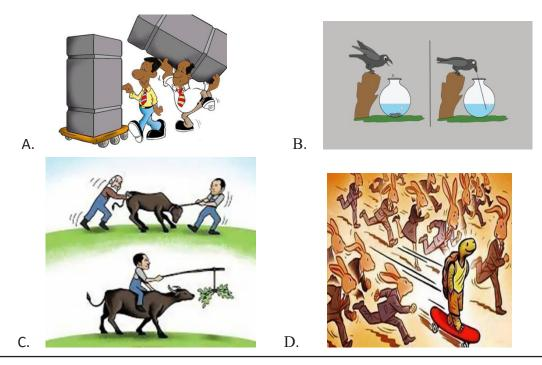
**Pre-listening Activity** 



A. Answer the following questions in pairs.

- Are you exclusively engaged in your studies?
- 2. What specific things do you do in your class?
- 3. What do you like most about your studies/your subjects?
- 4. What are the most interesting and most difficult parts of your student life?
- 5. Can you tell us some characteristics of hardworking people? Students? Teachers?

B. Examine the following diagrams and decide which of the pictures represents smart work and which hard work. Why? What does smart work constitute? What does hard work constitute?



#### C. Vocabulary

Read the following words slowly. You may use an English-English dictionary for more information.


hard work	beneficial/benefit	achieve/achievement		
persist/persistent	patience	fortune		
154 Ethiopian Grade 6, English Student Book				

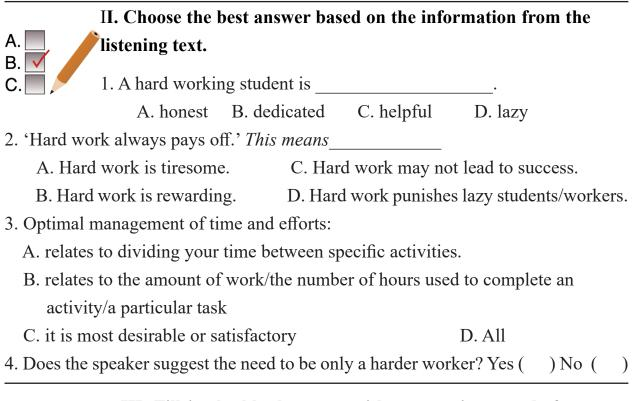
155

#### Listening 1 While-listening Activity

Listen to a text on Hard Work and answer the questions that follow.

I. List down qualities of hardworking people in general according to the information in the listening text.







III. Fill in the blank spaces with appropriate words from the text (No. 5) and give a complete response (N<u>os.</u> 6 and 7).

5. Hard work needs \_\_\_\_\_\_ and \_\_\_\_\_.

6. What is the sign of being a hard worker?

7. What are the benefits of hard work?



IV. Write True or False based on the listening text. Write the answers in your exercise book.

8. Hard work demands wanting fast results.

9. There is no short cut to success.

10. Hardworking people believe in the product.

#### Lesson 2

#### VOCABULARY

A. The following words under Column 'A' are taken from the listening text. Find their contextual meaning from Column 'B'.

	Column A	Column B
1	absurd	A. do/does not work; lazy
2	distressed	B. to delay doing something until later
3	lazy	C. a thing that diverts someone's attention
4	height	D. very unhappy, worried, or upset
5	optimal	E. unreasonable, completely stupid, illogi-
		cal, inappropriate or impossible to believe
6	pays off	F. not willing to work or do any activity
		that needs effort
7	idle	G. high level of activity or success
8	procrastinate	H. best or most favourable
9	distraction	I. brings some benefit



## B. Fill in the blank spaces with words given in the box below.

height	lazy	optima	idle
pay off	distressed	distraction	

1. Under \_\_\_\_\_\_ conditions, these plants grow quite tall.

2. An example of \_\_\_\_\_\_ is the top achievement of someone's career.

3. They were given ample time to study, but he was too \_\_\_\_\_\_ to read.

4. The student was \_\_\_\_\_ by his exam result, 45 out of 100, which

was the least from the rest of the class!

5. All those weeks of studying will \_\_\_\_\_\_ when you take the exam.

6. Many students were made \_\_\_\_\_\_as the schools closed down due

to the Covid 19 pandemic.

7. We have work to do and it is essential that there are no \_



Lesson 3

#### **Listening 2**



A. Listen to a text on Smart Work and answer the questions that follow.

While-listening Activity

1. Fill out the table with information from the listening texts.

Hard work	Smart work
-	-
	-
-	-

- 2. What is the difference between hard work and smart work?
- 3. Which is better hard work or smart work?



#### **B.** Write True or False based on the listening text.

4. Achievement without hard work is impossible.

- 5. Hard work is more important than smart work.
- 6. Smart work is more important than hard work.
- 7. Do you agree to the following statement?

"Don't only be a hard worker; be both a hard worker and a smart worker."

#### VOCABULARY

A. The following words under Column 'A' are taken from the listening text (2). Find their contextual meaning from Column 'B'.

	A	<u>B</u>
1	exclusive	A. succeed in doing or completing something
2	dual role	B. something that you hope to achieve
3	deny/denying	C. an attempt to do something; activity done towards an aim
4	master	D. strong and powerful emotion
5	fruit	E. be unsuccessful; not do well enough

6	ensure	F. a state of being fully informed about or a description or an indication of what something is like
7	precious	G. strongly wished for or wanted
8	desired	I. rare or very necessary and not to be wasted
9	picture	J. make certain that something happens or is done
10	fail	K. the result or reward of work or activity
11	passion	L. to learn something thoroughly so that you know it
12	effort	M. refuse to admit the truth or existence of something
13	goals	N. consists of two roles, aspects, elements
14	accomplish	O. limited to a particular person, thing, or group and not shared with others



158

B. Fill in the blank spaces with words given in the box below.

picture	precious	exclusive	accomplish
dual role	deny	master	fruits
ensures	desired	fail	passions
effort	goal		

- 1. My friends had a rather distorted \_\_\_\_\_\_ of my life.
- 2. Human skills are the nation's most \_\_\_\_\_\_ resource.
- 3. The road is for the \_\_\_\_\_\_ use of residents.
- 4. We didn't \_\_\_\_\_ much at work this week.
- 5. I had the \_\_\_\_\_\_ of director and English teacher.
- 6. Officials continue to \_\_\_\_\_\_ that drug use is widespread in the sport sector.
- 7. She never managed to \_\_\_\_\_\_ the Greek language.
- 8. She enjoyed the \_\_\_\_\_\_ of her hard work.
- 9. Our new system \_\_\_\_\_\_ that everyone gets paid.
- 10. Foreign donations abroad did not have the \_\_\_\_\_\_ effect.
- 11. Most people who try to lose weightdismally.

12. \_\_\_\_\_ run high when marriages break up and children are involved.

13. I have made an \_\_\_\_\_\_ to drink less tea and coffee.

14. Our \_\_\_\_\_\_ is to provide a good standard of education.

#### **Post-listening Activity**

Answer the following questions first individually and then in groups of four or five.

1. What is your opinion on the topic of hard work in contrast to smart work?

2. What do you do when you have to choose between hard work and smart work? You may be asked to share it with the rest of the class. Be prepared!

# Put a tick ( $\sqrt{}$ ) in the right column of the table: Hard Work (HW), Smart Work (SW), or both?

	<b>Description of Work Type</b>	HW	SW	HW& SW
1	Haimanot works long hours to complete			
	her work without any short cuts. She gets			
	good results but she found the process			
	is long and stressful. She decided to get			
	the same results but with planning and			
	prioritization of tasks. In school, the trend			
	of examination questions for the grade six			
	national examinations is repetitive. The			
	questions asked in the last few years would			
	be asked again. She realized this after			
	her first semester and she has learnt this			
	from her elder brothers and sisters. Since			
	then, for the examinations, she would			
	only study the previous 5 years' grade six			
	national exam questions. For the rest of			
	the semester, she said, she would focus			
	on studying everything else. Therefore,			
	she works to study all the textbooks for			
	her own knowledge to score well in the			
	examinations.			

<ul> <li>2 Student Bala: I cannot concentrate on one work/task for long periods of time. I'd rather work to achieve more in short time spans. I have developed my own process to work: as soon as I am assigned a task/homework/ assignment, I spend 15 minutes researching about the same. Then, I take 5-10 minutes to note down any questions that I might have. Over the next 20 minutes, I try to break down my task into: 1) actionable steps to be taken 2) the goal to be achieved. If the teacher has a few minutes to spare, then I try to get clarity on my questions. If not, I focus on steps which I have the most clarity on and start there. It allows me to start homework/an assignment feeling focused and positive. In order to be more productive, I have short breaks in between my work to stay engaged.</li> <li>3 Student Ujullu works towards having improved average scores in all of his grade six subjects. He works on his assignments and then studies three different subjects, be it mathematics or science, through memorization He reads his math notes and explanations from the text books as many times as possible until he under-stands how to go about itthe way he mediate for the work to go about itthe way he</li> </ul>				
<ul> <li>work to achieve more in short time spans. I have developed my own process to work: as soon as I am assigned a task/homework/ assignment, I spend 15 minutes researching about the same. Then, I take 5-10 minutes to note down any questions that I might have. Over the next 20 minutes, I try to break down my task into: 1) actionable steps to be taken 2) the goal to be achieved. If the teacher has a few minutes to spare, then I try to get clarity on my questions. If not, I focus on steps which I have the most clarity on and start there. It allows me to start homework/an assignment feeling focused and positive. In order to be more productive, I have short breaks in between my work to stay engaged.</li> <li>3 Student Ujullu works towards having im- proved average scores in all of his grade six subjects. He works on his assignments and then studies three different subjects, be it mathematics or science, through memorization He reads his math notes and explanations from the text books as many times as possible until he under- stands how to go about itthe way he</li> </ul>	2	Student Bala: I cannot concentrate on one		
I have developed my own process to work:         as soon as I am assigned a task/homework/         assignment, I spend 15 minutes researching         about the same. Then, I take 5-10 minutes         to note down any questions that I might         have. Over the next 20 minutes, I try to         break down my task into: 1) actionable         steps to be taken 2) the goal to be achieved.         If the teacher has a few minutes to spare,         then I try to get clarity on my questions. If         not, I focus on steps which I have the most         clarity on and start there. It allows me to         start homework/an assignment feeling         focused and positive. In order to be more         productive, I have short breaks in between         my work to stay engaged.         3         Student Ujullu works towards having im-         proved average scores in all of his grade         six subjects. He works on his assignments         and then studies three different subjects,         be it mathematics or science, through         memorization He reads his math notes         and explanations from the text books as         many times as possible until he under-         stands how to go about itthe way he		work/task for long periods of time. I'd rather		
<ul> <li>as soon as I am assigned a task/homework/ assignment, I spend 15 minutes researching about the same. Then, I take 5-10 minutes to note down any questions that I might have. Over the next 20 minutes, I try to break down my task into: 1) actionable steps to be taken 2) the goal to be achieved. If the teacher has a few minutes to spare, then I try to get clarity on my questions. If not, I focus on steps which I have the most clarity on and start there. It allows me to start homework/an assignment feeling focused and positive. In order to be more productive, I have short breaks in between my work to stay engaged.</li> <li>3 Student Ujullu works towards having im- proved average scores in all of his grade six subjects. He works on his assignments and then studies three different subjects, be it mathematics or science, through memorization He reads his math notes and explanations from the text books as many times as possible until he under- stands how to go about itthe way he</li> </ul>		work to achieve more in short time spans.		
assignment, I spend 15 minutes researching         about the same. Then, I take 5-10 minutes         to note down any questions that I might         have. Over the next 20 minutes, I try to         break down my task into: 1) actionable         steps to be taken 2) the goal to be achieved.         If the teacher has a few minutes to spare,         then I try to get clarity on my questions. If         not, I focus on steps which I have the most         clarity on and start there. It allows me to         start homework/an assignment         focused and positive. In order to be more         productive, I have short breaks in between         my work to stay engaged.         3         Student Ujullu works towards having im-         proved average scores in all of his grade         six subjects. He works on his assignments         and then studies three different subjects,         be it mathematics or science, through         memorization He reads his math notes         and explanations from the text books as         many times as possible until he under-         stands how to go about itthe way he		I have developed my own process to work:		
<ul> <li>about the same. Then, I take 5-10 minutes to note down any questions that I might have. Over the next 20 minutes, I try to break down my task into: 1) actionable steps to be taken 2) the goal to be achieved. If the teacher has a few minutes to spare, then I try to get clarity on my questions. If not, I focus on steps which I have the most clarity on and start there. It allows me to start homework/an assignment feeling focused and positive. In order to be more productive, I have short breaks in between my work to stay engaged.</li> <li>3 Student Ujullu works towards having im- proved average scores in all of his grade six subjects. He works on his assignments and then studies three different subjects, be it mathematics or science, through memorization He reads his math notes and explanations from the text books as many times as possible until he under- stands how to go about itthe way he</li> </ul>		as soon as I am assigned a task/homework/		
<ul> <li>to note down any questions that I might have. Over the next 20 minutes, I try to break down my task into: 1) actionable steps to be taken 2) the goal to be achieved. If the teacher has a few minutes to spare, then I try to get clarity on my questions. If not, I focus on steps which I have the most clarity on and start there. It allows me to start homework/an assignment feeling focused and positive. In order to be more productive, I have short breaks in between my work to stay engaged.</li> <li>3 Student Ujullu works towards having im- proved average scores in all of his grade six subjects. He works on his assignments and then studies three different subjects, be it mathematics or science, through memorization He reads his math notes and explanations from the text books as many times as possible until he under- stands how to go about itthe way he</li> </ul>		assignment, I spend 15 minutes researching		
<ul> <li>have. Over the next 20 minutes, I try to break down my task into: 1) actionable steps to be taken 2) the goal to be achieved. If the teacher has a few minutes to spare, then I try to get clarity on my questions. If not, I focus on steps which I have the most clarity on and start there. It allows me to start homework/an assignment feeling focused and positive. In order to be more productive, I have short breaks in between my work to stay engaged.</li> <li>3 Student Ujullu works towards having im- proved average scores in all of his grade six subjects. He works on his assignments and then studies three different subjects, be it mathematics or science, through memorization He reads his math notes and explanations from the text books as many times as possible until he under- stands how to go about itthe way he</li> </ul>		about the same. Then, I take 5-10 minutes		
break down my task into: 1) actionable         steps to be taken 2) the goal to be achieved.         If the teacher has a few minutes to spare,         then I try to get clarity on my questions. If         not, I focus on steps which I have the most         clarity on and start there. It allows me to         start homework/an assignment feeling         focused and positive. In order to be more         productive, I have short breaks in between         my work to stay engaged.         3         Student Ujullu works towards having im-         proved average scores in all of his grade         six subjects. He works on his assignments         and then studies three different subjects,         be it mathematics or science, through         memorization He reads his math notes         and explanations from the text books as         many times as possible until he under-         stands how to go about itthe way he		to note down any questions that I might		
steps to be taken 2) the goal to be achieved.         If the teacher has a few minutes to spare,         then I try to get clarity on my questions. If         not, I focus on steps which I have the most         clarity on and start there. It allows me to         start homework/an assignment feeling         focused and positive. In order to be more         productive, I have short breaks in between         my work to stay engaged.         3         Student Ujullu works towards having improved average scores in all of his grade         six subjects. He works on his assignments         and then studies three different subjects,         be it mathematics or science, through         memorization He reads his math notes         and explanations from the text books as         many times as possible until he under-         stands how to go about itthe way he		have. Over the next 20 minutes, I try to		
If the teacher has a few minutes to spare, then I try to get clarity on my questions. If not, I focus on steps which I have the most clarity on and start there. It allows me to start homework/an assignment feeling focused and positive. In order to be more productive, I have short breaks in between my work to stay engaged.         3       Student Ujullu works towards having improved average scores in all of his grade six subjects. He works on his assignments and then studies three different subjects, be it mathematics or science, through memorization He reads his math notes and explanations from the text books as many times as possible until he understands how to go about itthe way he		break down my task into: 1) actionable		
then I try to get clarity on my questions. If         not, I focus on steps which I have the most         clarity on and start there. It allows me to         start homework/an assignment feeling         focused and positive. In order to be more         productive, I have short breaks in between         my work to stay engaged.         3         Student Ujullu works towards having im-         proved average scores in all of his grade         six subjects. He works on his assignments         and then studies three different subjects,         be it mathematics or science, through         memorization He reads his math notes         and explanations from the text books as         many times as possible until he under-         stands how to go about itthe way he		steps to be taken 2) the goal to be achieved.		
not, I focus on steps which I have the most clarity on and start there. It allows me to start homework/an assignment feeling focused and positive. In order to be more productive, I have short breaks in between my work to stay engaged.         3       Student Ujullu works towards having im- proved average scores in all of his grade six subjects. He works on his assignments and then studies three different subjects, be it mathematics or science, through memorization He reads his math notes and explanations from the text books as many times as possible until he under- stands how to go about itthe way he		If the teacher has a few minutes to spare,		
clarity on and start there. It allows me to start homework/an assignment feeling focused and positive. In order to be more productive, I have short breaks in between my work to stay engaged.         3       Student Ujullu works towards having improved average scores in all of his grade six subjects. He works on his assignments and then studies three different subjects, be it mathematics or science, through memorization He reads his math notes and explanations from the text books as many times as possible until he understands how to go about itthe way he		then I try to get clarity on my questions. If		
start homework/an assignment feeling         focused and positive. In order to be more         productive, I have short breaks in between         my work to stay engaged.         3         Student Ujullu works towards having im-         proved average scores in all of his grade         six subjects. He works on his assignments         and then studies three different subjects,         be it mathematics or science, through         memorization He reads his math notes         and explanations from the text books as         many times as possible until he under-         stands how to go about itthe way he		not, I focus on steps which I have the most		
focused and positive. In order to be more productive, I have short breaks in between my work to stay engaged.       3         3       Student Ujullu works towards having improved average scores in all of his grade six subjects. He works on his assignments and then studies three different subjects, be it mathematics or science, through memorization He reads his math notes and explanations from the text books as many times as possible until he understands how to go about itthe way he		clarity on and start there. It allows me to		
productive, I have short breaks in between         my work to stay engaged.         3         Student Ujullu works towards having improved average scores in all of his grade         six subjects. He works on his assignments         and then studies three different subjects,         be it mathematics or science, through         memorization He reads his math notes         and explanations from the text books as         many times as possible until he understands how to go about itthe way he		start homework/an assignment feeling		
my work to stay engaged.         3         3         Student Ujullu works towards having improved average scores in all of his grade six subjects. He works on his assignments and then studies three different subjects, be it mathematics or science, through memorization He reads his math notes and explanations from the text books as many times as possible until he understands how to go about itthe way he		focused and positive. In order to be more		
3 Student Ujullu works towards having im- proved average scores in all of his grade six subjects. He works on his assignments and then studies three different subjects, be it mathematics or science, through memorization He reads his math notes and explanations from the text books as many times as possible until he under- stands how to go about itthe way he		productive, I have short breaks in between		
proved average scores in all of his grade six subjects. He works on his assignments and then studies three different subjects, be it mathematics or science, through memorization He reads his math notes and explanations from the text books as many times as possible until he under- stands how to go about itthe way he		my work to stay engaged.		
six subjects. He works on his assignments and then studies three different subjects, be it mathematics or science, through memorization He reads his math notes and explanations from the text books as many times as possible until he under- stands how to go about itthe way he	3	Student Ujullu works towards having im-		
and then studies three different subjects, be it mathematics or science, through memorization He reads his math notes and explanations from the text books as many times as possible until he under- stands how to go about itthe way he		proved average scores in all of his grade		
be it mathematics or science, through memorization He reads his math notes and explanations from the text books as many times as possible until he under- stands how to go about itthe way he		six subjects. He works on his assignments		
memorization He reads his math notes and explanations from the text books as many times as possible until he under- stands how to go about itthe way he		and then studies three different subjects,		
and explanations from the text books as many times as possible until he under- stands how to go about itthe way he		be it mathematics or science, through		
many times as possible until he under- stands how to go about itthe way he		memorization He reads his math notes		
stands how to go about itthe way he		and explanations from the text books as		
		many times as possible until he under-		
manufacture in the descent of the de		stands how to go about itthe way he		
reads social studies. He does not go to bed		reads social studies. He does not go to bed		
before midnight.		before midnight.		



Answer the following questions in complete sentences, first individually and then discuss in groups of three or four.

3. Which do you prefer over the other: hard work or smart work? Why?

4. What do you think is more important: hard work or

smart work?

5. Would you consider yourself a hard worker or a smart worker?



161

## **Section II: Speaking**

#### Lesson 5

#### **Expressing opinion**

Rehearse the notes below slowly with an intention of recalling as many of them as possible. Then, you will have pair and small-group work.

Stating opinion	Asking for opinion
*In my opinion	*What's your idea?
*The way I see it	*What are your thoughts on all
	of this?
*If you want my honest opinion	*How do you feel about that?
*According to Bereket	* Do you have anything to say
	about this?
*As far as I'm concerned	*What do you think?
*If you ask me	*Do you agree?

**Activity I:** In pairs, recall as many phrases/expressions of stating an opinion and asking for an opinion. Work in turns.

#### Lesson 6

Expressions of agreement:	Expressing disagreement
*I agree with you 100 percent.	* I don't think so.
*That's so true.	* I'm afraid I disagree.
*That's for sure.	* (strong) I totally disagree.
<i>*You're absolutely right.</i> opposite.	* <i>(strong)</i> I>d say the exact
*Absolutely.	* That's not always true.
*That's exactly how I feel.	* No, I'm not so sure about that.

#### Activity II: Review/Revise useful phrases or vocabulary on agreement.

Read and reread (rehearse) the expressions listed above. Then, work in pairs. Your partner covers the expressions with his/her **palm** and asks you to recall the phrases or expressions listed. Tell him or her.

Activity III: Review/Revise useful phrases or vocabulary on disagreement.

**Activity IV:** Individual work: Agreeing and disagreeing with statements You are given three situations. Write down your individual answers. Identify the right phrases for agreement and disagreement.

- 1. Hard work is more important than luck.
- 2. Hard work is more important than smart work.
- 3. Money is more important than hard work.

#### Lesson 7



#### **Activity 3: Pair work**

Now talk to your partner using expressions of opinion, agreement, and disagreement. Your partner shall respond to you with appropriate expressions of agreement and disagreement.



#### Activity 4: Small-group work

Work in a group of four or five. Use the statements given to practise the target phrases and statements for asking for opinions, stating opinions, expressing agreement, and

expressing disagreement.

#### Lesson 8

#### **Activity 5: Whole-class discussion**

Some people believe that success is about hard work and determination. Others think that success has a connection with money and personal appearance. Discuss both views. Give your opinion and some of your own experiences or observations. You express your opinions using some of the phrases (phrases/expressions of expressing agreement and disagreement) studied.



## **Section III: Reading**

#### Lesson 9

#### **Pre-reading Activity**

#### A. Answer the questions below before you read the passage.

1. What does a hardworking student mean? A hardworking businessperson? A hardworking athlete?

2. Have you heard about Haile Gebresillasie? Is he an athlete or a businessman now?

- 3. Do you know these words?
  - ➤ athlete
  - businessperson/businessman/businesswoman
  - ➤ entrepreneur

B. The following are common words used to describe someone who works hard. Which ones do you think would be used in the following passage? Put a cross (X) next to the words. Read quickly through the text to check whether your guesses were right.

• conscientious ( )	• tireless ( )	• patient ( )
• diligent ()	• productive ( )	• hardworking ( )
• industrious ()	• committed ( )	• disciplined ( )

#### While-reading Activity

#### A. Read the text below and answer the questions that follow.

#### Hard Work

1. Haile Gebrselassie is the most famous man in Ethiopia. He was born on April 18, 1973 in Asella, Arsi Province, Ethiopia. One of ten children, he watched his father farm wheat and maize and tend to his cows and sheep. His parents had poor backgrounds. **He** used to run barefoot 10km to school every day, carrying his school books. While in high school, a 14-year-old Haile pleaded with his teachers to compete in the local marathon. He was the youngest in the competition, but was at least 60 metres ahead of the rest when he eventually won. The prize was a dollar. Overnight, he became a school hero.

2. Haile moved to Addis Ababa as a 15-year-old and lived with his brother, Tekeye, who was a marathon runner, borrowed his shoes, and entered a marathon - the Abebe Bikila Marathon - finishing 99th in two hours and 48 minutes. Haile said his first race was a 1,500m school race. Although he was younger than the other competitors, he started off fast and held on to win. As a youngster, **his** big running hero was fellow Ethiopian Abebe Bikila - who won Olympic gold in 1960. Haile is an Olympic and world champion. He has won major titles at all distances from 1500 metres to the marathon. During his career, he broke 27 world records and is widely considered one of the greatest distance runners of all time. In 2000, Haile successfully defended his 10,000 metre title and defeated Paul Tergat in the margin of 0.09 seconds - the closest of all **their** titanic battles, according to reports of journalists.



On September 25, 2000, Haile narrowly beating the great Paul Tergat in Sydney, Australia

3. Asked about how he manages to retain the enthusiasm to keep training and racing into his 40th year, Haile replied: "You know, there is no secret. I am just always very careful when I'm training. All athletes need three things: commitment, discipline, and hard work. Without **that**, it's hard to keep running for a long time." Haile's training philosophy is training hard at a steady pace. He likes to train at Entoto, Addis Ababa, because at 3,000m altitude, **it** is perfect for long distance running.

4. Haile Gebreselassie announced his retirement from competitive running in May 2015 and focused more on his businesses in Ethiopia. Haile is now one of Ethiopia's most successful businesspeople and **busy entrepreneurs**. He employs over 3,000 people in several businesses; he is involved in real estate projects; and he owns four hotels and a coffee plantation. Haile's burgeoning businesses are so many and so varied. He owns Marathon Motors, a vehicle business that also assembles and distributes Hyundai cars, which recently rolled off the first electric car from its assembly plant. The company assembles 36 cars per day.





The Newest Haile Resort, Adama

5. Haile Hotels and Resorts is situated in various parts of Ethiopia. It was established in 2010, by opening Haile Resort in Hawassa. Since then, the company has increased its destinations to four, by opening Haile Hotel Shashemene, Ziway Resort, and Yaya Africa Athletics Village. He gets an income of not less than 30 million Birr a month only from the hotel and real estate business; it doesn't include the car business. "My business and what's happening now is the result of 25 years," he told the journalist at an interview. Haile also has coffee plantations, a cinema hall, gymnasiums, and schools. Coffee farming in 1,500 hectares of land has already proven to be a lucrative business. The coffee plantation has created jobs for about 600 people.

6. Haile Gebreselassie tells the secret behind his business success: "In business, you have to plan and wait. What I learnt is patience. A marathon is like a two-hour-plus of running. The 10,000m is less than 30 minutes. The same thing when I switch from running to business - I learnt more patience." He strongly believes that discipline is the most important part. "Without discipline, you can't achieve anything; talent alone is not enough," said Haile.

1. One of the following words does not describe Haile's engagement in business. Which one is it?

- A. diversified B. mixed C. fixed D. varied
- 2. How profitable do you think is Haile's investment on coffee plantations?

3. How old is Haile Resort in Hawassa now?

4. When did Haile focus on marathons and road races in his career?

5. Which of the following adjectives describe Haile based on your reading

of the passage?

patient	negligent	disciplined	talented	busy
inactive	committed	hardwo	orking c	areless

#### B Meaning in context: Fill out the following table with words from the reading text.

	Find a word:	
Para. No.	Meaning	Word used in the text
1	popular or well-known	
2	a competition between runners to see	
	which is the fastest in covering a set	
	distance	
2	an occupation undertaken for a	
	significant period of a person's life with	
	opportunities for progress	
2	won	
4	growing or developing quickly	
5	bringing a lot of money	
4	(of a product) issued from an assembly	
	line or machine	
6	change; an act of changing to or	
	adopting one thing in place of another	

#### C. Write True or False based on the passage.



- 7. Haile belonged to a well-to-do family.
- 8. Haile undermines talent.

9. Haile has a monthly income of about 30 million Birr from all of his

businesses.

#### **D.** Give short answers to the following questions.



- 10. Haile has a precondition for investment. What is it?
- 11. Who is Haile's role model in athletics?

E. References: What do the following words refer to	E. References:	What do	the following	words refer t	:0?
---	----------------	---------	---------------	---------------	-----

1. He (Para. 1) refers to           2 his (Para. 2) refers to	
3 <b>their</b> (Para. 2) refers to	
4 that (Para. 3) refers to	
5 it (Para. 3) refers to	
6. The phrase " <b>busy entrepreneurs</b> " (Para. 4) refers to	

#### Lesson 10

#### **Post-reading Activity**

#### A. Answer the questions below. Discuss your answers in groups of five.

1. Do you agree with Haile's view of success in business in the last paragraph? Why? Why not?

2. Do you know any person who escaped from the yolk of poverty and has become richer or a very successful business person? What qualities of hard work does the person have?

#### B. Read the instruction below and respond accordingly.

Conduct some inquiry by reading newspapers or magazines or asking your teachers, parents, elder brother and sisters, or any person from your neighbourhood and write a brief report. You will discuss in groups about your findings later in class. Your teacher may also ask you to present it to the whole class.

## Reading 2

Before reading the text on 'The Successful Businesswoman', describe and interpret the diagram below.



#### While-reading Activity



A. Write 'True' if the statement is correct and 'False' if the statement is incorrect based on the reading text below.

- 1. Bethlehem was born in rural Ethiopia.
- 2. Bethlehem had a well-to-do family background.
- 3. Sole Rebels products were environmentally friendly.

4. According to the passage, there is no other shoe company in the world certified by the World Fair Trade Organization except for Sole Rebels.

#### The Successful Businesswoman

1. Bethlehem Tilahun was born in the Zenebework area of Addis Ababa. She spent her childhood in **this poor district**. Despite coming from a humble background, she attended public primary and secondary schools, and then went on to study accounting at Unity University. She managed to earn a degree in accounting in 2004 at the age of 24. Her parents worked at a local hospital.

2. As stated, she grew up in a disadvantaged neighbourhood and she had an ambition to fight against unemployment in Addis Ababa. "*I wanted to do something that would give job opportunities to people around me. I immediately thought: I have to start a small business*," she told her interviewer.

169



Bethlehem Tilahun, an Ethiopian entrepreneur who founded Sole Rebels, a footwear company using recycled tires

3. Therefore, after working for a year as an accountant, she decided to quit her job, with one idea in mind: becoming an **entrepreneur**. She **launched** a shoe company using **recycled** tires, a cheap and available raw material. Sole Rebels was **founded** in early 2005. It provided ecologically and economically sustainable jobs for her community. The first two years of the company were not easy, given the challenge to find the best design for its shoes. After two years, she finally managed to find the best design which became successful. In 2012, the brand had stores in 20 countries. Sole Rebels shoes are sold in London and New York. In 2016, the company sold 125,000 pairs of shoes and it had created 1,200 jobs. From its opening until 2018, Sole Rebels had created 1,200 jobs in Ethiopia. At the end of 2015, its international stores **generated** more than 600 jobs in the countries where they are located. With an **annual revenue** of about \$15 million, Sole Rebels is the first African consumer brand to open retail stores around the globe, with locations in 55 countries. According to the passage, **<u>it</u>** is the only **footwear** company on the planet to be certified by the World Fair Trade Organization.

4. The young entrepreneur managed to make her business successful working in partnerships with internationally known business enterprises. In addition to her shoe brand, she also launched «The Republic of Leather », a collection of luxury items made from leather. In 2016/2017, she also launched "Garden of Coffee", in Addis Ababa, which promotes Ethiopian coffees.

5. Bethlehem's entrepreneurial success has earned **her** several distinctions. Among the many, the following can be stated: In 2011, she was chosen by the World Economic Forum as a Young Global Leader; in 2012, she was named as one of "Africa's Top 5 Female Entrepreneurs" by Business Insider; in 2013, she was named as one of the "25 Most Influential Women in Africa" by The Guardian; and in 2014, her company was named the fastest growing African brand company.

#### B. Answer the following questions based on the reading text.

- 1. When did Bethlehem become an entrepreneur?
- 2. At what age did Bethlehem become an entrepreneur?
- 3. How much does Sole Rebels earn in a year?



#### C. References

1... this poor district (Paragraph 1) refers to \_\_\_\_\_

2.... it (Paragraph 3) refers to \_\_\_\_\_

3. ... her (Paragraph 5) refers to \_\_\_\_\_

#### **D.** Matching

# Match the following words in Column 'A' with their meanings in Column 'B'. Write your answer in your exercise book.

Column 'A'	Column 'B'
1. named	A. a strong desire to do or achieve something
2. footwear	B. a person who sets up (creates) a business or businesses
3. revenue	C. to give up employment
4. annual	D. start an enterprise
5. generate	E. use again; convert into reusable material
6. chronic	F. lasting for a long time; difficult to get rid of
7. recycle	G. produce something or cause (something) to be produced
8. launch	H. covering the period of a year; happening every year or
9. quit	once a year
10 .entrepreneur	I. the total income produced; the gross income returned by
	an investment
	J. an item of clothing that is worn on the foot; shoes, sandals,
	etc.
	K. nominated; chosen; selected; mentioned; identified

#### E. Use the words from the box below and complete the sentences.

quit revenue chronic entrepreneur generate

#### Example: She has been <u>named</u> Business Woman of the Year.

1. He was a successful \_\_\_\_\_ and farmer.



#### HARD WORK | Unit 7

- 2. Alemu had lost his parents and had to \_\_\_\_\_ College to raise his little sister.
- 3. The country has a problem of \_\_\_\_\_\_ unemployment and rampant crime.
- 4. This business should \_\_\_\_\_\_ a lot of revenue.
- 5. The factory lost \_\_\_\_\_\_ because of the strike by the workers.

-				
	F. Complete th box.	e following	sentences (1-6)	with words from the
	footwear	ambition	launch	
	annual	chronic	recycled	
1. Niyana's work hard.	is to	become a m	edical doctor. H	er made her
2. Dingamo is	planning to	his	business.	
3. The	plastic is	s made from	a range of waste	e plastics.
4. The organization	zation has a large		_ budget.	
5. Be sure to p	out on the correct		_ to prevent you	urself from injuries.
6 needs.	poverty	remains the	greatest obstac	le to fulfilling children
		jectives desc	ribe Bethlehen	n? Put a tick ( $$ ) in
the parenthes	ses.			

A. lazy	(	)	<b>D.</b> careless ( )	G. ambitious ()
<b>B.</b> successful	(	)	E. optimistic ()	H. pessimistic ()
C. creative	(	)	<b>F.</b> flexible ()	I. hardworking ( )

#### **Post-reading Activity**



# 1. Complete the following summary of the reading text with appropriate words from the passage.

Bethlehem Tilahun was born in the Zenebework area of Addis Ababa. She \_\_\_\_\_\_(1) her childhood in this poor district with neighbors of disadvantaged background. She \_\_\_\_\_\_(2) public primary and secondary schools. She \_\_\_\_\_\_(3) to earn a degree in accounting in 2004 at



Unity University. Bethlehem had an \_\_\_\_\_\_(4) to fight against \_\_\_\_\_\_(5) by creating job opportunities to people around her. Therefore, she \_\_\_\_\_\_(6) her job and became an \_\_\_\_\_\_(7). She launched a shoe company, known as \_\_\_\_\_\_\_(8), using recycled tires, a cheap and available raw material. The first two years of the company were \_\_\_\_\_\_\_(9) in finding best designs for its shoes. After two years, however, she managed to find the best designs. The new designs became \_\_\_\_\_\_(10) and \_\_\_\_\_\_(11) known. The company had created 1200 \_\_\_\_\_\_(12) in Ethiopia. In 2012, the brand had stores in 20 countries. It had an annual \_\_\_\_\_\_(13) of about \$15million. It won certification and several recognitions.

2. Do you know any other successful woman or female? Consider business, sport, science and technology, research or any other career. Write down your answers in sentences. You will have a group discussion and presentation later.

#### Lesson 11



Work in small groups to answer questions and discuss the issue of hard and smart work.

**1.** In which of the following ways do you think you can normally achieve your goals?

2. Which of the following describes hard work?	
D. Through hard work I can achieve my goal.	( )
C. Through being wealthy I can achieve my goal.	(
B. Through being smart I can achieve my goal.	(
A. Through being lucky I can achieve my goal.	(

A. What we have to do to survive	l	)
B. What you do on top of your regular work	(	)
C. What you do after you've fulfilled your duties of every single day	(	)
D. Your school attendance and doing your homework/assignments	(	)
E. The favours you do to your friends/relatives, e.g helping (money, labour, etc.)	(	)
F. What we do on a day-to-day basis	(	)



G. Your obligation to your family (helping your parents: shopping, looking after your young brothers and sisters, cleaning the house, preparing food, fetching water and fire wood, looking after cattle and pets
H. What you do above and beyond your obligation to your family, school, any other routine work

You will use input from the Unit: the listening and reading texts, writing exercises, and other activities. Conduct some research from various sources: the press and media in general, and some books or reading materials. Be ready for classroom presentations and discussions.

## **Section IV: Vocabulary**

#### Lesson 12



I. Now, fill in the blanks as required with the words from the box below.

inactive	idle	careless
lazy	tiring	indifferent

- 1. Physically \_\_\_\_\_\_ people are at risk of developing heart disease.
- 2. Get upstairs and wake that \_\_\_\_\_ brother of yours up!
- 3. Someone who is \_\_\_\_\_\_ does nothing when they should be taking action.
- 4. He is a \_\_\_\_\_\_ student who sits in front of the TV all day.
- 5. The director found the teacher \_\_\_\_\_
- 6. The work was \_\_\_\_\_\_ and tedious.

II. Match the words in Column A with their similar meanings in column B.

	A	<u>B</u>
1	dedicated	A. having a lot of things to do
2	tireless	B. does a lot of different activities
3	industrious	C. always working very hard
4	diligent	D. working very hard without stopping
5	busy	E. continues to do something with a lot of effort or
		energy
6	active	F. constant, devoted, faithful, loyal



III. Fill in the blanks with the most appropriate words given in the box below.

Do not use the same word twice.

hardworking	active	busy	7	
diligent	industrious	tireless	dedicated	
1. The	tea	cher was rew	varded with a 34-	inch TV set.
2. She continues to be	e	in bus	iness.	
3. Parents of young cl	hildren are alwa	iys	·	
4. He read many book	ks. He was a mo	ost	scholar an	d writer.
5. The people are p	eaceful and		, and chiefly	y occupied with
agriculture.				
6. I am very grateful	for your		efforts.	
7. He was very ha	rdworking and	L	to hi	s business.

## **Section V: Grammar**

#### Lesson 13

#### **The Past Perfect Tense**

# Read the following note on the Past Perfect Tense and answer the following questions.

#### **Examples:**

- She had met him before the party.
- The plane had left by the time I got to the airport.

To form the Past Perfect Tense you use the past tense of the verb "to have", which is "had", and add it to the past participle of the main verb.

### Subject + had + past participle = past perfect tense. Form of the Past Perfect Simple:

Affirmative	Negative	Interrogative
I had worked.	I had not worked.	Had I worked?
You had worked.	You had not worked.	Had you worked?



#### Using the Past Perfect Tense

There are several situations where the Past Perfect Tense can be used. It is appropriate to use in the following ways.

To show that an action happened before something else in the past:

- Dinsamo stayed up all night because he **had received** bad news.
- They lost many of the games because they had not practiced enough.

To show that an action happened before a specific time in the past:

- Ahmed had learned English before he went to England.
- I had fallen asleep before eight o'clock.

The Past Perfect Tense makes it clear that one thing happened before another in the past. The order of events does not matter since the tense makes it clear which event happened first.

# **Activity I:** Put the verbs into the correct tense (Simple Past or Past Perfect).

#### **Example:**

1. When he (wake up) woke up, his mother (already/prepare) had already

prepared breakfast.

2. We (go) \_\_\_\_\_\_ to Addis Ababa because the Prime Minister (invite) us for a dinner reception.

3. He (hear) \_\_\_\_\_ the news, (go) \_\_\_\_\_ to the telephone and

- (call) \_\_\_\_\_\_a friend.
- 4. When she (start) \_\_\_\_\_ to learn English, she (already / learn) \_\_\_\_\_ French.
- 5. Jamile (already/type) \_\_\_\_\_ ten pages when her computer (crash) \_\_\_\_\_.
- 6. By the time he (arrive) \_\_\_\_\_\_ at the pub, they (run) \_\_\_\_\_ out of beer.

7. Before that day, we (never/think)		ing to South Sudan.
8. I (know)	him for a long time before I (meet)	his family.
9. They (not/know)	where to meet because not	oody (tell)
10. It (be)	cloudy for days before it finally (be	egin) to rain.

#### Activity II: Using the Past Perfect Tense

1. Write down something you did in the past and its specific time in the past in the table below.

<b>Example:</b> applied t	o a school = in	June
omething done in the past	Past times	
		]

2. You randomly take one of the past times kept in a small box or hat on the classroom table by the teacher. State something you had already done by that time using the Past Perfect Tense. You should include 'already' in your answer.

Example: 'I had already applied to the school in February.'



#### Activity III: What things have you done recently?



- Have you looked after cattle?
- Have you visited some places?
- Have you watched certain movies?
- Have you done some farming?

1. As a class, brainstorm a list of activities you have done using the Simple Past and time references. Your teacher writes it on the board.

- I studied history yesterday morning.
- I finished the book this morning.
- I washed my clothes yesterday afternoon.

177

- I visited my grandmother last Monday.
- I helped my younger brother study last Tuesday.

#### 2. Work in pairs.

Tell your partner something you completed before one of the events listed on the board. You should use the Past Perfect for your own event and a subordinate clause starting with 'before' for the event in the Simple Past.

Example: 'I had seen the movie before you finished the book'.

3. Use the same events from the previous activity and restate your sentences using a subordinate clause starting with 'after'.

Example: 'You *finished the book after* I *had seen* the movie.'

### **Section VI: Writing**

#### Lesson 15

#### Activity A

Listen to your teacher reading a text on the merits of hard work and answer the following questions.

- 1. What should students believe in to be successful?
- 2. What must a person do to achieve success?
- 3. Does hard work have a reward?

4. How much distance did Haile use to cover per week when he was in school? How many hours per day did he use to spend training in Addis Ababa?

5. Which basic principles are credited by Haile for his achievement?

#### Lesson 16

Now, join the complete sentences to produce a paragraph.

#### **Paragraph writing**

Work with a partner on your draft paragraph. Your teacher may randomly ask you to read your piece to the rest of the class.

#### Assessment

#### 1. Listening

Your teacher will read a passage about a certain Ethiopian successful person and ask you some questions.

#### Listen to the text and answer the following questions.

1. How long did it take Amsale to become captain?

2. It can be concluded from the text that there would be \_\_\_\_\_\_ number of female pilots and captains in Ethiopia.

A. less B. more C. great D. little. E. B and C

3. Amsale was the first woman to become a pilot in Ethiopia. A. True B. False

4. Amsale took the entrance exam to join the pilot training school at Ethiopian Airlines twice.

A. True B. False

#### Answer the following questions in complete sentences.

- 5. How old was Amsale when she graduated from Ethiopian Airlines as a pilot?
- 6. How old is captain Amsale now?
- 7. Would you like to be a pilot?

#### 2. Speaking

A. You will be asked to compare information about the people shown in these two photographs. Find out what you can about Captain<u>Amsale</u> and <u>Captain</u><u>Alemayehu.</u>



Ethiopian Airlines' first female captain Amsale Gualu waits to be cleared to board before take off at Bole International airport



The late Captain Alemayehu Abebe

in his early years



# **B.** Your teacher will also give you a passage about a certain Ethiopian successful person (Captain Alemayehu Abebe) and ask you some questions. Read the text and answer the questions.

- 1. When did Alemayehu Abebe join the Ethiopian Airlines?
- 2. When did he join secondary school in Addis Ababa?
- 3. There was no black African pilot and commander before Captain Alemayehu

Abebe.

#### **True/False**

- 4. The Captain had a well-to-do family background.
- 5. What personal qualities did the Captain have in his career?
- 6. The captain died of short ailment.

Now, compare information about the people shown in these two pictures. Find out what you can about Captain Amsale and Captain Alemayehu and tell the class. Consider their place of birth, school background, training and unique features.

#### 3. Grammar

Listen to your teacher, who will make some statements in direct speech. Put these sentences into reported speech.

#### 4. Writing

Write a paragraph to a friend who wastes his time playing and idling around instead of studying hard on his/her subjects. Give him/her a piece of advice.

# FIRST AID

**FIRST A** 

Î

#### **Learning outcomes**

#### At the end of this unit, learners will be able to:

- take notes from details of a listening text;
- identify the main ideas of a listening text;
- identify the main ideas of reading texts;
- extract details from a reading text;
- write their own sentences using the unfamiliar words in the listening and the reading texts;
- write a short paragraph about the importance of First Aid;
- identify the form, meaning and use of Conditional Sentence Type I
- distinguish different types of nouns and
- use expressions for giving and receiving advice.

## **Section I: Listening**

#### Lesson 1

#### **Pre-listening Activity**



Answer the following questions before you read the text below. Then, read the text to see if you were correct.

1. Do you know the meaning of the words "accident", "injury", "encounter" and "consequence"?

2. Have you ever encountered an accident? Write brief notes that describe the accidents you remember very well.

3. What do you understand from the following picture?



#### While-listening Activity:

#### A. Listen and answer the following questions.

1. Write five accidents that have been mentioned in the text.

- a.\_\_\_\_\_ b.\_\_\_\_\_
- c.
- d.\_\_\_\_\_
- e.

2. What do some of the main emergency illnesses include?

3. Where is first-aid treatment often given?

#### 4. Who should provide first-aid treatment?

5. What is the ultimate goal of first aid?

#### Lesson 2

#### B. Listen to the text again and fill in the gaps.




1. Accidents can happen \_\_\_\_\_

2. Unintentional accidents need \_\_\_\_\_\_ life-saving care before the affected person gets a major treatment.

3. The rural population encounters more .

4. The type of material needed for first-aid treatment is \_\_\_\_\_\_.

5. The ultimate goal of first-aid is to \_\_\_\_\_\_ the possible harm at a given time before the injured person reaches the appropriate health care centre.



C. Match the words in the box with their meanings based on the information in the listening text.

numerous	encounter	emergency
treatment	bite	consequence

1. to be faced with something difficult to deal with:

2. to puncture or tear the skin of a person or animal using fangs, teeth, mouthparts, or a stinger: \_\_\_\_\_

3. an unexpected and sudden event that must be dealt with immediately:

4. something that follows as a result:

5. the application of medical care to cure diseases, heal injuries, or ease symptoms:

6. Many in number: \_\_\_\_\_

#### Lesson 3

#### **Post-listening Activity**



Discuss the following questions in pairs and then report your answers to the class.

1. Mention some of the accidents you know which were not in the listening text.

2. Can you tell the whole class about the first aid treatment of the accidents that you know?

## **Section II: Reading**

#### Lesson 4

#### **Pre-reading Activity**



#### Answer the following questions in groups of four.

1. What do you know about first aid?

2. What are the general directions to be followed while giving first aid?

- 3. Tell your neighbour what is going on in the picture below and where it is happening.
- 4. Describe situations where first aid is given.

#### First Aid



First aid is the immediate **care** given to a person who is injured or who suddenly becomes ill. When there is an emergency, minutes are very important, so first aid has a **vital** function. Immediate action is necessary when there is a lot of bleeding, when breathing has stopped for any reason, when there is poisoning, or when irritating chemicals come in contact with the

183

skin or get in the eyes.

People should be trained to care properly for injuries to themselves and others at home, at work, or in the **community**. Even a small injury can be very serious and

#### Unit 8| FIRST AID

cause death, so everyone should know first aid techniques.

When first aiders face an emergency, they must be able to keep **calm** and organize other people to do like them. He or she must know how to supply artificial **respiration**, control bleeding, and **protect** injuries. Medical **assistance** has to be arranged. Knowing how to carry the victim without causing more injuries is very important.

In short, effective first aid depends on **prevention**, recognition, and organization. In Ethiopia, thousands of people die due to traffic accidents every year because most people don't have first aid information. If more people were trained in first aid, the number of dead people would decrease. You may face an emergency anywhere. One day, somebody from your family may be injured or suddenly become ill. In order not to be helpless in such a situation, you have to know first aid techniques.

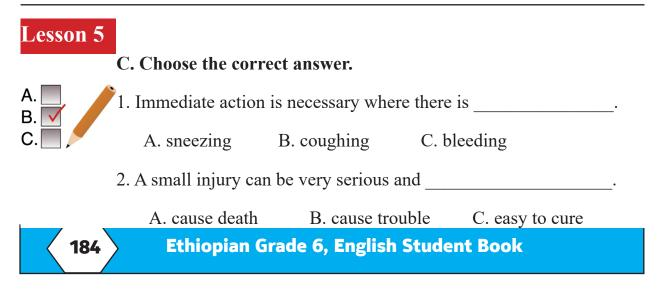
#### While-reading Activities

A. Write the correct answer for the following questions based on the reading text.

- 1. What is first aid?
- 2. In what situations is first aid necessary?
- 3. Why do thousands of people die in Ethiopia every year?

#### **B.** Write True or False

- 1. Not everybody should know first aid techniques.
- 2. Time is very important where there is an emergency.
- 3. When first aiders face an emergency, they should be calm and organize other people.
- 4. Traffic accidents cause a few deaths in Ethiopia every year.



3. Effective first and depends on				
A. promotion	B. avoidance	C. prevention		
4. If more people were trained in first aid, the number of dead people would				
·				
A. increase	B. decrease	C. remain the same		
5. Knowing how to carry a victim without causing more injuries is				
A. very importan	t B. unacceptable	C. impossible		



D. Guess the meanings of the following words and phrases as used in the reading text. First, work individually, and then in groups of three.

1. care (Para. 1, line 1):
2. vital (Para.1, line 2):
3. community (Para. 2, line 2):
4. calm (Para.3, line 1):
5. respiration (Para. 3, line 2):
6. protect (Para.3,line 3):
7. assistance (Para.3, line3):
8. prevention (Para.4, line 1):

### Lesson 6

#### **Post-reading Activity**

\_\_\_•

Summarize the benefits and dangers of first aid individually and compare your answers with your partner's.

#### Unit 8| FIRST AID

## **Section III: Vocabulary**

#### Lesson 7

#### Getting meaning from context



A. Read the following text and write the meanings of the words listed below (1-7).

The majority of **public** school teachers were **deficient** in both training and knowledge of **emergency** care. Most incidental **injuries** that

occurred in school **demand** first aid care. Despite the accidents that are common in school children, the knowledge, attitudes, and practices of first aid are low. Studies conducted on knowledge, attitude and practice of first aid among kindergarten teachers are very limited. Therefore, since this study is **focused** on the knowledge, **attitudes**, and practice of teachers at kindergartens with regard to first aid, the finding can be used by various concerned bodies.

- 1. Public: \_\_\_\_\_
- 2. deficient:
- 3. emergency: \_\_\_\_\_
- 4. injury: \_\_\_\_\_
- 5. demand: \_\_\_\_\_
- 6. attitude: \_\_\_\_\_
- 7. focused: \_\_\_\_\_



B. Write seven sentences using the words above.

187

#### Listening II

Lesson 8

#### **Pre-listening Activity**



A. Before you listen to the text, give answers to the following questions individually first, and then discuss the answers in pairs.

1. What is an electric shock?

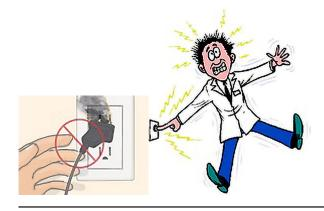
2. Have you ever seen a person who came into contact with a live source of electrical energy?

**B.** Guess what each of the following words or phrases mean.

hazardous cardiac arrest prone current

#### C. Describe the following picture.

#### **Electric Shock**



#### **While-listening Activities**

#### A. Write True or False based on the information from the listening



text.

1. An electric shock happens when a person comes into contact with a live source of electrical energy.

2. The danger of an electric shock depends on how low the voltage is.

3. The physical effects of an electric shock may range from burns to severe internal organ failure, cardiac arrest, and death, in severe cases.

- 4. High voltage of electricity does not usually cause serious injuries to humans.
- 5. A current of below 1 milliampere causes some physical damage.

#### Lesson 9

#### **Post-listening Activity**

Describe an accident you have seen or experienced individually and then discuss in groups of three.

#### **Reading II**

Lesson 10

#### **Pre-reading Activity**

## Write the answers to the following questions before reading the text first individually and then in groups of three.

- 1. Do you know how to avoid an electric shock?
- 2. Write some of the ways to avoid an electric shock.
- 3. What do you understand from the following pictures?



The first step to **avoid** electric shock is to disconnect the power supply. Turn off the electrical supply, unplug the machine, or switch off the fuse box, if within reach. Don't attempt to touch the **victim** until you're certain the power supply is turned off.



Be careful in areas that are wet such as bathrooms, pool areas, and wet grounds. Water is an electrical conductor and you may get electrocuted. If you're uncertain about wet grounds, make sure the main electricity supply of the house or building is turned off.

If turning off the power supply is not possible, use a material that does not conduct electricity to separate the person from the electrical source. You can use a wooden broom handle or any dry wooden objects.

As soon as the victim has been freed from the electrical source, call for an ambulance or medical help if you are alone with the patient. While waiting for the ambulance, **apply** first aid.

First, assess the person's condition. Check whether the patient is conscious and breathing. In severe cases, the patient may have a weak or no pulse. Breathing may have stopped.

If the person is unconscious and has stopped breathing, begin cardiopulmonary resuscitation. Position your hand in the central part of the chest, about a couple of inches above the end of the breastbone. Lay one hand on top of the other. Push hard and fast to about a third of the chest diameter. Give 30 compressions.

After each set of chest compressions, give two rescue breaths. Do this by tilting the head back and lifting the chin. Pinch the nose shut and create a complete seal. Blow into the patient's mouth and see if the chest will rise.

Keep doing sets of chest compressions and rescue breaths until medical help arrives, the person is oil breathing. Place the patient in a recovery position if he or she is already breathing. You can prevent shock by laying the patient flat on the ground, with the head slightly lower than the body.

If the person is **conscious** and breathing is normal, and if burns are present, cover with ordinary cling wrap or other non-adhesive dressing, but no ointment or lotion. If the person fell from a height, do not move. If bleeding is present, compression and a tourniquet may be necessary.

An electric **shock** is a potentially fatal injury. Immediate medical attention is important to prevent severe injury and death.

#### While-reading Activity

## A. Choose the correct answer according to the information in the reading text.

- 1. To avoid an electric shock, \_\_\_\_\_
  - A. turn on the electrical supply
  - B. plug the machine
  - C. switch on the fuse box
  - D. turn off the electrical supply
- 2. If turning off the power supply is not possible, \_\_\_\_\_
  - A. use a material that does not conduct electricity.
  - B. use a material that conducts electricity.
  - C. don't use any dry wooden objects.
  - D. use any wet wooden objects.
- 3. If the person is conscious and breathing is normal, and if burns are present,\_\_\_\_\_.
  - A. don't cover the burn with ordinary cling wrap.
  - B. cover the burn with other non-adhesive dressing.
  - C. don't cover the burn with other non-adhesive dressing.
  - D. use ointment or lotion.
- 4. Immediate medical attention is important to prevent\_\_\_\_\_
  - A. electrical currents through the body.
  - B. contact with a live source of electrical energy.
  - C. severe injury and death
  - D. high voltage of the electricity.
- 5. In severe cases, the patient may have \_\_\_\_\_
  - A. a weak but stable pulse
  - B. a strong pulse
  - C. a weak or no pulse
  - D. heavy breathing

191

# B. The following words are found in the reading text (written in /bold). Match them with the same meanings (synonyms) listed under column B.

A synonym is a word having the same or nearly the same meaning as another word.

Examples: good: fine

easy: simple

	Column A	Column B
1.	avoid	A.awake
2.	victim	B. injury from high voltage
3.	apply	C.prevent
4.	conscious	D.use
5.	shock	E.injured
		F. connect

#### Lesson 11

#### **Post-reading Activity**

Discuss the causes and effect of electric shocks in groups of four and report to the whole class.

## **Section IV: Grammar**

#### Lesson 12

#### Grammar focus: Conditional Sentence Type I (form, meaning, and use)

Look at the following sentence taken from the talk. Examine this sentence and, working in pairs, say what kind of conditional sentence to it is.

If individuals or groups **are inflicted** by such accidents or emergency illnesses, it **is essential** that the victims immediately **receive** first aid treatment by trained first aid workers.

The verb in the 'if clause' is in the Present Simple Tense; the verb in the main clause is in the Future Simple. It doesn't matter which comes first.

If he runs, he will get there in time.

#### Unit 8| FIRST AID

The cat will scratch you if you pull her tail.

This type of sentence implies that the action in the if-clause is quite probable. Note that the meaning here is present or future, but the verb in the 'if-clause' is in the present, not the future tense.

#### FORM

If-clause	Main clause
Simple Present Tense	Simple Future Tense (will/shall)+infinitive
	without 'to'
If I study hard,	I will pass the exams.

When the 'if clause' is used at the beginning of a sentence, it is separated by a comma from the main clause. However, if the main clause comes first, you do not need to use a comma.

Main clause	If-clause 11
I will pass the exams	if I study hard.

A. Complete the following sentences with 'if + Present Simple +				
	will/won't', using the words in brackets.			
	If	(it/rain),	(we/not/go) out.	
	If it rain	ns, we won't go out.		
1. If	(the	weather/be) nice tomo	rrow, (we/drive) to the cost.	
2. If	(she/po	ost) the letter now,	(they/receive) it tomorrow.	
3	(Belete	e/be) angry if	(Fitsum/arrive) late again.	
4 (I/go) to their party if (I/have) enough time.				
5. If (she/not/pass) this exam, (she/not/get) the job that she wants.				
6 (you/learn) a lot if (you/take) this course.				
7. If (I/get) a ticket, (I/go) to the concert.				
8 (I/buy) that camera if (it/not/cost) too much.				
9. If (you/run) very fast, (you/catch) the bus.				
10 (I/go) to the doctor's if (I/not/feel) better tomorrow.				
11. If (they/win) this game (they/be) the champions.				

#### Lesson 13



**B.** Complete the following dialogue with the Present Simple or 'will/won't' forms of the words in brackets.

#### Example:

A: We must be at the airport at two o'clock.

- B: Well, if we take a taxi at one o'clock, we won't be late.
- 1. A: I would like a newspaper.

B: Well, ...... (I/buy) one for you if ..... (I/go) to the shop later.

2. A: Has Alemu phoned yet?

B: No, and if ..... (he/ not/phone) this afternoon.

3. A: Is Fatuma there, please?

B: No, but if ..... (you/want) to leave a message, (I/give) it to her.

C. Circle the correct verb in the 'if-clause' or 'result clause' to make a real conditional in the present or future.

#### Playing at the Park

Every weekend, if the weather is nice, I .....1.... (will spend/spend) time outside with my children. One of their favourite things to do is to go to a nearby park. If we ride our bikes to the park, it....2.... (takes/will take) about 10 minutes. If there....3.... (is/will be) a lot of traffic, it takes a little longer. Once we get to the park, the kids choose their favourite playground equipment to play on. Mathewos likes the climbing walls, but if he ....4.... (climbs/will climb) too high, I start to get nervous. I always have to remind him: "If you're not careful, you....5.... (fall/will fall) and hurt yourself." His reaction is usually to roll his eyes at me. My daughter Hiwot loves to play on the seesaw. On the way to the park, she almost always asks me, "Mom, if there....6..... (Is/will be) no one for me to play with, .7... (do/will) you go on the seesaw with me?" If she....8.... (finds/will find) someone to play with at the park, she....9.... (will spend/should spend) the entire time on the seesaw.

193

#### Unit 8| FIRST AID

Sometimes, I talk to the other parents who are there. After an hour or so, the kids and I ride our bikes back home. On the way, I tell them, "If the weather is nice next weekend, we .......10.....(come/will come) back.

#### Lesson 14

#### Nouns What is a noun?

A noun is a word that names something, such as a person, place, thing, or idea. In a sentence, nouns can play the role of subject, direct object, indirect object, subject complement, object complement, appositive, or adjective.

#### Exercise 1: Identifying nouns. Underline the two nouns in each sentence.

#### **Example:**

In the <u>summer</u> we go to the lake.

- 1. Last month was my birthday.
- 2. Many birds fly south in the winter.
- 3. My brother gave the best speech.
- 4. Her dog had four puppies.
- 5. At the park, there were many ducks.
- 6. A light was shining in the window.
- 7. The teacher entered the classroom.
- 8. A large cat slept in front of the fireplace.
- 9. The man was known for his honesty.

## **Section V: Speaking**

### Lesson 15

#### Asking for, giving and declining to give advice

#### A. Read and practice on the following expressions.

A	sking for	Giving advice	Declining to
ad	lvice		give advice
•	I've got a bad toothache. What do you suggest I do?	<ul> <li>If I were you, I would go to the dentist.</li> <li>Why don't you go</li> </ul>	<ul> <li>I don't know what to advise, I'm afraid.</li> </ul>
•	What do youadvise me todo?What should Ido?What ought Ito do?What's youradvice?	<ul> <li>to the dentist?</li> <li>You'd better brush your teeth regularly.</li> <li>You ought to/ should avoid eating sweets.</li> <li>If you take my advice, you'll go to the dentist.</li> </ul>	<ul> <li>I wish I could s u g g e s t something, but I can't.</li> <li>I wish I could help.</li> <li>I'm afraid I can't really help you.</li> </ul>
	If you were me, what would you do?	<ul> <li>It might be a good idea to brush your teeth on a regular basis.</li> <li>I advise you to brush your teeth on a regular basis.</li> <li>Have you thought about seeing a dentist?</li> </ul>	



#### B. Practice the dialogue between Kebede and Aster.

Kebede: Hey Aster, do you mind if I ask you for some advice?Aster: Of course not. Please, go ahead.

**Kebede:** I'm thinking about buying a new car. What kind of car should I buy?

Aster: Hmm.... What is your price range?

Kebede: I don't know. Something reasonable and nothing too crazy.

Aster: Why do you want a new car?

Kebede: My car is very old, and it often breaks down.

Aster: I see. How often do you drive?

**Kebede:** Umm... I drive to work every day and I go shopping at the mall at the weekend.

Aster: Is that all? Do you go anywhere else?

**Kebede:** I go to the gym three times a week.

Aster: I think you should buy a small, compact car.

Kebede: Really? What kind should I buy?

Aster: Have you seen the new car models?

Kebede: No, I have never heard of them.

Aster: They are very reasonable and reliable. Why don't you test-drive one?

Kebede: Great! I will. Thanks for your advice, Aster.

#### C. Complete the following dialogue using the appropriate verbs in brackets.

#### Practise the dialogue in pairs.

Ali: What's wrong? You look really stressed out about something.
 Hanan: It's this project our English teacher gave us. I should finish it by tomorrow, and I'm still working on it. If I don't finish it tonight, I...1... (get, will get, would get) a zero!

2. Ali: Well, I can help you if you....2.... (need, will need, would need) it.Hanan: Really? That would be great!



197

## **Section VI: Writing**

#### Lesson 16

#### **Expository writing**

Expository writing explains a subject or informs others about a particular topic area. The goal is simply to teach the reader something.

Expository writing should aim to answer any questions a reader might have about a subject and think about the classic *who*, *what*, *why*, *when*, *how* questions. You want to lay everything out clearly, avoiding any jargon or overly technical language that may confuse people. Try to approach expository writing from a beginner's mind-set to make your piece as useful as possible.

Most importantly, keep your emotions and opinions about a subject out of it. Unlike persuasive writing, expository writing shouldn't have an angle or agenda - just the facts.

#### Example: Ways to Treat Pain at Home

Pain from injury, accident, or illness can happen to anyone at any time. You can do a number of things at home to feel better. One of the ways to treat pain at home is using water. Use water to clean cuts and scrapes and to treat burns. If you're dealing with a burn, put the injured area in cool water or cover it with a cold compress as soon as you can. If your skin blisters, leaks fluid, loses feeling, or turns black, brown, or white, get medical help right away.

Based on the above sample paragraph, write a similar short expository paragraph about ways of minimizing accidents.

#### Assessment

#### I. Listening

Your teacher will read you a short text on World First Aid Day and ask you to answer questions. Write your answers in your exercise book.

1. While listening, fill in the blank spaces (1-12) with words or phrases from the listening text.

citizens	trained	rais	e	part
occurs	educ	ation	nu	umbers .
save				
World First Aid D	ay	1	2000. The	International
Federation of Red Cro				
global awareness of _	2	save	e people's live	s in everyday
situations. It occurs of	n the second Sa	turday of Septe	mber every yea	ar. It provides
an opportunity for ci	tizens to under	stand they	33	that
could save someone's	life. The Intern	ational Federati	on says World	First Aid Day
is to "celebrate the n	umbers	4	first aid v	olunteers and
by laypersons	5	" Many firs	st-aiders recom	mend making
first aid education a pa	art of taking a d	riving test. Oth	ers say children	n should learn
it in schools and it $\_$	6	teach	ers' training. F	irst aid is the
7	care when	someone is sick	or injured. It is u	usually carried
out by a normal person	n until medical	experts or an an	nbulance arrive	s. Sometimes,
the8				
simple techniques. T	'hey	_9	_ no equipme	ent but have
saved millions of lives	. There are key	aims of first aid	l. The first is to	preserve life.
10	everythin	g he or she can	to stop someon	e from dying.
The second aim is to	prevent further	harm. This cou	uld be to try ar	nd slow down
bleeding or	11	bone from be	ing moved. The	final aim is to
promote recovery. Thi	s might include	encouraging sor	meone to breat	he, or sticking
12	·			

#### 2. Put the words into the gaps in the text based on the listening text.

World First Aid Day started in the year 2000. The International Federation of Red Cross and Red Crescent Societies (IFRC) introduced it to  $\_1\_$  global awareness of how first aid can save people's lives in everyday situations.



It \_\_\_\_2 \_\_\_\_ on the second Saturday of September every year. It provides an opportunity for \_\_\_\_\_3 \_\_\_\_ to understand they can quickly learn skills that could \_\_\_\_\_4 \_\_\_\_\_ someone's life. The International Federation says World First Aid Day is to "celebrate the \_\_\_\_5 \_\_\_\_\_ of lives saved both by first aid volunteers and by laypersons \_\_\_\_\_6 \_\_\_\_\_ in first aid." Many first-aiders recommend making first aid \_\_\_\_\_7 \_\_\_\_\_ a part of taking a driving test. Others say children should learn it in schools and it should be \_\_\_\_\_8 \_\_\_\_\_ of teachers' training.

3. Put the words into the gaps in the text based on the listening text.

normal	millions	breathe	dying
initial	itself	slow	kev

First aid is the provision of  $1_$  care when someone is sick or injured. It is usually carried out by a  $2_$  person until medical experts or an ambulance arrives. Sometimes, the first aid  $3_$  can be effective enough. Most first aid procedures are simple techniques. They require very little or no equipment but have saved  $4_$  of lives. There are  $5_$  aims of first aid. The first is to preserve life. The first-aider does everything he or she can to stop someone from  $6_$ . The second aim is to prevent further harm. This could be to try and  $7_$  down bleeding or to stop a broken bone from being moved. The final aim is to promote recovery. This might include encouraging someone to  $8_$ , or sticking a plaster on a cut.

#### **II. Speaking**

# Your teacher or one of your classmates will tell you his/her problem. Give your advice.

- I have an injury on my right leg. What should I do?
- I've cut my index finger with a knife while chopping onion. What is your advice?
- My dog has bitten my younger sister. What do you advise me to do?
- I've had a frequent cough. What do you suggest I do?
- I'm feeling tired. What should I do?
- My neighbors are too noisy. What should I do?
- I have a problem with math? What should I do?
- I can't sleep at night. What do you advise me to do?



# **UNITY IS STRENGTH**

#### Learning outcomes

#### At the end of this unit, learners will be able to:

- identify the main ideas of the listening text;
- extract details of ideas from the listening text;
- identify the main ideas of the reading text;
- extract details from the reading text;
- write their own sentences using the unfamiliar words in the listening and the reading texts;
- write a short paragraph on the importance of Unity;
- identify the form, meaning and use of conditional sentence type 2
- distinguish and use different kinds of Adverbs
- use degrees of adverbs correctly
- orally state and ask for an opinion
- orally express agreement and disagreement

## **Section I: Listening**

#### Lesson 1

#### **Pre-listening Activity**



Before you listen to the talk, look at the following questions and discuss your answers in groups of three or four. One student will report the results of your discussion to the whole class.

- 1. How do you understand the saying "Unity is Strength"?
- 2. Can you give an example of the benefits of unity?

3. Before you listen to the text, give the meanings of the following words in groups of three: **prosperity, aloof, ruin, sacrifice, petty** 

4. What do you think is happening in this picture?



#### While-listening Activity

=6	
m	hΞ

personal

Write True or False based on the information in the listening text.

1. Members of the family should stand by one another, even if this might require the **sacrifice** of some of their personal interests.

2. Peace and happiness and strength of each family depended on their interest.

3. Several families formed small groups or tribes for their common good.

4. Peace and happiness do not bring **prosperity** and respect.

5. According to the text, unless we give up these **petty** quarrels and unite with one another, the sad history of the past may be repeated.



#### Lesson 2

#### **Post-listening Activity**

#### Answer the following questions in groups of five.



1. How do your parents feel when you and your siblings fight with each other?

2. How do parents teach their children about the importance of unity?

## **Section II: Reading**

#### Lesson 3

# ?

- 1. How do you understand the picture below? Discuss in groups of three.
- 2. What do the following sentences mean? Work in groups of four and report to the whole class.
- When divided, individuals cannot achieve what they had hoped for.
- Togetherness makes things easy; sometimes we cannot do the things alone and we need the support of others.
- We can fight terrorism by standing tall with unity.
- One cannot survive alone. Unity is essential. Togetherness makes things easier and smoother.
- With unity and cooperation, we can achieve anything.

**Pre-reading Activity** 



1. We can **overcome** even the toughest problems if all of us unite and work together. A king can conquer an enemy only if **his** army is united. Similarly, for any task, a concerted effort from all concerned will help complete **it** successfully.



Instead of wasting our strength, effort, and time in doing a job individually, if a group of people plan and work together, they can complete the task faster and better.

2. One day, all the parts of the body were arguing as to who was the most important and greatest of them all. Each part of the body felt that **it** was **indispensable** and made fun of the others. Hand felt that it did all the hard work and so it was very important to man. Leg felt that man could only move because of it, and hence, it was **crucial** for his existence. Teeth claimed that they chewed all the food and helped man to live a healthy life.

3. Every part of the body thus went on and on claiming that each one was more important than the other. **This** led to a big argument and all the parts decided to go on **strike**.

"I won't carry a thing," said Hand.

"I won't walk any further," said Leg.

4. Teeth stopped chewing food and Mouth refused to take in food or water with the result that the body became very weak in just a couple of days.

5. Since Stomach stopped receiving any food, it could not energize the other parts of the body, and there was no **proper** blood flow in the body. The body was nearing a state of **collapse**.

6. It was then that all the parts of the body realized how stupid **they** had been. They understood that they were not really important as individual parts and had to function cohesively to maintain a healthy body.

7. They decided that, henceforth, they would all work together as one healthy body and stop fighting among themselves. They realized that each one was important in **their** own way and unity always resulted is strength.

8. Thereafter, all the parts of the body did their respective work regularly. This resulted in better **coordination**. Soon, the body recovered from its weakness and became active as it was a few days back.

#### While-reading Activity

#### A. Give short answers.



- 1. How can we overcome the toughest problems?
- 2. What would happen if Stomach stopped receiving any food?

203

3. What did all the parts of the body finally realize?

#### **Unit 9| UNITY IS STRENGTH**

- 4. What was parts of the body arguing about?
- 5. What helps a king conquer an enemy?

#### Lesson 4

#### B. What do the words in bold type refer to in the text?

1..... his (Para. 1, line 2)

2..... it (Para. 1, line 3)

- 3..... it (Para. 2, line 2)
- 4..... they (Para. 6, line 1)
- 5..... their (Para.7, line 2)

#### **Guessing meaning from context**



1. Find words from the reading text which have the following meanings and write your answers in the spaces provided.

a. overcome (Para. 1)	

b. indispensable (Para. 2)

c. crucial	(Para. 2)					
------------	-----------	--	--	--	--	--

- d. strike (Para. 3) \_\_\_\_\_
- e.proper (Para. 5)
- f. collapse (Para. 5)
- g. coordination (Para. 8)

#### Lesson 5

#### **Post-reading Activity**

Discuss and write the answers for the following questions in group of five and report to the class.

- 1. Why is unity important?
- 2. How can we build unity?




#### **Listening II**

#### Lesson 6

#### **Pre-listening Activity**

Work in pairs to describe what the people in the picture are doing. Then, listen to the text to check if you are right.



#### **While-listening Activity**

A. Match Column A with Column B working in groups of three based on the information from the text.

No.	Column A	Column B
1.	The Battle of Adwa	a. sent shockwaves throughout
		the world.
2.	Ethiopia	b. have never been colonized.
3.	Italians being soundly	c. was a clash between the Ethi-
	defeated by Ethiopians	opian and the Italian forces.
4.	Ethiopia and Liberia	d. the Battle of Adwa.
5.	A useful factor as a	e. is a unique nation with a
	state-building tool to	unique history.
	the Ethiopian state was	

#### Unit 9| UNITY IS STRENGTH

#### Answer the following questions while you are listening to the text.

- 1. What have successful wars and revolutions often served?
- 2. What does the story-surrounding Adwa indicate?
- 3. What was a significant trading town in the northern province of Tigray?
- 4. What makes Ethiopia special?
- 5. When did the Battle of Adwa take place?

#### Lesson 7

# Direction of the second second

#### **Post-listening Activity**

Discuss the following questions in groups of six and report to the class.

- What enabled Ethiopians to win the Battle of Adwa?
- 2. What caused the Battle of Adwa?

### **Reading II**

Lesson 8

#### **Pre-reading Activity**

#### Answer the following questions in pairs.



#### 1. How do you think unity is related to wild coffee farming?

- 2. Can you predict the effect of unity on coffee farming?
- 3. What do you understand from this picture?

#### Unity is strength when it comes to wild coffee farming in Ethiopia.





#### UNITY IS STRENGTH | Unit 9

Despite this long history, making a living from farming coffee can be a **struggle**. Many farmers harvesting the wild coffee which grows in Ethiopia's forests make less than \$1 a day because they lack the tools, training, and bargaining power to build profitable businesses. These **hardworking** people are living in poverty for reasons that are preventable.

Today, green coffee is Ethiopia's largest export, and coffee is the main source of income in forest regions like in Ethiopia. Local beans end up as far **afield** as the US, Europe, and Japan. But, while the volume of Ethiopia's coffee exports is increasing, prices are falling, putting more pressure on the already struggling 15 million people working in the country's coffee industry.

Ethiopia's diverse varieties, **flavours**, and natural forest-friendly production methods should provide wild coffee producers with an advantage in the international market. Half of the country's annual coffee production comes from wild coffee but, although it is an organic, high-value product, most forest communities hardly benefit from its sale.

For coffee producers to get a good price for their wild coffee, their beans need to be branded and licensed to certify that they meet quality standards. However, local **survival** farmers have struggled to reach the standards required because they lack training in effective coffee production practices, business, and marketing skills. As a result, they have no option but to sell their coffee locally for a much lower price than they would fetch if their processes were upgraded.

Farm Africa is setting up farming cooperatives which provide wild coffee farmers with training and assistance to **access** markets so they can secure better prices for their improved wild coffee. The role of our cooperative is to train the community and create awareness on how to maintain coffee quality through visits, training, and by focusing on our resources.

One of the most effective ways to sustainably increase the incomes of wild coffee farmers is to help them improve how they process their beans on their farms. Traditionally, coffee is collected, dried, and stored in clean sacks before being processed and sent to market. But currently, post-harvest practices amongst many farmers are **inadequate** as they cannot **afford** to buy simple sacks to store their coffee, and don't have the capital and specialist knowledge needed to process the beans.

#### **Unit 9** UNITY IS STRENGTH

After beans have been dried and processed, they need to be graded. A high-quality grade means that coffee can be exported to countries like the UK and the USA, whereas lower grades are only traded locally. For farming cooperatives to go directly to the Ethiopia Commodity Exchange to get their beans graded for international export.

Workers say, "We have come together and joined our hands to make a change to our lives. As individuals, we can't do this, but together we have a louder voice. Potential markets are usually located far away. If we approach these at an individual level, we cannot sell. If we do this in large sizes, we work together to transport the coffee and have an influence. Unity is strength and we can do more as a group."

Source: https://www.farmafrica.org/agriculture/coffee

#### While-reading Activity

1.

#### A. Choose the Correct Answer based on the reading text.

Α. Β.

Half of the country's annual coffee production comes from.....

A. mining industry C. wild coffee B. tourism

- 2. What do workers from coffee farming say?
  - A. Working together and joining hands is impossible in Ethiopia.
  - B. Working together and joining hands will make a change to our lives.
  - C. Working individually can help us to be profitable.
- 3. A high-quality grade coffee can be exported to .....
  - A. Brazil Β. the UK and the USA C. Kenya
- 4. Local subsistence farmers struggled to reach the standards required because they:
  - A. lack training in effective coffee production practices.
  - B. cannot be trained in business and marketing skills.
  - C. lack interest to be trained.

#### Lesson 9



## **B.** Give the meanings of the following words written in bold in the reading text.

- 1. struggle
- 2. hardworking
- 3. afield
- 4. flavours
- 5. survival
- 6. access
- 7. inadequate
- 8. afford



#### **Post-reading Activity**

- What is the best way to bring unity amongst all humankind?
- What is the example of unity in the reading text?

209

## **Section III: Vocabulary**

#### Lesson 10

#### **Word Building**

In groups of three, write synonyms and antonyms for the following words listed in the table.

	Synonyms	Antonyms
unify		
desire		
independence		
respect		
freedom		
liberation		
restore		
undivided		
reaffirm		
struggle		
cooperation		
responsibility		
establish		
promote		
resolve		
value		
strengthen		
combine		

## **Section IV: Grammar**

#### Lesson 11

#### **Conditional Sentence Type II**

## Read the following notes about Conditional Sentence Type 2 and answer the questions that follow.

The Second Conditional uses the modal verb "**would**" to indicate that it is unlikely that a condition will be fulfilled. They reflect a bit of wishful thinking, but are not impossible, and if they do happen, then the result will occur. These sentences often use "**were**" instead of "**was**" in the past tense, just like subjunctive sentences. However, the conditional nature of these sentences - condition and result using the conjunction "if" - makes them 'conditional', not subjunctive.

#### **Examples:**

The "if" clause in a second conditional is in the Simple Past. The result part of the sentence is then written in the "would + infinitive verb" form; this is called the Present Conditional Tense.

I would answer if he called.

If the weather improved, our crops would flourish.

If you resolved to be diligent in your studies, you would succeed in college.

I would faint if I ever met Kebede.

You would understand the joke if you were there.

If I were rich, I would never work again.

#### Complete these sentences, working in pairs and using the words in brackets.

**Example**: If Mahlet lived in Gondar, she..... (be) near her parents.

If Mahlet lived in Gondar, she would be near her parents.

1. If Senait didn't have to work in the evenings... (she/go) to the cinema.

2. Almaz would't go to work by car if ...... (she/live) near a train station.

3. Serkalem wouldn't be overweight if..... (she/not/eat ) so much.

#### **Unit 9| UNITY IS STRENGTH**

- 4. If Ismael didn't live in a flat, ..... (he/have) a dog.
- 5. If Bulcha wanted to be healthy... (he/not/smoke).

#### Lesson 12

#### Adverbs: kinds, degrees of adverbs

#### Read the notes and do the exercises that follow in groups of four.

Like adjectives, some adverbs can express the three degrees of comparison: positive, comparative, and superlative. Below are examples of the positive, comparative, and superlative forms of some adverbs:

POSITIVE	COMPARATIVE	SUPERLATIVE
soon	sooner	soonest
near	nearer	nearest
sweetly	more sweetly	most sweetly
early	earlier	earliest
slow	slower	slowest
late	later	latest
quick	quicker	quickest
fast	faster	fastest
bright	brighter	brightest

#### Positive

The positive form of comparative adverbs describes an action without comparing it to anything.

- Kiflu came *late*.
- Kidist will arrive *soon*.
- Solomon died *early*.

#### Comparative

The comparative form compares the action of **two** people, places, or things.

- Kiflu came *later* than Amy.
- Kidist will arrive *sooner* than Jack.
- Solomon died *earlier* than Geremew.



#### Superlative

The superlative form of comparative adverbs compares the action of **three or more** people, places, or things.

- Of the three, Kiflu came *latest*.
- Of the three, Kidist will arrive *soonest*.
- Of the three, Solomon died *earliest*.

Choose the correct comparative adverb form for each sentence.

- 1. Of the two boys, Kiya laughed (harder, hardest).
- 2. Of your many jokes, that one was (funnier, funniest).
- 3. Of all choir members, Estifanos sang (louder, loudest).
- 4. Of the two delegates, Solomon served (long, longer, longest).
- 5. Of all the Sudanese delegates, Abubeker fought (hard, harder, hardest) for a stronger central government.

### Lesson 13

#### **Forming Comparison Adverbs**

We form comparison adverbs the same way we form comparison adjectives. How we create the comparative and superlative forms of an adverb depends on how the adverb appears in its positive form. There are two main categories to remember.

## **One-Syllable Adverbs**

We create the comparative form of most one-syllable adverbs by adding *er* to the end of the word. The superlative form is created by adding *est*.

POSITIVE	COMPARATIVE	SUPERLATIVE
late	later	latest
soon	sooner	soonest
tall	taller	tallest
long	longer	longest
hard	harder	hardest
deep	deeper	deepest
close	closer	closest
high	higher	highest

## **Two-Syllable Adverbs**

Most adverbs with two or more syllables don't have comparative or superlative forms. Instead, we put the word "more" (or "less") in front of the adverb to form the comparative, and the word "most" (or "least") to form the superlative.

POSITIVE	COMPARATIVE	SUPERLATIVE
often	more often	most often
carefully	less often	least often
happily	more carefully	most carefully
slovenly	less carefully	least carefully
gracefully	more happily	most happily
elegantly	less happily	least happily
arrogantly	more slovenly	most slovenly
	less slovenly	least slovenly
	more gracefully	most gracefully
	less gracefully	least gracefully
	more elegantly	most elegantly
	less elegantly	least elegantly
	more arrogantly	most arrogantly
	less arrogantly	least arrogantly

Since most adverbs are formed by adding the suffix *-ly* to an adjective, the rule above applies to most comparative adverbs.



#### **Irregular Comparison Adverbs**

Some adverbs have irregular comparative and superlative forms. We must learn these if we haven't already.

POSITIVE	COMPARATIVE	SUPERLATIVE
little	less	least
good, well badly	better	best
badly	worse	worst
far	farther	farthest
much, some	more	most

We check the dictionary if we are unsure how to create the comparative or superlative form of any adverb.

A. Fill in the blanks with the correct comparative form of the adverb (in parentheses).

Example: He is singing more loudly than the other singers. (loudly)

- 1. He arrived \_\_\_\_\_\_ than expected. (early)
- 2. We walked \_\_\_\_\_\_ than the rest of the people. (slowly)
- 3. They called us \_\_\_\_\_\_ in the afternoon. (late)
- 4. My mother and my sister talked \_\_\_\_\_\_ than the other guests. (loudly)
- 5. He hit his arm \_\_\_\_\_\_ than before. (hard)
- 6. The Spanish athlete ran \_\_\_\_\_\_ than the other runners. (fast)
- 7. Ali threw the ball \_\_\_\_\_\_ than Said. (far)
- 8. We answered all the questions \_\_\_\_\_\_ than the other students. (well)
- 9. Our new teacher explains the exercises \_\_\_\_\_\_ than our old teacher. (badly)
- 10. The new mechanic checked the car \_\_\_\_\_\_ than the old mechanic. (carefully)

## **Unit 9| UNITY IS STRENGTH**

# **B.** Fill in the correct adverb form (comparative or superlative) of the adjectives in brackets.

- 1. I speak English (fluent) ..... now than last year.
- 2. She greeted me (polite)..... of all.
- 3. She smiled (happy) ..... than before.
- 4. This girl dances (graceful) ..... of all.
- 5. Could you write (clear) .....?
- 6. Planes can fly (high) ..... than birds.
- 7. He had an accidental last year. Now, he drives (careful)..... than before.
- 8. Minalu can run (fast) ..... than Kidist.
- 9. Our team played (bad) ..... of all.
- 10. He worked (hard) .....

# **Section V: Speaking**

## Lesson 14

**Expressions for Agreeing and Disagreeing** 

Practice the following common expressions on agreeing and disagreeing and complete the dialogue below.

#### Stating an opinion

- In my opinion ...
- The way I see it ...
- If you want my honest opinion ...
- According to Lisa ...
- As far as I'm concerned ...
- If you ask me ...



## Asking for an opinion

- What's your idea?
- What are your thoughts on all of this?
- How do you feel about that?
- Do you have anything to say about this?
- What do you think?
- Do you agree?
- Wouldn't you say?

#### **Expressing agreement**

- I agree with you 100 percent.
- I couldn't agree with you more.
- That's so true.
- That's for sure.
- (slang) Tell me about it!
- You're absolutely right.
- Absolutely.
- That's exactly how I feel.
- Exactly.
- I'm afraid I agree with James.
- I have to side with Dad on this one.
- No doubt about it.
- (agree with negative statement) Me neither.
- (weak) I suppose so./I guess so.
- You have a point there.
- I was just going to say that.

**Ethiopian Grade 6, English Student Book** 

217

## Unit 9| UNITY IS STRENGTH

## **Expressing disagreement**

- I don't think so.
- (strong) No way.
- I'm afraid I disagree.
- (strong) I totally disagree.
- I beg to differ.
- (strong) I>d say the exact opposite.
- Not necessarily.
- That's not always true.
- That's not always the case.
- No, I'm not so sure about that.

## Interruptions

- Can I add something here?
- Is it okay if I jump in for a second?
- If I might add something ...
- Can I throw my two cents in?
- Sorry to interrupt, but ...
- (after accidentally interrupting someone) Sorry, go ahead. OR Sorry, you were saying...?
- (after being interrupted) You didn>t let me finish.

## Settling an argument

- Let's just move on, shall we?
- Let's drop it.
- I think we're going to have to agree to disagree.
- (sarcastic) Whatever you say./If you say so



#### UNITY IS STRENGTH | Unit 9

## Complete the dialogue individually and practise it with your partner.

convinced definitely get me wrong got a point I disagree not so sure right what you mean

A: Here's my design for the new advertising campaign. What do you think?

**B**: I'm not (1)..... that this is what the client wants.

A: But they asked for bright colours.

**B**: I think (2)..... They said they wanted the design to be fresh and fun.

A: But this design *is* fresh and fun.

**B**: I'm (3) .....

A: Really?

**B**: Don't (4) ....., I like your design but it doesn't fit the brief.

A: I see (5)..... I guess it's a bit too flashy.

**B**: What about changing the red and the stars?

A: Maybe you've (6)..... there. I think you're (7)..... Is that better?

Lesson 15

## **Unit 9| UNITY IS STRENGTH**

A. There are two columns below, the first one includes questions about opinions and the second one is also about expressions of opinion. So, practise making conversations in pairs or in groups of four.

Questions about opinions	Expressions of opinion
(The word "So" often	• I think people should
precedes a question about	• I don't think people should
someone's opinion.)	• People shouldn't
• So, what do you think about?	• I don't think is a good idea.
• What's your opinion about?	• In my opinion, people should(n't)
• What's your feeling about?	• From my point of view is (n't) a
• What's your point of view about?	good idea.
• How do you feel about the issue	• I can see/understand, but I can't
of?	see/understand
• Do you have any opinions about?	• I don't think people should be al- lowed to



**B.** Give your opinion on the following questions using the above expressions.

- 1. What is your opinion on the saying that 'Unity is Strength'?
- 2. How do you feel about the Battle of Adwa?
- 3. How do you feel about the issue of 'Unity' when it comes to wild coffee farming in Ethiopia?
- 4. Do you have any opinions about the farmer and his quarrelling sons?

## **Section VI: Writing**

## Lesson 16

#### This activity is intended to focus of paragraph organization.

#### **Narrative Paragraphs**

A narrative paragraph is a form of storytelling where you have to provide sensory details of your personal experience. However, when writing a narrative paragraph, you will have to follow a set pattern and the guidelines closely.

#### Read the following sample narrative paragraphs

Once upon a time, there was a flock of doves that flew in search of food led by their king. One day, they had flown a long distance and were very tired. The dove king encouraged them to fly a little further. The smallest dove picked up speed and found some rice scattered beneath a banyan tree. So all the doves landed and began to eat.

Suddenly a net fell over them and they were all trapped. They saw a hunter approaching, carrying a huge club. The doves desperately fluttered their wings trying to get out, but to no avail. The king had an idea. He advised all the doves to fly up together, carrying the net with them. He said that there was strength in unity....

Write a narrative paragraph individually and discuss it in groups of four. Then, read it to the whole class.

#### Assessment

#### 1. Reading

Your teacher will give out a short reading text entitled 'Unity is Strength'. Answer the following questions based on the information given in the reading passage. Write your answers in your exercise book.

- 1. Outline the living beings /creatures in the story.
- 2. There is a serious problem or challenge stated in the story. What is it?
- 3. There is a big task needed to be accomplished in the story. What is it?
- 4. Why is unity needed in the story?
- 5. How is unity achieved in the story?
- 6. What is the moral of the story 'Unity is Strength'?

#### 2. Grammar

# Go back to the story you've just read. Read it again and answer the following questions.

- 1. What tense is used in the story? Why?
- 2. Underline all of the adverbs and adjectives.
- Write out their noun and/or adverb and adjective forms as found appropriate.
- Write out their comparative and superlative forms.

# 

# **MOBILE PHONES**

## **Learning outcomes** At the end of this unit, learners will be able to:

- take notes from the listening texts.
- identify main ideas and important details from a listening text.
- distinguish the main ideas of the reading text.
- identify details from the reading text.
- write their own sentences using words and ideas from the listening and the reading texts.
- write a short expository paragraph on mobile phones.
- construct simple and compound sentences.
- identify and use conditional sentences (type III)
- orally express their opinions.
- use expressions for giving and receiving advice.
- talk and ask about mobile phone types, and habits and
- develop their vocabulary and speaking skills specifically related to mobile phones and related issues.

# **Section I: Listening**

## Lesson 1

## **Pre-Listening Activity**

Answer the following questions and be ready to share your answers with the whole class.

- 1. Why do we have these two phrases **mobile phone** and **cell phone** in English?
- 2. In today's world, is a smart phone a necessity for people of all ages, or is it just a luxury item? Why or why not?

Look into the following pictures and then listen to the text read by the teacher.



i. Landline Telephone, Old Telephone



iii. Different types of Telephones: Analog Telephone, Mobile Phone and Smart phone



v. Corded telephone Cordless phone





ii. Old radio telephone telephone



Mobile radio





iv. Analogue phone

Digital phone



vi. Basic phones



### **MOBILE PHONES** |Unit 10



vii. Feature phone



viii. Smart phone

## While-listening Activity

## Listening 1



Listen to the text on historical developments and types of telephones invented by scientists and answer the questions below:

1. What are the two major types of telephones invented by the scientists/ engineers?

2. What is the difference between a basic phone and a smart phone?

3. What features can be found in modern mobile phones?

4. The listening text shows different \_\_\_\_\_\_ that can be found in modern mobile phones.

A. nature	B. features	C. disadvantages

5. What are the three types of mobile phones?

## Lesson 2

## **Post-listening Activity**

## Discuss your answers in groups of three to five.



1. What type of mobile phone does your father/mother, sister or brother have? What about you?

225

2. Many teachers have concerns about students' use of cell phones at school and in the classroom. Think of three reasons for and against this issue and explain your ideas from your own experience.

## Listening 2

## Lesson 3

You have listened to the text on the invention and the various types of telephones developed in the history of communication through telephoning.

Now, you will listen to a text on the harmful effects of mobile phones on students. Answer the questions based on the textual information.

**Pre-listening Activity** 

Answer the following questions in pairs. First, write out your own answers.

1. Have you ever noticed the harmful effects of mobile phones? What are they? List them down!

2. Suggest a solution.

## While-listening Activity



Answer the following questions based on your listening of the text read by the teacher.

1. What are the negative impacts of mobile phones on students?

2. The \_\_\_\_\_\_ being used by mobile phones disturb the natural sleep cycle.

3. Two strains to the eyes indicated in the text are \_\_\_\_\_and \_\_\_\_\_.

4. Which of the following does not relate to health problems from constant use of mobile phones?

A. vision B. bending postures C. headache D. migraines E. radiation

5. Which one of the following does not contribute to the reason why students have poor academic performance?

A. inability to focus and learn C. losing intelligence

B. failure to recall/inability to remember D. working for success

227

## Lesson 4

## Vocabulary



A. The following words under Column 'A' are taken from the listening text you've just listened to. Find their contextual meaning from Column 'B'. Write the answers in your exercise book.

	<u>A</u>	<u>B</u>	
1	strain	A. to give up something important or valuable so	
		that you or other people can do or have something	
		else	
2	abandon	B. prevent (someone) from giving their full	
		attention to something; divert (attention) from	
		something	
3	hectic	C. carry out, accomplish, or fulfil (an action, task,	
		or function)	
4	precious	D. unfriendly or threatening	
5	sacrifice	E. an obstacle or difficulty	
6	distract	F. having great value; very necessary and not to	
		be wasted	
7	perform	G. full of busy activity	
8	forbidding	H. give up practice completely	
9	hurdle	I. injure organ by over exertion	

**B.** Fill in the blanks with the words you matched in A above. An example is given.

strain	abandon	sacrifice	
distract	forbidding	hurdle	
perform/performing	hectic	precious	

1. She sacrificed her career to bring up the children.

2. I \_\_\_\_\_ my consistent use of mobile phones as my exam results fell down. I don't want to sacrifice my school performance to mobile phone use addiction.

## **Unit 10 MOBILE PHONES**

- 3. Reading in poor light can \_\_\_\_\_\_\_your eyes.
- 4. This week has been really \_\_\_\_\_\_. I had to study six subjects besides looking after my father in the absence of my elder brother.
- 5. We are wasting \_\_\_\_\_\_ time sitting around here!
- 6. They tried to \_\_\_\_\_\_ our attention from listening to the teacher's explanation.
- 7. Mobile phones are capable of \_\_\_\_\_\_ many tasks, such as playing games, taking pictures, sending text messages and recording talks.
- 8. A university can seem a \_\_\_\_\_ place to new students.

9. The sport of racing over \_\_\_\_\_\_ is called hurdling, and a person or horse that takes part is called a hurdler.

## Lesson 5

## **Post-listening Activity**



Get into groups of four and discuss the following questions. 1. At what age is it appropriate for children or teenagers to have a phone?

2. What do you think should be the role of parents and elder

brothers and sisters?

# **Section II: Speaking**

## Lesson 6

## **Talking about Mobile Phones**

I. Refer back to your answers to the listening exercise and your notes and answer the following questions:

1. Do you have a mobile phone? If not, focus on your family members.

2. How often do you use your phone? If you don't, how often does your elder brother or sister/your parents use mobile phones?

3. Do people use their phones too much in your place of residence?

## Now, discuss your answers in pairs or threes.



#### **II. Individual Work:**

- Outline reasons why kids should have a cell phone.
- Outline reasons why children should not have a mobile phone.
- Where should you not use mobile phones?
- Outline situations wherein you do not use your phone.

#### **III. Small-group work**

Work in a group of three to five to compare your answers. Ask your teacher to give you an example/examples if necessary. When you finish, present your discussion points to the whole class.

## Lesson 7

**Student mobile phone survey** 

Write five GOOD questions about mobile phones in the table, in pairs. Each student must write the questions on his/her own exercise book. When you have finished, interview other students.

Questions	Student 1	Student 2	Student 3
1.			
2.			
3.			
4.			
5.			

Now, make mini-presentations to other groups on your findings.

## Lesson 8

## Talking about the drawback of using mobile phones Read the following text and answer the questions that follow.

We are often very fast to take new developments in technology positively or for granted. We take them and practise using them without realizing that they may have their own drawbacks. Remember what you have listened to on the harmful effects of mobile phones on students' life.

Students who are addicted to mobile phone use may be susceptible to some health hazards and lack of concentration. Addiction in mobile phone means constantly using mobile phones as if unable to abandon it or limit it. Cell phone addiction is a behavioural addiction thought to be similar to that of gambling or game addiction.

## Think about the following questions and give appropriate answers. Work in groups of four or five.

1. There is often a debate on whether a smart phone is a need or just a want in today's society. What is your opinion on this?

- 2. Do you constantly use mobile phones?
- 3. Does your brother or sister, mother or father constantly use mobile phones?
- 4. If yes, what do you advise them?

#### Now, present the result of your discussion points to the whole class.

## **Section III: Reading**

## Lesson 9

#### **Pre-reading Activity**



#### Answer the following questions in pairs.

When did you happen to see mobile phones first? Do you know anything about the history of phones, and the

history, in particular, of mobile phones?





#### **Mobile Phones**

A mobile phone - often referred to as "cell phone" - is an electronic device that is wireless and handheld. It is used for communications in many ways. We can make calls to listen to the voice of near and dear ones who are far away from us. These are **portable** versions of telephone devices which Alexander Graham Bell **discovered**. The first mobile phones were not portable, and they were called telephones. Alexander Graham Bell discovered the first telephone. Those telephones were only used for making and receiving calls. But the telephones were wired and could not be carried anywhere.

They were only used for making and receiving calls. Eric Tigerstedt created the first pocket-sized mobile phone in 1917. However, the first mobile phone was not actually produced until 1973. The first handheld mobile phone was **invented** by Martin Cooper and was referred to as Original Gangster (OG) mobile phone. After new **inventions** and modifications in technology, people came up with wireless phones that can be carried anywhere and are pocket-friendly. Martin Cooper of the Motorola Company invented the first mobile phone in 1973. But with **evolutions** in technology, these mobile phones became thinner, smaller, light-weighted, and wireless, making them **handy** and portable. They can be easily carried anywhere.

Everybody today owns at least a basic mobile phone. What makes it easy to use is its user-friendly nature, small size, and its numerous attractive features. Mobiles proved useful for every purpose. Nothing as comfortable as a mobile phone for communicating over a distance. You cannot be present at the same time at more than one place, but if required, you can just make use of your mobile phone and get your work done.

## **Unit 10 | MOBILE PHONES**

Mobile phones have definitely become the most **vital** part of our lives. It is **hard** to imagine life without mobiles. Indeed, mobile phones keep you connected round the clock. They are now inexpensive, easy to use, comfortable, and equipped with almost every latest feature you desire.

## While-reading Activity

## Answer the following questions based on the reading passage.



1. Read the passage quickly and briefly tell a partner what it is about.

- 2. Who is credited with inventing the first phone?
- 3. What is a mobile phone?
- 4. Who invented the first mobile phone?
- 5. What are the different benefits of mobile phones?

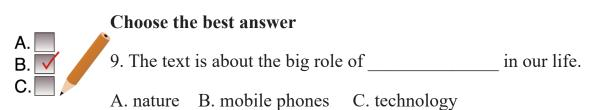
6. The author explains why people need mobile phones nowadays. Find this extract and read it aloud. The paragraph to read is number \_\_\_\_\_.

7. Why are mobile phones a vital part of our life?

8. Write True or False. Support your answer by quoting evidence from the text.

A. Alexander Graham Bell's telephone device was as portable as Eric Tigerstedt's.

B. The first mobile phone was designed by Alexander Graham Bell.



10. The author explains why.....

A. people want to store their precious moments.

- B. people need mobile phones.
- C. people want to communicate over a distance.
- 11. The article shows different \_\_\_\_\_ that can be found in modern mobile phones.

A. nature B. features C. disadvantages



- 12. What does 'keep you connected round the clock' mean/refer to?
  - A. 24 hours communication with others/anyone
  - B. unlimited moment of communication
  - C. limited moment of communication
  - D. makes you punctual
  - E. A and B

## Lesson 10

## Vocabulary

The following words under Column 'A' are taken from the reading passage. Find their contextual meaning from Column 'B'. Write the answers in your exercise book.

	<u>A</u>	<u>B</u>
1	portable	A. find unexpectedly or in the course of a search; be
		the first to find or observe, e.g scientific phenomenon
2	handy	B. absolutely necessary; essential
3	updated	C. gradual development
4	discover	D. creative ability; the action of inventing
5	invent	E. able to be carried or moved
6	invention	F. difficult
7	evolution	G. make more modern; give the latest information to
8	vital	H. convenient to handle or use; useful
9	hard	I. create or design

## **Reading 2**

#### Read the text below and answer the questions that follow.

In the old days, mobile phones were only used for receiving and making calls. But nowadays mobile phones are so advanced with updates in technologies that they are used for a lot more: texting, sending e-mails, online shopping, gaming, cameras, web browsing, and even studying from it. A mobile phone is a handy **device** used for listening to people who are far from us. The mobile phone has now become the most important electronic device of the 21st century. They are very helpful to human beings nowadays.

## **Unit 10 | MOBILE PHONES**

Today's mobile phones help people work smartly and are available with new features, shapes, and sizes, so they are termed *smart phones*. These mobile phones come with different features and technical specifications such as a high-quality camera, additional controls, surf the internet, controlling other **gadgets**, etc.

It is an indisputable fact that the world has gone so far with the advancement of new technologies such as mobile phones, the internet and so on, due to which people are able to tour the cosmos virtually, sitting at one place using their smart devices or other technological gadgets. Through mobile phones, internet access is ten times hurried and short; it can still provide common internet features like alerts, weather data, e-mails, search engines, instant messages and game and music downloading.

Due to the easy access of smart phones, communication has become very effective and instant. People are able to convey their message all around the globe to their loved ones without spending **hefty** sums of money. That is to say mobile phones allow us to stay connected wherever we are and whenever we need to. Adults are always fond of such gadgets and they always welcome and adopt such new technology readily. Further, young people have been able to broaden their minds and improve their skill by doing research on the Internet. For instance, they use smart phones to **look up** any new word they **come across**. As we know, most universities have online teaching provision, so smart phones assist the students to complete their assignments on time.

The mobile phone has been a lifesaver for a lot of people in case of an emergency. Likewise, use of smart phones can be of vital importance in preventing crimes in the society by providing information to the security forces in time.

Nonetheless, for the young, the use of mobile phones can be like an addiction, and they can **misuse** it. Young people are also prone to getting involved in **undesirable** activities on the Internet. This might have an adverse effect on their academic performance. Therefore, young people should always be mentored and made aware of its bad outcomes.

Also, a major contributor to its popularity is the availability of prepaid or pay-asyou-go services from a phone shop or an online store. This allows subscribers to load text or airtime credits to their handsets by the use of their credit cards, debit cards, or by buying a prepaid card from the network they subscribe to.



235

## Lesson 11

## While-reading Activity

Answer the following questions based on the reading text above.



- 1. What feature can be found in modern mobile phones?
- 2. Why are new phones called intelligent phones?
- 3. How are smart phones helpful in communication?
- 4. What are the benefits of mobile phones for the young generation?
- 5. How can mobile phones be considered 'lifesavers'?
- 6. Mention any two negatives of mobile phones.
- 7. How is a prepaid card useful to mobile phone users?

Choose the best answer based on your reading of the passage.
Choose the best answer based on your reading of the passage.
8. In Paragraph 1, a synonym of 'innovation' is \_\_\_\_\_.

A. production B. sincerity C. invention D. prevention

9. Mobile internet can provide access to:

- A. telegram B. e-mails C. schools D. university
- 10. Grown-ups should \_\_\_\_\_\_ the use of new technology by the young people.
- A. reject B. criticize C. monitor D. accept
- 11. The meaning of the word 'adverse' in Paragraph 4 is \_\_\_\_\_\_.
- A. positive B. negative C. admirable D. unguided

12. According to the passage, one can opt for a \_\_\_\_\_ plan if prepaid plan doesn't suit him/her.

A. yearly B. weekly C. monthly D. daily

## Lesson 12

#### Vocabulary

The following words under Column 'A' are taken from the reading passage, written in bold. Find their contextual meaning from Column 'B'. Write the answers in your exercise book.

Column A	Column B
1. look up	A. not wanted or desirable because harmful
2. hefty	B. occur; happen; take place
3. gadget	C. use wrongly; treat badly or unfairly
4. device	D. search for and find a piece of information in a
	reference book
5. misuse	E. a small mechanical device or tool
6. come across	F. large in amount, size, force, etc.
7. undesirable	G. a thing made or adapted for a particular purpose

### **Post-reading Activity**

Answer the following questions individually. Then, work in groups to discuss the your answers.

1. The passage makes it clear that mobile phone can be abused. Yes or No?

2. At what age do you think children should be allowed to own a mobile phone?

3. What are the advantages and disadvantages of using cell phones? Why do you think there are some people who are addicted to using cell phones?

4. Some parents take away their teenager's phone as a punishment for poor behaviour. Is that a good idea? What's your opinion?

# Use the expressions in the box below to express your opinion in pairs whether parents should take away their teenager's phone as a punishment.

In my opinion, parents should ...

In my opinion, parents should not ...

I think phones are important in our lives ...

I think that bad behaviour must be punished ...



## **Section IV: Grammar**

## Lesson 13

## **Conditional Sentence Type III**

Remember that you studied Conditional Sentence Type II in Unit 9 Lesson 11. Read the following note on Conditional Type III and answer the questions that follow.

#### **Examples:**

If I had made enough money, I would have bought a new mobile phone.

(But I did not have enough money, so I didn't buy a new mobile phone.)

If my mother had made a call, I would have answered the phone.

(But my mother didn't make a call, so I didn't answer the phone.)

It is possible to start conditional sentences with the main clause, of course:

I would have bought a new mobile phone if I had made enough money.

The perfect conditional of any verb is composed of two elements: would + the perfect infinitive of the main verb (= have + the past participle of the verb).

Type III: Impossible Condition	If-Clause	Main-Clause
(to refer to the past and situations	Past Perfect	would have +
that did not happen; it is impossible	Tense	infinitive without 'to'
because it relates to past events)		

A conditional sentence is a sentence containing the word if. Conditional clauses consist of two sentences. One is a clause that starts with 'if', which is called as 'if-clause'. The other is called the 'Main Clause'. Conditional sentences are sentences that express one thing contingent on something else, e.g. "If it rains, the picnic will be cancelled." They are so called because the impact of the main clause of the sentence is conditional on the dependent clause.

## **Unit 10 | MOBILE PHONES**

### Using Type III:

When is the third conditional sentence used? Conditionals describe the result of a certain condition. The 'if-clause' tells you the condition (*If I had made enough money*) and the 'main clause' tells you the result (*I would have bought a new phone.*) The order of the clauses does not change the meaning.

## Type III is often used to express criticism or regret.

## **Examples:**

If she had saved enough money, she would have bought a new mobile phone.

(But she didn't save enough money.)

If she had found his phone number, she might have called him for the meeting.

(But she didn't find it.)

**Note:** The sentence can begin with the 'if-clause' or the 'main clause'. If the sentence begins with an 'if-clause', put a comma between the 'if clause' and the 'main clause'.



# **Activity:** Complete the Conditional Sentences (Type III) by putting the verbs into the correct form.

1. If you had studied for the test, you \_\_\_\_\_ (pass) it.

2. If you \_\_\_\_\_(ask) me, I would have helped you.

3. If we \_\_\_\_\_ (go) to the cinema, we would have seen my friend Mihret.

- 4. If you \_\_\_\_\_(speak) English, she would have understood.
- 5. If they had listened to me, we \_\_\_\_\_(be) home earlier.

6. I \_\_\_\_\_(write) you a postcard if I \_\_\_\_\_(have) your address.

- 7. If I \_\_\_\_\_ (not/break) my leg, I \_\_\_\_\_ ( take part) in the contest.
- 8. If it \_\_\_\_\_( not/start) to rain, we \_\_\_\_\_(walk) to the museum.
- 9. We \_\_\_\_\_(swim) in the sea if there \_\_\_\_\_(not/be) so many sharks there.
- 10. If she \_\_\_\_\_(take) the bus, she \_\_\_\_\_(not/arrive) on time.

## **Section V: Writing**

## Lesson 14

# Read the following paragraph about mobile phones and answer the questions in complete sentences.


Nowadays, many people use cell phones/mobile phones in their life. However, some people like to use a cell phone because it is an interesting thing. Others don't like it because it is harmful and has many dangers. Therefore, some people don't use it ever. There are many reasons why some people use cell phones. Firstly, people use cell phones to communicate with other people all over the world. For example, mothers can communicate with their children when they go to another country to study. Also, when you are traveling without your family, you can communicate with them by cell phone. Another example is people can communicate with their friends and ask them about their news. Therefore, a cell phone can be a useful thing to communicate with people. Another reason for using a cell phone is to use it for games. Today, almost all the cell phones are being improved. However, some cell phones are still old. Almost all the phones have games. So, both children and older people can use it to play. Some games allow you to play with friends on other cell phones, like the games on Facebook. Also, you can enjoy listening to music in cell phones. For example, when you are doing exercise in the gym, you can listen to music. In conclusion, people have the choice to use cell phones or not. People like to use it because it has many advantages like communicating with other people. Also, they can enjoy listening to music. In my opinion, a cell phone is helpful at all times and everyone should have it.

- 1. How many people use mobile phones nowadays?
- 2. Why do some people like to use mobile phones?
- 3. Why do other people not like using mobile phones?
- 4. How many reasons have been mentioned why people use mobile phones?

## Lesson 15

## **Paragraph writing**

Now use the complete sentences you have written in the previous activity to develop a short paragraph. Join the sentences together with appropriate conjunctions. Then, compare your answers with your partner's. Finally, present it to the whole class.



## Lesson 16

#### **Giving advice**

'Do's and 'Don'ts: Refer back to your notes or answers from the listening exercise, the reading passage, and the writing exercise and answer the following questions. You can also use your insights.

There are things we are not allowed to do. We are also told to do certain things. These things are called 'do's and 'don'ts. Be ready for classroom presentation and discussion about mobile phone use of school children. Then, write down five do's and five don'ts that you always remember based on the information you get from the Unit. Fill in the table with appropriate sentences. The sentences must be short. Follow the example given.

Dos	Don'ts
1. Always be careful of	1. Don't take your mobile phone to
your mobile use.	school with you.
2.	2.
3.	3.
4.	4.
5.	5.
6.	6.



#### Assessment

#### 1. Speaking

Your teacher will ask you to describe a mobile phone and its benefit. You will also be asked to describe what mobile phone addiction is all about. State the causes and dangers of mobile phone addiction to students like you.

#### 2. Reading

Your teacher will give out a short text on mobile phones and ask you some questions on it. Write your answers in your exercise book.

#### a. Complete the following statements appropriately:

- i. A mobile phone is like a world in our pockets as .....
- ii. Parents do not have to remain in tension if their sons and daughters are late

because.....

iii. Some of the negative effects of a mobile phone are:

iv. Excessive use of mobile phones can be hazardous to one's health

as.....

v. A mobile phone is a threat to one's privacy as

.....

#### b. Find words from the passage which mean the same as:

1. having many uses (Paragraph 1):

2. that cannot be seen (Paragraph 4):

# Appendix

## **Vocabulary list**

#### **Unit One: Traditional Games**

bench	enjoy	hit	safe	tie
broke	eucalyptus	indicate	score	tool
captured	famous	match	seeker	traditional
Decorate	get control	prominent	team	win/won
Difference	hidden			

#### Unit Two: Seasons and Human Activities

Autumn	drop	mow	season	trim
altitude	elevation	occasional	SOW	vary
chilly	favorite	planting	spring	warm
Cold	gusty	plateau	summer	weather
Cool	harvest	pleasant	sun/sunny	weed
clear	height	plough	temperate	windy
cloudy	hot	rain/rainy	Thresh	winnow
cultivate	humid	reap	Thunder	winter
dry	lightening	recurrent	Till	

#### **Unit Three: Traffic Police Officers**

advice	disobey	monitor	reflector
alert	emergency	negligent	ride
break	encounter	obey	sleeve
call out	fines	observant	strict
colleague	get up	park	suspect
cone	go out	passenger	temporary
controlling	instruction	patrol	traffic
crowd	intoxicated	pedestrian	uniform
detain	keep an eye	police officer	vehicle
direction	manual	put on	vest
warn	wear		

#### **Unit Four: Animals**

abortion	cross breeding	feed	inbreeding	manure
access	diverse	hay	indiscriminate	mobile
cash	dung	hides	integral	raw
cereal	expensive	honeybee	involvement	scarce
composition	farm animal	huge	lack	weeding
constraint	fate	implement		



beak	cock	feather	Impress	rear
boom	cockerel	feed	incubate	return
breed	comb	fetch	Lay	rooster
brood	docile	gain	Molting	terrific
captivity	domesticate	hardy	plumage	
chick	egg	hatch	Poultry	
chicken	farmyard	hen	Raise	

#### **Unit Five: Poultry**

#### **Unit Six: Air Pollution**

allergic	counterpart	exposure	Inhaling	reduction
burden	effect	fuel	pollution	seeking
combustion	exceed	impact	pollutant	undeniable
biomass	pneumonia	tuberculosis		

#### Unit Seven: Hard Work

absurd	conscientious	ensure	humble	pays off
accomplish	dedicated	entrepreneur	idle	persistence
achievement	defeated	exclusive	inactive	popular
ambition	deny	fail	indifferent	precious
annual	desired	footwear	industrious	procrastinate
benefit	diligent	fortune	launch	productive
burgeoning	disciplined	fruit	lucrative	quit
businessperson	distraction	generate	master	rewarding
Busy	distressed	goal	negligent	smart work
chronic	dual	hard work	optimal	success
committed	effort	height	passion	talented
		honest	patience	tireless

## Unit Eight: First Aid

accident	calm	demand	injury	risk
apply	care	emergency	numerous	shock
assistance	community	encounter	prevention	treatment
attitudes	conscious	first-aid	protect	victim
avoid	consequence	focused	public	vital
bite bleeding	danger deficient	illnesses	respiration	warning

## Appendix

## Unit Nine: Unity Is Strength

afford	crucial	independence	proper	strength
aloof	desire	indispensable	prosperity	strike
benefit	establish	liberation	resolve	survival
collapse	flavours	overcome	restore	undivided
combine	freedom	pretty	ruin	unity
coordination	inadequate	promote	sacrifice	value
access	afield	hardworking	struggle	

#### **Unit Ten: Mobile Phones**

abandon	desirable/undesirable	gadget	invent	strain
addiction	device	handy	look up	telephone
adverse	discover	hard	misuse/use	update
advice	distract	harmful	perform	vital
benefit	drawback	hectic	portable	
cell/mobile phone	feature	hefty	precious	
come across	forbid	hurdle	prevention	
		innovation	sacrifice	









Ministry of Education Federal Democratic Republic of Ethiopia